

OIL ANALYSIS REPORT

Sample Rating Trend





DIAGNOSIS

Recommendation

Resample at the next service interval to monitor. Please specify the component make and model with your next sample.

Wear

All component wear rates are normal.

Contamination

There is no indication of any contamination in the oil.

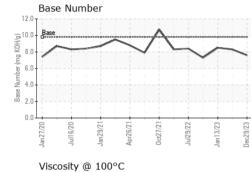
Fluid Condition

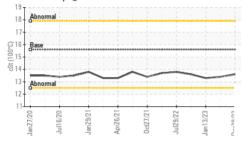
The BN result indicates that there is suitable alkalinity remaining in the oil. The condition of the oil is suitable for further service.

SAMPLE INFOR	MATION	method	limit/base	current	history1	history2			
Sample Number		Client Info		PCA0082868	PCA0069548	PCA0069534			
Sample Date		Client Info		29 Dec 2023	17 Apr 2023	13 Jan 2023			
Machine Age	hrs	Client Info		0	10304	9835			
Dil Age	hrs	Client Info		0	3942	440			
Dil Changed		Client Info		Not Changd	Not Changd	Not Changd			
Sample Status				NORMAL	ABNORMAL	NORMAL			
CONTAMINAT	ION	method	limit/base	current	history1	history2			
Fuel		WC Method	>5	<1.0	<1.0	<1.0			
Vater		WC Method	>0.2	NEG	NEG	NEG			
Glycol		WC Method		NEG	NEG	NEG			
WEAR METAL	.S	method	limit/base	current	history1	history2			
ron	ppm	ASTM D5185m	>100	13	14	10			
Chromium	ppm	ASTM D5185m	>20	<1	1	0			
Nickel	ppm	ASTM D5185m	>4	<1	<1	0			
Titanium	ppm	ASTM D5185m		<1	<1	0			
Silver	ppm	ASTM D5185m	>3	0	<1	0			
Aluminum	ppm	ASTM D5185m	>20	2	2	<1			
ead	ppm	ASTM D5185m	>40	3	7	<1			
Copper	ppm	ASTM D5185m		2	2	0			
īn	ppm	ASTM D5185m	>15	<1	<1	0			
Vanadium	ppm	ASTM D5185m		0	0	0			
Cadmium	ppm	ASTM D5185m		0	0	0			
ADDITIVES		method	limit/base	current	history1	history2			
Boron	ppm	ASTM D5185m		2	3	<1			
Barium	ppm	ASTM D5185m		0	0	0			
Molybdenum	ppm	ASTM D5185m		64	65	64			
Manganese	ppm	ASTM D5185m		<1	<1	<1			
Magnesium	ppm	ASTM D5185m		991	1026	969			
Calcium	ppm	ASTM D5185m		1124	1209	1106			
Phosphorus	ppm	ASTM D5185m		1077	1076	988			
Zinc Sulfur	ppm ppm	ASTM D5185m ASTM D5185m		1312 3264	1314 3395	1294 3357			
CONTAMINAN		method	limit/base	current	history1	history2			
Silicon					▲ 43				
Sodium	ppm ppm	ASTM D5185m ASTM D5185m	>20	14 <1	43 3	6 0			
Potassium	ppm	ASTM D5185m	>20	3	6	1			
INFRA-RED		method	limit/base	current	history1	history2			
Soot %	%	*ASTM D7844	>3	0.3	0.3	0.3			
Nitration	Abs/cm	*ASTM D7624	>20	9.4	9.5	9.0			
Sulfation	Abs/.1mm	*ASTM D7415	>30	21.1	21.1	20.6			
FLUID DEGRA	DA <u>TION</u>	method	limit/base	current	history1	history2			
Oxidation	Abs/.1mm	*ASTM D7414	>25	18.7	18.9	17.6			
Base Number (BN)	mg KOH/g			7.6	8.3	8.5			

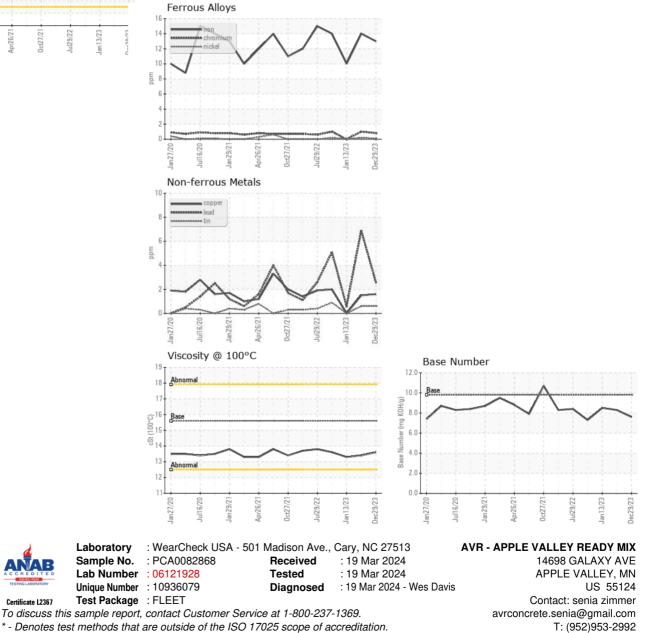


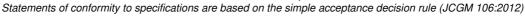
OIL ANALYSIS REPORT





VISUAL		method	limit/base	current	history1	history2
White Metal	scalar	*Visual	NONE	NONE	NONE	NONE
Yellow Metal	scalar	*Visual	NONE	NONE	NONE	NONE
Precipitate	scalar	*Visual	NONE	NONE	NONE	NONE
Silt	scalar	*Visual	NONE	NONE	NONE	NONE
Debris	scalar	*Visual	NONE	NONE	NONE	NONE
Sand/Dirt	scalar	*Visual	NONE	NONE	NONE	NONE
Appearance	scalar	*Visual	NORML	NORML	NORML	NORML
Odor	scalar	*Visual	NORML	NORML	NORML	NORML
Emulsified Water	scalar	*Visual	>0.2	NEG	NEG	NEG
Free Water	scalar	*Visual		NEG	NEG	NEG
FLUID PROPE	RTIES	method	limit/base	current	history1	history2
Visc @ 100°C	cSt	ASTM D445	15.6	13.6	13.4	13.3
GRAPHS						





F: (952)953-2994