

Base Number (BN) mg KOH/g ASTM D2896

(P798438) Preferred Service-Tractor [Preferred Service-Tractor] 192A02015 Component

Diesel Engine Eluid

PETRO CANADA DURON SHP 10W30 (36 QTS)

DIAGNOSIS

Recommendation

Resample at the next service interval to monitor.

Wear

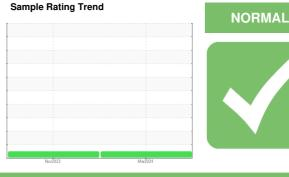
All component wear rates are normal.

Contamination

There is no indication of any contamination in the oil.

Fluid Condition

The BN result indicates that there is suitable alkalinity remaining in the oil. The condition of the oil is suitable for further service.



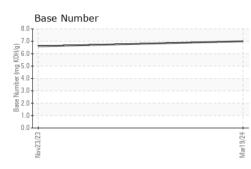
SAMPLE INFORM	MATION	method	limit/base	current	history1	history2
Sample Number		Client Info		PCA0120236	PCA0112170	
Sample Date		Client Info		19 Mar 2024	23 Nov 2023	
Machine Age	mls	Client Info		342716	328494	
Oil Age	mls	Client Info		14222	18111	
Oil Changed		Client Info		Changed	Changed	
Sample Status				NORMAL	NORMAL	
CONTAMINAT	ON	method	limit/base	current	history1	history2
Fuel		WC Method	>6.0	<1.0	<1.0	
Water		WC Method	>0.2	NEG	NEG	
Glycol		WC Method		NEG	NEG	
WEAR METAL	S	method	limit/base	current	history1	history2
Iron	ppm	ASTM D5185m	>100	19	17	
Chromium	ppm	ASTM D5185m	>20	<1	0	
Nickel	ppm	ASTM D5185m	>2	<1	0	
Titanium	ppm	ASTM D5185m		<1	<1	
Silver	ppm	ASTM D5185m	>2	0	0	
Aluminum	ppm	ASTM D5185m	>25	3	2	
Lead	ppm	ASTM D5185m	>40	2	1	
Copper	ppm	ASTM D5185m	>330	4	6	
Tin	ppm	ASTM D5185m	>15	<1	<1	
Vanadium	ppm	ASTM D5185m		0	0	
Cadmium	ppm	ASTM D5185m		0	0	
ADDITIVES		method	limit/base	current	history1	history2
Boron	ppm	ASTM D5185m	2	0	<1	
Barium	ppm	ASTM D5185m	0	0	0	
Molybdenum	ppm	ASTM D5185m	50	62	56	
Manganese	ppm	ASTM D5185m	0	<1	<1	
Magnesium	ppm	ASTM D5185m	950	965	975	
Calcium	ppm	ASTM D5185m	1050	1102	1134	
Phosphorus	ppm	ASTM D5185m	995	1103	1058	
Zinc	ppm	ASTM D5185m	1180	1275	1257	
Sulfur	ppm	ASTM D5185m	2600	2966	2720	
CONTAMINAN	TS	method	limit/base	current	history1	history2
Silicon	ppm	ASTM D5185m	>25	4	3	
Sodium	ppm	ASTM D5185m		4	7	
Potassium	ppm	ASTM D5185m	>20	2	0	
INFRA-RED		method	limit/base	current	history1	history2
Soot %	%	*ASTM D7844	>3	0.4	0.5	
Nitration	Abs/cm	*ASTM D7624	>20	8.8	9.0	
Sulfation	Abs/.1mm	*ASTM D7415	>30	20.5	21.5	
FLUID DEGRAD	ATION	method	limit/base	current	history1	history2

7.0

6.6



OIL ANALYSIS REPORT



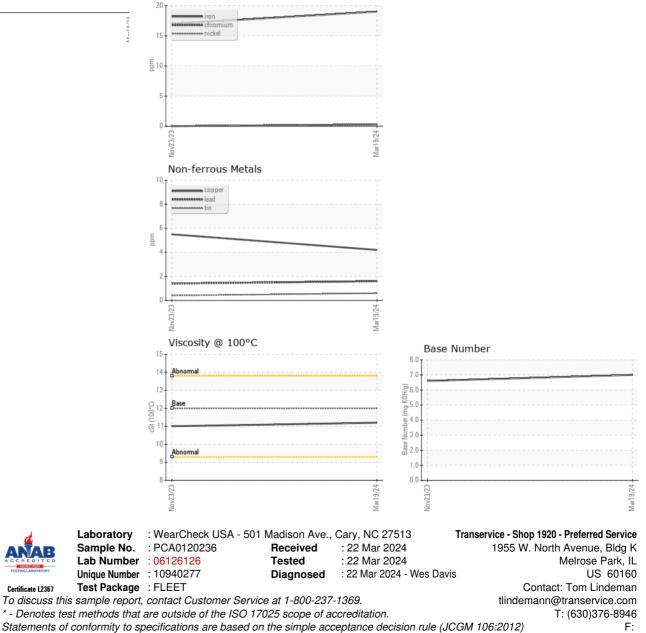
Viscosity @ 100°C 15

ñ.



VISUAL		method				history2
White Metal	scalar	*Visual	NONE	NONE	NONE	
Yellow Metal	scalar	*Visual	NONE	NONE	NONE	
Precipitate	scalar	*Visual	NONE	NONE	NONE	
Silt	scalar	*Visual	NONE	NONE	NONE	
Debris	scalar	*Visual	NONE	NONE	NONE	
Sand/Dirt	scalar	*Visual	NONE	NONE	NONE	
Appearance	scalar	*Visual	NORML	NORML	NORML	
Odor	scalar	*Visual	NORML	NORML	NORML	
Emulsified Water	scalar	*Visual	>0.2	NEG	NEG	
Free Water	scalar	*Visual		NEG	NEG	
FLUID PROPE	DTIEC	mathad	limit/base	ourropt	biotorut	biotory ()
	RHES	method	iimii/base	current	history1	history2
Visc @ 100°C	cSt	ASTM D445	12.00	11.2	11.0	
GRAPHS						

Ferrous Alloys



Report Id: TSV1920 [WUSCAR] 06126126 (Generated: 03/22/2024 18:42:11) Rev: 1

Certificate L2367