

OIL ANALYSIS REPORT

Sample Rating Trend



WL156 Component

Front Right Final Drive

PETRO CANADA PRODURO TO-4 SAE 50

DIAGNOSIS

Recommendation

Resample at the next service interval to monitor. Please specify the component make and model with your next sample.

All component wear rates are normal.

Contamination

There is no indication of any contamination in the

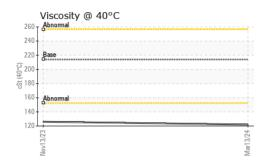
Fluid Condition

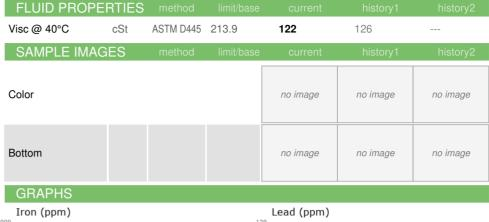
The condition of the oil is acceptable for the time in service.

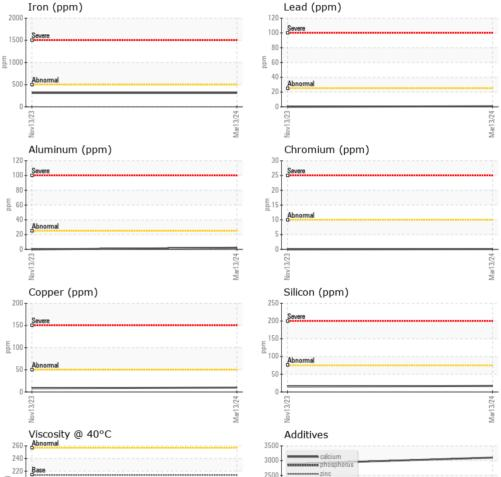
(CAL)						
(GAL)			Nov2023	Mar2024		
SAMPLE INFOR	RMATION	method	limit/base	current	history1	history2
Sample Number		Client Info		PCA0109019	PCA0084353	
Sample Date		Client Info		13 Mar 2024	13 Nov 2023	
Machine Age	hrs	Client Info		31295	31285	
Oil Age	hrs	Client Info		2000	31285	
Oil Changed		Client Info		Changed	N/A	
Sample Status				NORMAL	NORMAL	
CONTAMINA	TION	method	limit/base	current	history1	history2
Water		WC Method	>0.2	NEG	NEG	
WEAR META	LS	method	limit/base	current	history1	history2
Iron	ppm	ASTM D5185m	>500	313	313	
Chromium	ppm	ASTM D5185m	>10	<1	0	
Nickel	ppm	ASTM D5185m	>10	<1	0	
Titanium	ppm	ASTM D5185m		<1	0	
Silver	ppm	ASTM D5185m		0	0	
Aluminum	ppm	ASTM D5185m	>25	2	0	
Lead	ppm	ASTM D5185m	>25	<1	0	
Copper	ppm	ASTM D5185m	>50	10	8	
Tin	ppm	ASTM D5185m	>10	<1	0	
Vanadium	ppm	ASTM D5185m		0	0	
Cadmium	ppm	ASTM D5185m		0	0	
ADDITIVES		method	limit/base	current	history1	history2
Boron	ppm	ASTM D5185m	2	11	11	
Barium	ppm	ASTM D5185m	0	0	0	
Molybdenum	ppm	ASTM D5185m	0	2	<1	
Manganese	ppm	ASTM D5185m	0	3	2	
Magnesium	ppm	ASTM D5185m	9	33	31	
Calcium	ppm	ASTM D5185m	3114	3103	2888	
Phosphorus	ppm	ASTM D5185m	1099	996	953	
Zinc	ppm	ASTM D5185m	1245	1206	1168	
Sulfur	ppm	ASTM D5185m	7086	7380	5990	
CONTAMINA	NTS	method	limit/base	current	history1	history2
Silicon	ppm	ASTM D5185m	>75	17	15	
Sodium	ppm	ASTM D5185m		3	2	
Potassium	ppm	ASTM D5185m	>20	1	0	
VISUAL		method	limit/base	current	history1	history2
White Metal	scalar	*Visual	NONE	MODER	NONE	
Yellow Metal	scalar	*Visual	NONE	NONE	NONE	
Precipitate	scalar	*Visual	NONE	NONE	NONE	
Silt	scalar	*Visual	NONE	NONE	NONE	
Debris	scalar	*Visual	NONE	NONE	NONE	
Sand/Dirt	scalar	*Visual	NONE	NONE	NONE	
Appearance	scalar	*Visual	NORML	NORML	NORML	
Odor	scalar	*Visual	NORML	NORML	NORML	
Emulsified Water	scalar	*Visual	>0.2	NEG	NEG	
Free Water	scalar	*Visual		NEG	NEG	
7:27:11) Dov: 1		2			-	Submitted By:



OIL ANALYSIS REPORT







1000

500



Certificate L2367

Laboratory Sample No.

Lab Number : 06128189 Unique Number : 10942340 Test Package : MOB 1

> 140 120

: WearCheck USA - 501 Madison Ave., Cary, NC 27513 : PCA0109019 Received **Tested**

: 25 Mar 2024 : 26 Mar 2024 : 26 Mar 2024 - Wes Davis Diagnosed

Kemp Quarries - Pryor Stone - Pryor 1050 E 520 Rd Pryor, OK US 74361 Contact:

pryor@pryorstone.com

To discuss this sample report, contact Customer Service at 1-800-237-1369.

* - Denotes test methods that are outside of the ISO 17025 scope of accreditation.

Statements of conformity to specifications are based on the simple acceptance decision rule (JCGM 106:2012)

T:

F: