

## **OIL ANALYSIS REPORT**

Sample Rating Trend

NORMAL



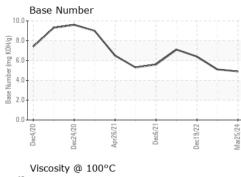


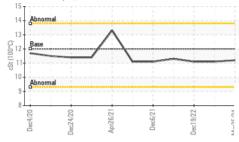
PETRO CANADA DURON SHP 10W30 (--- QTS)

		-	Dec2020	Dec2020 Apr2021	Dec2021 Dec2022	Mar2024	
DIAGNOSIS	SAMPLE INFOR	MATION	method	limit/base	current	history1	history2
Recommendation	Sample Number		Client Info		PCA0119999	PCA0095644	PCA0087385
Resample at the next service interval to monitor.	Sample Date		Client Info		25 Mar 2024	26 Apr 2023	19 Dec 2022
Wear	Machine Age	mls	Client Info		251283	201218	152627
All component wear rates are normal.	Oil Age	mls	Client Info		251283	152627	152627
Contamination	Oil Changed		Client Info		Changed	Changed	Changed
There is no indication of any contamination in the oil.	Sample Status				NORMAL	NORMAL	NORMAL
Fluid Condition	CONTAMINAT	ION	method	limit/base	current	history1	history2
The BN result indicates that there is suitable alkalinity remaining in the oil. The condition of the oil is suitable for further service.	Fuel		WC Method	>3.0	<1.0	<1.0	<1.0
	Water		WC Method	>0.2	NEG	NEG	NEG
	Glycol		WC Method		NEG	NEG	NEG
	WEAR METAL	.S	method	limit/base	current	history1	history2
	Iron	ppm	ASTM D5185m		14	12	11
	Chromium	ppm	ASTM D5185m	>20	1	<1	<1
	Nickel	ppm	ASTM D5185m	>5	1	<1	0
	Titanium	ppm	ASTM D5185m	>2	0	0	0
	Silver	ppm	ASTM D5185m	>2	0	0	0
	Aluminum	ppm	ASTM D5185m	>20	4	3	3
	Lead	ppm	ASTM D5185m	>40	<1	0	0
	Copper	ppm	ASTM D5185m	>330	3	6	3
	Tin	ppm	ASTM D5185m	>15	2	0	<1
	Vanadium	ppm	ASTM D5185m		<1	0	0
	Cadmium	ppm	ASTM D5185m		0	0	0
	ADDITIVES		method	limit/base	current	history1	history2
	Boron	ppm	ASTM D5185m	2	<1	2	4
	Barium	ppm	ASTM D5185m	0	0	0	0
	Molybdenum	ppm	ASTM D5185m	50	57	66	64
	Manganese	ppm	ASTM D5185m	0	<1	<1	<1
	Magnesium	ppm	ASTM D5185m	950	884	930	795
	Calcium	ppm	ASTM D5185m	1050	1101	1072	1225
	Phosphorus	ppm	ASTM D5185m	995	819	939	854
	Zinc	ppm	ASTM D5185m	1180	1196	1232	1106
	Sulfur	ppm	ASTM D5185m	2600	3298	3550	3501
	CONTAMINAN	ITS	method	limit/base	current	history1	history2
	Silicon	ppm	ASTM D5185m	>25	5	4	4
	Sodium	ppm	ASTM D5185m		2	1	0
	Potassium	ppm	ASTM D5185m	>20	2	3	6
	INFRA-RED		method	limit/base	current	history1	history2
	Soot %	%	*ASTM D7844	>4	0.6	0.5	0.6
	Nitration	Abs/cm	*ASTM D7624	>20	10.7	9.4	10.8
	Sulfation	Abs/.1mm	*ASTM D7415	>30	21.2	17.9	21.4
	FLUID DEGRA		method	limit/base	current	history1	history2
	Oxidation	Abs/.1mm	*ASTM D7414	>25	16.7	14.4	16.1
	Base Number (BN)				4.9	5.1	6.4
	Baco Hamber (BN)	ing nong				0.1	0.1

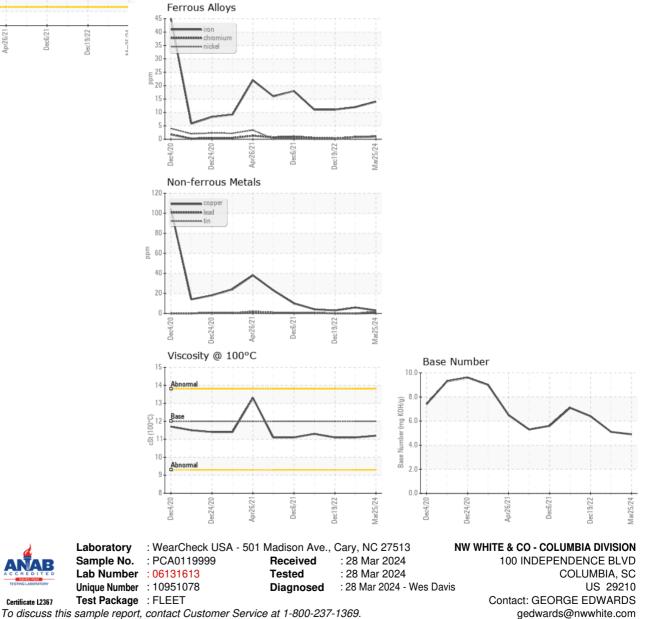


## **OIL ANALYSIS REPORT**





VISUAL		method	limit/base	current	history1	history2
White Metal	scalar	*Visual	NONE	NONE	NONE	NONE
Yellow Metal	scalar	*Visual	NONE	NONE	NONE	NONE
Precipitate	scalar	*Visual	NONE	NONE	NONE	NONE
Silt	scalar	*Visual	NONE	NONE	NONE	NONE
Debris	scalar	*Visual	NONE	NONE	NONE	NONE
Sand/Dirt	scalar	*Visual	NONE	NONE	NONE	NONE
Appearance	scalar	*Visual	NORML	NORML	NORML	NORML
Odor	scalar	*Visual	NORML	NORML	NORML	NORML
Emulsified Water	scalar	*Visual	>0.2	NEG	NEG	NEG
Free Water	scalar	*Visual		NEG	NEG	NEG
FLUID PROPE	RTIES	method	limit/base	current	history1	history2
Visc @ 100°C	cSt	ASTM D445	12.00	11.2	11.1	11.1
GRAPHS						



\* - Denotes test methods that are outside of the ISO 17025 scope of accreditation.

Statements of conformity to specifications are based on the simple acceptance decision rule (JCGM 106:2012)

Certificate L2367

Т:

F: