

# **OIL ANALYSIS REPORT**

#### Sample Rating Trend

SAMPLE INFORMATION method limit/base

# NORMAL

# ......



# Machine Id 3632C AUTOCAR ACX Component

Natural Gas Engine

PETRO CANADA DURON GEO LD 15W40 (48 QTS)

## DIAGNOSIS

#### Recommendation

Resample at the next service interval to monitor.

#### Wear

All component wear rates are normal.

#### Contamination

There is no indication of any contamination in the oil.

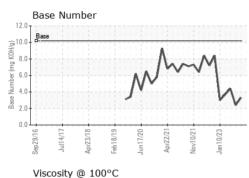
## Fluid Condition

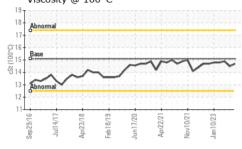
The BN result indicates that there is suitable alkalinity remaining in the oil. The condition of the oil is suitable for further service.

SAMPLE INFOR	VIATION	methou	iimi/base	current	riistory i	riistory2
Sample Number		Client Info		GFL0103229	GFL0103151	GFL0089292
Sample Date		Client Info		25 Mar 2024	16 Mar 2024	12 Sep 2023
Machine Age	hrs	Client Info		25141	25088	23996
Oil Age	hrs	Client Info		53	1092	342
Oil Changed		Client Info		Changed	Changed	Changed
Sample Status				NORMAL	NORMAL	NORMAL
CONTAMINAT	ION	method	limit/base	current	history1	history2
Water		WC Method		NEG	NEG	NEG
WEAR METAL	S	method	limit/base	current	history1	history2
Iron	ppm	ASTM D5185m	>50	16	21	34
Chromium	ppm	ASTM D5185m	>4	2	2	4
Nickel	ppm	ASTM D5185m	>2	<1	<1	1
Titanium	ppm	ASTM D5185m		0	<1	0
Silver	ppm	ASTM D5185m	>3	0	0	0
Aluminum	ppm	ASTM D5185m	>9	5	5	2
Lead	ppm	ASTM D5185m	>30	<1	1	8
Copper	ppm	ASTM D5185m	>35	0	<1	1
Tin	ppm	ASTM D5185m	>4	<1	<1	1
Vanadium	ppm	ASTM D5185m		0	0	<1
Cadmium	ppm	ASTM D5185m		0	0	0
ADDITIVES		method	limit/base	current	history1	history2
Boron	ppm	ASTM D5185m	50	10	7	16
Barium	ppm	ASTM D5185m	5	0	0	0
Molybdenum	ppm	ASTM D5185m	50	55	57	68
Manganese	ppm	ASTM D5185m	0	<1	<1	1
Magnesium	ppm	ASTM D5185m	560	624	595	756
Calcium	ppm	ASTM D5185m	1510	1738	1687	2114
Phosphorus	ppm	ASTM D5185m	780	786	767	997
Zinc	ppm	ASTM D5185m	870	1036	1045	1241
Sulfur	ppm	ASTM D5185m	2040	2760	2577	3238
CONTAMINAN	TS	method	limit/base	current	history1	history2
Silicon	ppm	ASTM D5185m	>+100	10	13	9
Sodium	ppm	ASTM D5185m		8	8	12
Potassium	ppm	ASTM D5185m	>20	<1	2	0
INFRA-RED		method	limit/base	current	history1	history2
Soot %	%	*ASTM D7844		0	0	0.1
Nitration	Abs/cm	*ASTM D7624	>20	12.5	12.2	11.9
Sulfation	Abs/.1mm	*ASTM D7415	>30	26.3	26.1	28.1
FLUID DEGRA	DATION	method	limit/base	current	history1	history2
Oxidation	Abs/.1mm	*ASTM D7414	>25	23.1	23.0	24.5
Base Number (BN)	mg KOH/g	ASTM D2896	10.2	3.3	2.4	4.4

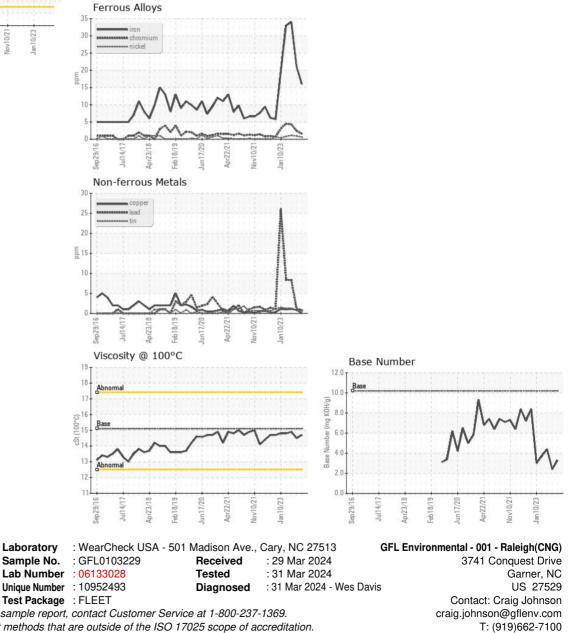


# **OIL ANALYSIS REPORT**





VISUAL		method	limit/base	current	history1	history2
White Metal	scalar	*Visual	NONE	NONE	NONE	NONE
Yellow Metal	scalar	*Visual	NONE	NONE	NONE	NONE
Precipitate	scalar	*Visual	NONE	NONE	NONE	NONE
Silt	scalar	*Visual	NONE	NONE	NONE	NONE
Debris	scalar	*Visual	NONE	NONE	NONE	NONE
Sand/Dirt	scalar	*Visual	NONE	NONE	NONE	NONE
Appearance	scalar	*Visual	NORML	NORML	NORML	NORML
Odor	scalar	*Visual	NORML	NORML	NORML	NORML
Emulsified Water	scalar	*Visual	>0.1	NEG	NEG	NEG
Free Water	scalar	*Visual		NEG	NEG	NEG
FLUID PROPE	RTIES	method	limit/base	current	history1	history2
Visc @ 100°C	cSt	ASTM D445	15.1	14.7	14.5	14.9
GRAPHS						





Test Package : FLEET Certificate L2367 To discuss this sample report, contact Customer Service at 1-800-237-1369. \* - Denotes test methods that are outside of the ISO 17025 scope of accreditation. Statements of conformity to specifications are based on the simple acceptance decision rule (JCGM 106:2012)

F: (919)662-7130