

OIL ANALYSIS REPORT

Sample Rating Trend



Area (57A2YN6) 413052

Component Diesel Engine

PETRO CANADA DURON SHP 15W40 (--- GAL

N SHP 15W40 (SAMPLE INFORM	,	wethod	Jun2023 Jun2023 limit/base	Septata Decitation Junitation	Madata history1	history2
Sample Number		Client Info		GFL0110547	GFL0110569	GFL0110567
Sample Date		Client Info		29 Mar 2024	14 Mar 2024	13 Feb 2024
Machine Age	hrs	Client Info		29947	29947	29947
Oil Age	hrs	Client Info		29947	400	400
Oil Changed		Client Info		Changed	Not Changd	Not Changd
Sample Status				NORMAL	NORMAL	NORMAL

CONTAMINATION Fuel WC Method >3.0 <1.0 <1.0 <1.0 NEG NEG NEG Water WC Method >0.2 Glycol WC Method NEG NEG NEG

WEAR METALS		method	limit/base	current	history1	history2
Iron	ppm	ASTM D5185m	>120	11	6	2
Chromium	ppm	ASTM D5185m	>20	1	0	0
Nickel	ppm	ASTM D5185m	>5	4	1	1
Titanium	ppm	ASTM D5185m	>2	<1	0	0
Silver	ppm	ASTM D5185m	>2	<1	0	<1
Aluminum	ppm	ASTM D5185m	>20	3	0	2
Lead	ppm	ASTM D5185m	>40	<1	0	<1
Copper	ppm	ASTM D5185m	>330	4	1	2
Tin	ppm	ASTM D5185m	>15	<1	0	<1
Vanadium	ppm	ASTM D5185m		<1	0	0
Cadmium	ppm	ASTM D5185m		<1	0	0

	le le					
ADDITIVES		method	limit/base	current	history1	history2
Boron	ppm	ASTM D5185m	0	1	0	3
Barium	ppm	ASTM D5185m	0	0	0	0
Molybdenum	ppm	ASTM D5185m	60	63	58	57
Manganese	ppm	ASTM D5185m	0	1	0	<1
Magnesium	ppm	ASTM D5185m	1010	990	1020	936
Calcium	ppm	ASTM D5185m	1070	1100	1091	979
Phosphorus	ppm	ASTM D5185m	1150	1003	1065	994
Zinc	ppm	ASTM D5185m	1270	1256	1254	1226
Sulfur	ppm	ASTM D5185m	2060	2983	3623	3046
CONTAMINAN	ITS	method	limit/base	current	history1	history2
Silicon	ppm	ASTM D5185m	>25	6	3	3
Sodium	ppm	ASTM D5185m		4	2	2

Potassium	ppm	ASTM D5185m	>20	4	<1	2
INFRA-RED		method	limit/base	current	history1	history2
Soot %	%	*ASTM D7844	>4	0.4	0.3	0.1
Nitration	Abs/cm	*ASTM D7624	>20	7.7	6.9	5.4
Sulfation	Abs/.1mm	*ASTM D7415	>30	19.1	18.7	18.0
FLUID DEGRAD	DATION	method	limit/base	current	history1	history2
Oxidation	Abs/.1mm	*ASTM D7414	>25	15.5	15.0	14.1
Base Number (BN)	ma KOH/a	ASTM D2896	9.8	8.1	8.2	8.9

DIAGNOSIS

Recommendation

Resample at the next service interval to monitor.

Wear

All component wear rates are normal.

Contamination

There is no indication of any contamination in the oil.

Fluid Condition

The BN result indicates that there is suitable alkalinity remaining in the oil. The condition of the oil is suitable for further service.



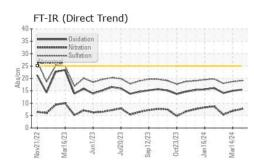
8

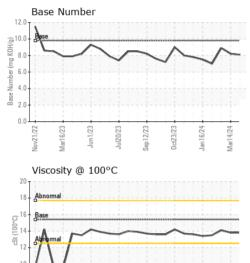
Nov21/22

Mar16/23

Jun1/23

OIL ANALYSIS REPORT





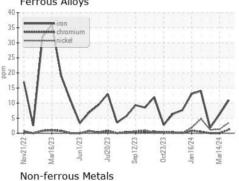
Sep12/23

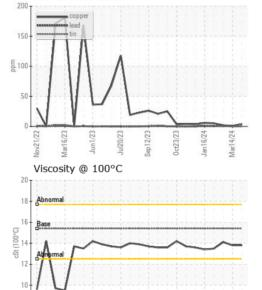
VISUAL		method				history2
White Metal	scalar	*Visual	NONE	NONE	NONE	NONE
Yellow Metal	scalar	*Visual	NONE	NONE	NONE	NONE
Precipitate	scalar	*Visual	NONE	NONE	NONE	NONE
Silt	scalar	*Visual	NONE	NONE	NONE	NONE
Debris	scalar	*Visual	NONE	NONE	NONE	NONE
Sand/Dirt	scalar	*Visual	NONE	NONE	NONE	NONE
Appearance	scalar	*Visual	NORML	NORML	NORML	NORML
Odor	scalar	*Visual	NORML	NORML	NORML	NORML
Emulsified Water	scalar	*Visual	>0.2	NEG	NEG	NEG
Free Water	scalar	*Visual		NEG	NEG	NEG
FLUID PROPE	RTIES	method	limit/base	current	history1	history2
Visc @ 100°C	cSt	ASTM D445	15.4	13.8	13.8	14.1
GRAPHS						

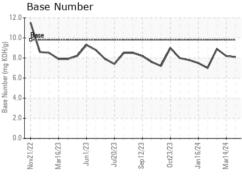
Ferrous Alloys

Mar14/24 -

Jan 16/24







Laboratory : WearCheck USA - 501 Madison Ave., Cary, NC 27513 GFL Environmental - 166 - Phenix City Sample No. : GFL0110547 Received : 08 Apr 2024 18 Old Brickyard Rd Lab Number : 06140909 Tested : 09 Apr 2024 Phenix City, AL Unique Number : 10965717 Diagnosed : 09 Apr 2024 - Wes Davis US 36869 Test Package : FLEET Contact: DEAN PEACE JR Certificate 12367 To discuss this sample report, contact Customer Service at 1-800-237-1369. dean.peace@gflenv.com * - Denotes test methods that are outside of the ISO 17025 scope of accreditation. T: F:

Sen 12/23

Mar14/24 -

Jan 16/24

Statements of conformity to specifications are based on the simple acceptance decision rule (JCGM 106:2012)

Nov21/22

Mar16/23

Submitted By: DARRIN WRIGHT

Page 2 of 2