

OIL ANALYSIS REPORT

Sample Rating Trend

GLYCOL



Machine Id
4517M
Component
Diesel Engine
Fluid

PETRO CANADA DURON SHP 15W40 (--- GAL)

DIAGNOSIS

Recommendation

We advise that you check for possible coolant leak. Check for low coolant level. Oil and filter change at the time of sampling has been noted. We recommend an early resample to monitor this condition.

Wear

All component wear rates are normal.

Contamination

Sodium and/or potassium levels remain high.

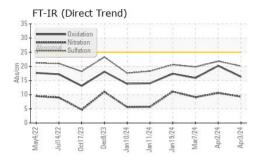
▲ Fluid Condition

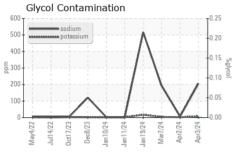
The BN result indicates that there is suitable alkalinity remaining in the oil.

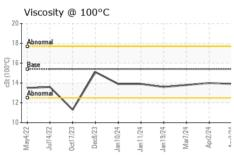
SAMPLE INFOR	MATION	method	limit/base	current	history1	history2
Sample Number		Client Info		GFL0104485	GFL0104410	GFL0104299
Sample Date		Client Info		03 Apr 2024	02 Apr 2024	07 Mar 2024
Machine Age	hrs	Client Info		23881	23881	23736
Oil Age	hrs	Client Info		600	300	600
Oil Changed		Client Info		Changed	Changed	Changed
Sample Status				ABNORMAL	NORMAL	ABNORMAL
CONTAMINAT	ION	method	limit/base	current	history1	history2
Fuel		WC Method	>5	<1.0	<1.0	<1.0
Water		WC Method	>0.2	NEG	NEG	NEG
WEAR METAL	S	method	limit/base	current	history1	history2
ron	ppm	ASTM D5185m	>80	25	23	17
Chromium	ppm	ASTM D5185m	>5	2	2	<1
Nickel	ppm	ASTM D5185m	>2	<1	<1	0
Titanium	ppm	ASTM D5185m		<1	<1	0
Silver	ppm	ASTM D5185m	>3	0	<1	0
Aluminum	ppm	ASTM D5185m	>30	3	2	<1
_ead	ppm	ASTM D5185m	>30	<1	<1	0
Copper	ppm	ASTM D5185m	>150	2	2	2
Γin	ppm	ASTM D5185m	>5	<1	<1	0
/anadium	ppm	ASTM D5185m		<1	<1	0
Cadmium	ppm	ASTM D5185m		<1	<1	0
ADDITIVES		method	limit/base	current	history1	history2
Boron	ppm	ASTM D5185m	0	4	1	4
Parium		ACTM DE10Em	0	0	0	0
Januili	ppm	ASTM D5185m	U	U	U	U
	ppm	ASTM D5165III	60	66	63	57
Molybdenum		ASTM D5185m		-		
Molybdenum Manganese	ppm	ASTM D5185m	60	66	63	57
Molybdenum Manganese Magnesium	ppm	ASTM D5185m ASTM D5185m	60	66 <1	63 <1	57
Molybdenum Manganese Magnesium Calcium	ppm ppm ppm	ASTM D5185m ASTM D5185m ASTM D5185m	60 0 1010	66 <1 914	63 <1 993	57 0 840
Barium Molybdenum Manganese Magnesium Calcium Phosphorus Zinc	ppm ppm ppm	ASTM D5185m ASTM D5185m ASTM D5185m ASTM D5185m	60 0 1010 1070	66 <1 914 1023	63 <1 993 1107	57 0 840 955
Molybdenum Manganese Magnesium Calcium Phosphorus Zinc	ppm ppm ppm ppm	ASTM D5185m ASTM D5185m ASTM D5185m ASTM D5185m ASTM D5185m	60 0 1010 1070 1150	66 <1 914 1023 913	63 <1 993 1107 1044	57 0 840 955 927
Molybdenum Manganese Magnesium Calcium Phosphorus Zinc	ppm ppm ppm ppm ppm ppm	ASTM D5185m ASTM D5185m ASTM D5185m ASTM D5185m ASTM D5185m ASTM D5185m	60 0 1010 1070 1150 1270	66 <1 914 1023 913 1190	63 <1 993 1107 1044 1294	57 0 840 955 927 1078
Molybdenum Manganese Magnesium Calcium Phosphorus Zinc Sulfur CONTAMINAN	ppm ppm ppm ppm ppm ppm	ASTM D5185m ASTM D5185m ASTM D5185m ASTM D5185m ASTM D5185m ASTM D5185m ASTM D5185m	60 0 1010 1070 1150 1270 2060	66 <1 914 1023 913 1190 2819	63 <1 993 1107 1044 1294 2992	57 0 840 955 927 1078 3073
Molybdenum Manganese Magnesium Calcium Phosphorus Zinc Sulfur CONTAMINAN Silicon	ppm ppm ppm ppm ppm ppm ppm	ASTM D5185m ASTM D5185m ASTM D5185m ASTM D5185m ASTM D5185m ASTM D5185m ASTM D5185m ASTM D5185m	60 0 1010 1070 1150 1270 2060 limit/base	66 <1 914 1023 913 1190 2819	63 <1 993 1107 1044 1294 2992 history1	57 0 840 955 927 1078 3073 history2
Molybdenum Manganese Magnesium Calcium Phosphorus Zinc Sulfur CONTAMINAN Silicon Sodium	ppm ppm ppm ppm ppm ppm ppm	ASTM D5185m	60 0 1010 1070 1150 1270 2060 limit/base	66 <1 914 1023 913 1190 2819 current 15	63 <1 993 1107 1044 1294 2992 history1	57 0 840 955 927 1078 3073 history2
Molybdenum Manganese Magnesium Calcium Phosphorus Zinc Sulfur CONTAMINAN Silicon Sodium Potassium	ppm ppm ppm ppm ppm ppm ppm ppm	ASTM D5185m	60 0 1010 1070 1150 1270 2060 limit/base >20	66 <1 914 1023 913 1190 2819 current 15 206	63 <1 993 1107 1044 1294 2992 history1 6 6	57 0 840 955 927 1078 3073 history2 12
Molybdenum Manganese Magnesium Calcium Phosphorus Zinc Gulfur CONTAMINAN Silicon Sodium Potassium	ppm	ASTM D5185m	60 0 1010 1070 1150 1270 2060 limit/base >20	66 <1 914 1023 913 1190 2819 current 15 206 8	63 <1 993 1107 1044 1294 2992 history1 6 6 2	57 0 840 955 927 1078 3073 history2 12 194 4
Molybdenum Manganese Magnesium Calcium Phosphorus Zinc Sulfur CONTAMINAN Silicon Sodium Potassium Glycol INFRA-RED	ppm	ASTM D5185m	60 0 1010 1070 1150 1270 2060 limit/base >20	66 <1 914 1023 913 1190 2819 current 15 206 8 0.0	63 <1 993 1107 1044 1294 2992 history1 6 6 2 NEG	57 0 840 955 927 1078 3073 history2 12 194 4 NEG
Molybdenum Manganese Magnesium Calcium Phosphorus Zinc Sulfur CONTAMINAN Silicon Sodium Potassium Glycol INFRA-RED Soot %	ppm	ASTM D5185m *ASTM D2982 method	60 0 1010 1070 1150 1270 2060 limit/base >20 >20	66 <1 914 1023 913 1190 2819	63 <1 993 1107 1044 1294 2992 history1 6 6 2 NEG history1	57 0 840 955 927 1078 3073 history2 12 194 4 NEG history2
Molybdenum Manganese Magnesium Calcium Phosphorus Zinc Sulfur CONTAMINAN Silicon Sodium Potassium Glycol INFRA-RED Soot % Nitration	ppm	ASTM D5185m *ASTM D7844	60 0 1010 1070 1150 1270 2060 limit/base >20 >20	66 <1 914 1023 913 1190 2819	63 <1 993 1107 1044 1294 2992 history1 6 6 2 NEG history1 0.4	57 0 840 955 927 1078 3073 history2 12 ▲ 194 4 NEG history2 0.5
Molybdenum Manganese Magnesium Calcium Phosphorus Zinc Sulfur CONTAMINAN Silicon Sodium Potassium Glycol INFRA-RED Soot % Nitration	ppm	ASTM D5185m *ASTM D5185m *ASTM D5185m *ASTM D5185m *ASTM D5185m *ASTM D2982 *ASTM D7844 *ASTM D7624 *ASTM D7614	60 0 1010 1070 1150 1270 2060 limit/base >20 >20	66 <1 914 1023 913 1190 2819 current 15 206 8 0.0 current 0.6 9.3	63 <1 993 1107 1044 1294 2992 history1 6 6 2 NEG history1 0.4 10.6	57 0 840 955 927 1078 3073 history2 12 12 NEG history2 0.5 9.1
Molybdenum Manganese Magnesium Calcium Phosphorus Zinc Sulfur CONTAMINAN Silicon Sodium Potassium Glycol INFRA-RED Soot % Nitration Sulfation	ppm	ASTM D5185m *ASTM D5185m *ASTM D5185m *ASTM D5185m *ASTM D5185m *ASTM D2982 *ASTM D7844 *ASTM D7624 *ASTM D7614	60 0 1010 1070 1150 1270 2060 limit/base >20 >20 limit/base >3 >20 >3	66 <1 914 1023 913 1190 2819	63 <1 993 1107 1044 1294 2992 history1 6 6 2 NEG history1 0.4 10.6 21.8	57 0 840 955 927 1078 3073 history2 12 ▲ 194 4 NEG history2 0.5 9.1 19.8

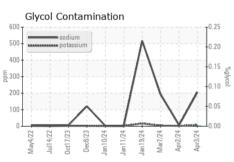


OIL ANALYSIS REPORT





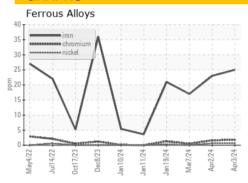


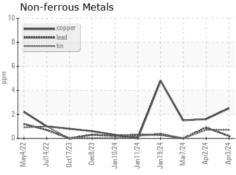


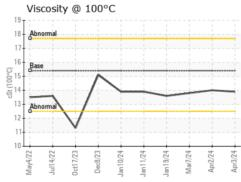
VISUAL		method	limit/base	current	history1	history2
White Metal	scalar	*Visual	NONE	NONE	NONE	NONE
Yellow Metal	scalar	*Visual	NONE	NONE	NONE	NONE
Precipitate	scalar	*Visual	NONE	NONE	NONE	NONE
Silt	scalar	*Visual	NONE	NONE	NONE	NONE
Debris	scalar	*Visual	NONE	NONE	NONE	NONE
Sand/Dirt	scalar	*Visual	NONE	NONE	NONE	NONE
Appearance	scalar	*Visual	NORML	NORML	NORML	NORML
Odor	scalar	*Visual	NORML	NORML	NORML	NORML
Emulsified Water	scalar	*Visual	>0.2	NEG	NEG	NEG
Free Water	scalar	*Visual		NEG	NEG	NEG

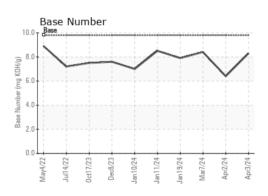
FLUID PROF	ELLIES	memod	IIIIII/Dase	Current	HISTORY	HISTORYZ
Visc @ 100°C	cSt	ASTM D445	15.4	13.9	14.0	13.8

GRAPHS













Certificate 12367

Laboratory

Sample No. Lab Number : 06140949 Unique Number : 10965757

: WearCheck USA - 501 Madison Ave., Cary, NC 27513 : GFL0104485

Received **Tested** Diagnosed

: 08 Apr 2024 : 10 Apr 2024

: 10 Apr 2024 - Jonathan Hester

GFL Environmental - 410 - Michigan West 39000 Van Born Rd Wayne, MI US 48184

Test Package : FLEET (Additional Tests: Glycol) To discuss this sample report, contact Customer Service at 1-800-237-1369. Contact: Belal Dgheish bdgheish@gflenv.com T: (734)714-2340

* - Denotes test methods that are outside of the ISO 17025 scope of accreditation.

Statements of conformity to specifications are based on the simple acceptance decision rule (JCGM 106:2012)