

# **OIL ANALYSIS REPORT**

## NORMAL

#### Machine Id

# 727089-361674

# **Diesel Engine**

Fluid PETRO CANADA DURON SHP 15W40 (--- GAL)

### DIAGNOSIS

#### Recommendation

Resample at the next service interval to monitor.

#### Wear

All component wear rates are normal.

#### Contamination

There is no indication of any contamination in the oil.

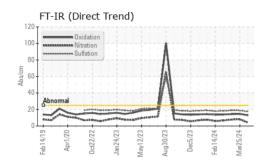
### Fluid Condition

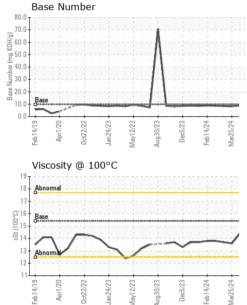
The BN result indicates that there is suitable alkalinity remaining in the oil. The condition of the oil is suitable for further service.

BAL)										
SAMPLE INFORM	<b>/IATION</b>	method	limit/base	current	history1	history2				
Sample Number		Client Info		GFL0105203	GFL0105114	GFL0105118				
Sample Date		Client Info		11 Apr 2024	25 Mar 2024	19 Mar 2024				
Machine Age	hrs	Client Info		6874	6750	6720				
Dil Age	hrs	Client Info		150	600	150				
Dil Changed		Client Info		Not Changd	Changed	Not Changd				
Sample Status				NORMAL	NORMAL	NORMAL				
CONTAMINATI	ON	method	limit/base	current	history1	history2				
Fuel		WC Method	>5	<1.0	<1.0	<1.0				
Water		WC Method	>0.2	NEG	NEG	NEG				
Glycol		WC Method		NEG	NEG	NEG				
WEAR METALS	S	method	limit/base	current	history1	history2				
ron	ppm	ASTM D5185m	>100	0	20	18				
Chromium	ppm	ASTM D5185m	>20	0	2	1				
Nickel	ppm	ASTM D5185m	>4	0	<1	<1				
Fitanium	ppm	ASTM D5185m		0	<1	<1				
Silver	ppm	ASTM D5185m	>3	0	0	0				
Aluminum	ppm	ASTM D5185m	>20	0	2	3				
_ead	ppm	ASTM D5185m	>40	0	<1	<1				
Copper	ppm	ASTM D5185m	>330	0	2	1				
Γin	ppm	ASTM D5185m	>15	0	1	<1				
Vanadium	ppm	ASTM D5185m		0	<1	0				
Cadmium	ppm	ASTM D5185m		0	<1	0				
ADDITIVES		method	limit/base	current	history1	history2				
Boron	ppm	ASTM D5185m	0	1	<1	0				
Barium	ppm	ASTM D5185m	0	0	<1	0				
Nolybdenum	ppm	ASTM D5185m	60	51	60	58				
Manganese	ppm	ASTM D5185m	0	0	<1	<1				
Magnesium	ppm	ASTM D5185m	1010	842	908	924				
Calcium	ppm	ASTM D5185m	1070	952	1083	1087				
Phosphorus	ppm	ASTM D5185m	1150	969	1094	1075				
Zinc	ppm	ASTM D5185m	1270	1106	1193	1246				
Sulfur	ppm	ASTM D5185m	2060	3122	3095	3087				
CONTAMINAN	TS	method	limit/base	current	history1	history2				
Silicon	ppm	ASTM D5185m	>25	4	6	5				
Sodium	ppm	ASTM D5185m		0	<1	3				
Potassium	ppm	ASTM D5185m	>20	0	2	<1				
INFRA-RED		method	limit/base	current	history1	history2				
Soot %	%	*ASTM D7844	>3	0.1	0.5	0.5				
Nitration	Abs/cm	*ASTM D7624	>20	4.1	8.1	7.7				
	Abs/.1mm	*ASTM D7415		17.4	18.7	18.8				
Sulfation										
Sulfation FLUID DEGRAD	ATION	method	limit/base	current	history1	history2				
	ATION Abs/.1mm	method *ASTM D7414		current 12.9	history1 14.7	history2 14.4				



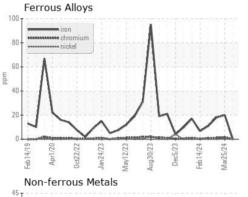
# **OIL ANALYSIS REPORT**

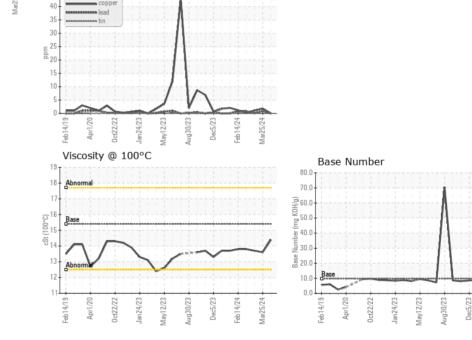


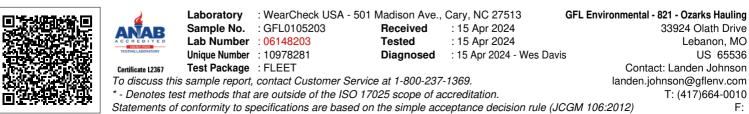


VISUAL		method	limit/base	current	history1	history2
White Metal	scalar	*Visual	NONE	NONE	NONE	NONE
Yellow Metal	scalar	*Visual	NONE	NONE	NONE	NONE
Precipitate	scalar	*Visual	NONE	NONE	NONE	NONE
Silt	scalar	*Visual	NONE	NONE	NONE	NONE
Debris	scalar	*Visual	NONE	NONE	NONE	NONE
Sand/Dirt	scalar	*Visual	NONE	NONE	NONE	NONE
Appearance	scalar	*Visual	NORML	NORML	NORML	NORML
Odor	scalar	*Visual	NORML	NORML	NORML	NORML
Emulsified Water	scalar	*Visual	>0.2	NEG	NEG	NEG
Free Water	scalar	*Visual		NEG	NEG	NEG
FLUID PROPE	RTIES	method	limit/base	current	history1	history2
Visc @ 100°C	cSt	ASTM D445	15.4	14.4	13.6	13.7

GRAPHS







Submitted By: GFL821, GFL824 and GFL829 - Landen Johnson

Mar25/24

Feb 14/24