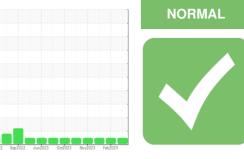


## **OIL ANALYSIS REPORT**

Sample Rating Trend





Component Diesel Engine Fluid PETRO CANADA DURON SHP 15W40 (--- LTR)

### DIAGNOSIS Recommendation

Resample at the next service interval to monitor.

#### Wear

All component wear rates are normal.

#### Contamination

There is no indication of any contamination in the oil.

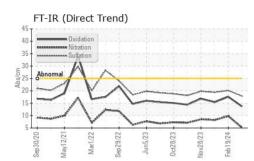
### Fluid Condition

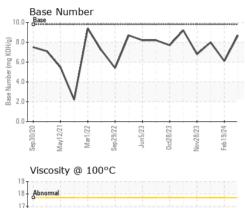
The BN result indicates that there is suitable alkalinity remaining in the oil. The condition of the oil is suitable for further service.

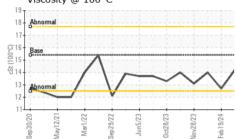
SAMPLE INFORM	MATION	method	limit/base	current	history1	history2
Sample Number		Client Info		GFL0091843	GFL0101310	GFL0112763
Sample Date		Client Info		03 May 2024	19 Feb 2024	13 Feb 2024
Machine Age	hrs	Client Info		19634	19274	19232
Oil Age	hrs	Client Info		19634	0	0
Oil Changed		Client Info		Not Changd	Changed	Not Changd
Sample Status				NORMAL	NORMAL	NORMAL
CONTAMINAT	ION	method	limit/base	current	history1	history2
Fuel		WC Method	>3.0	<1.0	<1.0	<1.0
Water		WC Method	>0.2	NEG	NEG	NEG
Glycol		WC Method		NEG	NEG	NEG
WEAR METAL	S	method	limit/base	current	history1	history2
Iron	ppm	ASTM D5185m	>120	3	10	4
Chromium	ppm	ASTM D5185m	>20	<1	<1	<1
Nickel	ppm	ASTM D5185m	>5	0	3	<1
Titanium	ppm	ASTM D5185m	>2	<1	<1	0
Silver	ppm	ASTM D5185m	>2	0	0	0
Aluminum	ppm	ASTM D5185m	>20	2	2	2
Lead	ppm	ASTM D5185m	>40	<1	<1	0
Copper	ppm	ASTM D5185m	>330	<1	2	<1
Tin	ppm	ASTM D5185m	>15	<1	<1	<1
Vanadium	ppm	ASTM D5185m		<1	<1	0
Cadmium	ppm	ASTM D5185m		<1	<1	0
ADDITIVES		method	limit/base	current	history1	history2
Boron	ppm	ASTM D5185m	0	8	2	3
Barium	ppm	ASTM D5185m	0	0	<1	0
Molybdenum	ppm	ASTM D5185m	60	57	59	56
Manganese	ppm	ASTM D5185m	0	0	<1	<1
Magnesium	ppm	ASTM D5185m	1010	874	868	885
Calcium	ppm	ASTM D5185m	1070	1079	984	982
Phosphorus	ppm	ASTM D5185m	1150	1010	963	992
Zinc	ppm	ASTM D5185m	1270	1149	1143	1190
Sulfur	ppm	ASTM D5185m	2060	3189	2865	2804
CONTAMINAN	TS	method	limit/base	current	history1	history2
Silicon	ppm	ASTM D5185m	>25	4	6	4
Sodium	ppm	ASTM D5185m		2	2	2
Potassium	ppm	ASTM D5185m	>20	2	3	<1
		method	limit/base	current	history1	history2
INFRA-RED						
INFRA-RED Soot %	%	*ASTM D7844	>4	0.1	0.3	0.5
	% Abs/cm	*ASTM D7844 *ASTM D7624		0.1 5.2	0.3 9.8	0.5 8.2
Soot %						
Soot % Nitration	Abs/cm Abs/.1mm	*ASTM D7624	>20	5.2	9.8	8.2
Soot % Nitration Sulfation	Abs/cm Abs/.1mm	*ASTM D7624 *ASTM D7415	>20 >30	5.2 17.9	9.8 20.1	8.2 19.4



# **OIL ANALYSIS REPORT**

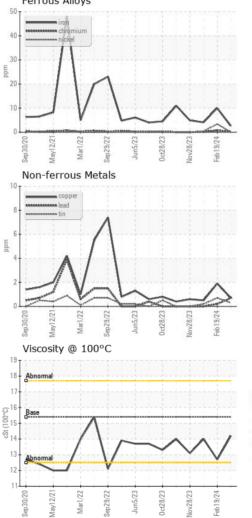


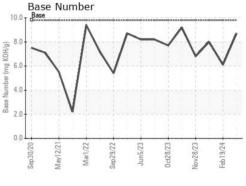




VISUAL		method				history2
White Metal	scalar	*Visual	NONE	NONE	NONE	NONE
Yellow Metal	scalar	*Visual	NONE	NONE	NONE	NONE
Precipitate	scalar	*Visual	NONE	NONE	NONE	NONE
Silt	scalar	*Visual	NONE	NONE	NONE	NONE
Debris	scalar	*Visual	NONE	NONE	NONE	NONE
Sand/Dirt	scalar	*Visual	NONE	NONE	NONE	NONE
Appearance	scalar	*Visual	NORML	NORML	NORML	NORML
Odor	scalar	*Visual	NORML	NORML	NORML	NORML
Emulsified Water	scalar	*Visual	>0.2	NEG	NEG	NEG
Free Water	scalar	*Visual		NEG	NEG	NEG
FLUID PROPE	RTIES	method	limit/base	current	history1	history2
Visc @ 100°C	cSt	ASTM D445	15.4	14.2	12.7	14.0
GRAPHS						

Ferrous Alloys





Laboratory : WearCheck USA - 501 Madison Ave., Cary, NC 27513 GFL Environmental - 654 - Richmond Hauling Sample No. : GFL0091843 Received : 09 May 2024 11800 Lewis Road Lab Number : 06174874 Tested : 10 May 2024 Chester, VA US 23831 Unique Number : 11020927 Diagnosed : 10 May 2024 - Wes Davis Test Package : FLEET Contact: Jimmy Mayes Certificate 12367 To discuss this sample report, contact Customer Service at 1-800-237-1369. jmayes@gflenv.com \* - Denotes test methods that are outside of the ISO 17025 scope of accreditation. T: F: Statements of conformity to specifications are based on the simple acceptance decision rule (JCGM 106:2012)

Report Id: GFL654 [WUSCAR] 06174874 (Generated: 05/10/2024 15:52:18) Rev: 1

Submitted By: TECHNICIAN ACCOUNT

Page 2 of 2