

OIL ANALYSIS REPORT

Sample Rating Trend



Machine Id 402147 Component Diesel Engine Fluid PETRO CANADA DURON SHP 10W30 (--- GAL)

DIAGNOSIS

Recommendation

Resample at the next service interval to monitor. Please specify the component make and model with your next sample.

Wear

All component wear rates are normal.

Contamination

There is no indication of any contamination in the oil.

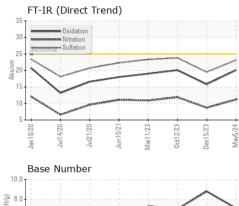
Fluid Condition

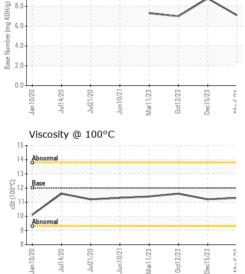
The BN result indicates that there is suitable alkalinity remaining in the oil. The condition of the oil is suitable for further service.

SAMPLE INFORM	MATION	method	limit/base	current	history1	history2
Sample Number		Client Info		PCA0110691	PCA0110642	PCA0097385
Sample Date		Client Info		05 May 2024	15 Dec 2023	12 Oct 2023
Machine Age	mls	Client Info		170149	148901	135755
Oil Age	mls	Client Info		34394	13146	38861
Oil Changed		Client Info		Not Changd	Not Changd	Changed
Sample Status				NORMAL	NORMAL	NORMAL
CONTAMINAT	ON	method	limit/base	current	history1	history2
Fuel		WC Method	>5	<1.0	<1.0	<1.0
Water		WC Method	>0.2	NEG	NEG	NEG
Glycol		WC Method	20.L	NEG	NEG	NEG
-	0		1· · · //			
WEAR METAL	5	method	limit/base	current	history1	history2
Iron	ppm	ASTM D5185m	>100	52	21	50
Chromium	ppm	ASTM D5185m	>20	2	<1	2
Nickel	ppm	ASTM D5185m	>4	<1	<1	0
Titanium	ppm	ASTM D5185m		2	2	6
Silver	ppm	ASTM D5185m	>3	<1	0	0
Aluminum	ppm	ASTM D5185m	>20	15	8	16
Lead	ppm	ASTM D5185m	>40	<1	0	0
Copper	ppm	ASTM D5185m		3	<1	5
Tin	ppm	ASTM D5185m	>15	1	<1	1
Vanadium	ppm	ASTM D5185m		<1	<1	0
Cadmium	ppm	ASTM D5185m		0	0	0
ADDITIVES		method	limit/base	current	history1	history2
Boron	ppm	ASTM D5185m	2	2	5	4
Barium	ppm	ASTM D5185m	0	0	0	0
Molybdenum	ppm	ASTM D5185m	50	65	61	60
Manganese	ppm	ASTM D5185m	0	<1	<1	<1
Magnesium	ppm	ASTM D5185m	950	1026	971	966
Calcium	ppm	ASTM D5185m	1050	1191	1131	1224
Phosphorus	ppm	ASTM D5185m	995	997	1071	1009
Zinc	ppm	ASTM D5185m	1180	1311	1247	1373
Sulfur	ppm	ASTM D5185m	2600	3313	3173	3073
CONTAMINAN	TS	method	limit/base	current	history1	history2
Silicon	ppm	ASTM D5185m	>25	8	6	6
Sodium	ppm	ASTM D5185m		2	3	3
Potassium	ppm	ASTM D5185m	>20	10	3	12
INFRA-RED		method	limit/base	current	history1	history2
Soot %	%	*ASTM D7844	>3	0.9	0.5	1
Nitration	Abs/cm	*ASTM D7624	>20	11.2	8.7	11.9
Sulfation	Abs/.1mm	*ASTM D7415	>30	23.1	19.5	23.8
FLUID DEGRAD		method	limit/base	current	history1	history2
		*ASTM D7414				
Oxidation Base Number (BN)	Abs/.1mm mg KOH/g	ASTM D7414 ASTM D2896	>25	20.1 7.1	15.8 8.8	20.1 7.0
Dase Multiber (DN)	niy KOR/y	AGTIM DZ030		7.1	0.0	7.0

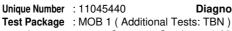


OIL ANALYSIS REPORT





	VISUAL		method	limit/base	current	history1	history2	
	White Metal	scalar	*Visual	NONE	NONE	NONE	NONE	
	Yellow Metal	scalar	*Visual	NONE	NONE	NONE	NONE	
	Precipitate		*Visual	NONE	NONE	NONE	NONE	
\searrow	Silt		*Visual	NONE	NONE	NONE	NONE	
	Debris		*Visual	NONE	NONE	NONE	NONE	
A DESCRIPTION OF THE OWNER OWNER OF THE OWNER OWNER OF THE OWNER	Sand/Dirt		*Visual	NONE	NONE	NONE	NONE	
/23			*Visual	NORML	NORML	NORML	NORML	
Dec15/23 May5/24	Odor		*Visual	NORML	NORML	NORML	NORML	
_	Emulsified Water	scalar scalar	*Visual	>0.2	NEG	NEG	NEG	
	Free Water	scalar	*Visual	20.L	NEG	NEG	NEG	
\wedge	FLUID PROPE			limit/base		history1	history2	
	Visc @ 100°C	cSt	method ASTM D445	12.00	current	11.2	11.6	
	GRAPHS	COL	ASTIVI D445	12.00	11.3	11.2	11.0	
					Lood (nnm)			
	Iron (ppm)			100	Lead (ppm)			
/23	200 Severe			80	Seuere			
Dec15/23	e ¹⁵⁰			= ⁶⁰				
—	Abnormal			e 40	Abnormal			
	50	/		20)-			
			\rightarrow					
	Jan 10/20 Jul 14/20	Jun 10/21 Mar 11/23	0ct12/23 Dec15/23	May5/24	Jan10/20 Jul14/20 Jul21/20	Jun 10/21 Mar1 1/23	0ct12/23 - Dec15/23 - May5/24 -	
	Jan Juj	Mai	Dec	N			Dec Dec	
	Aluminum (ppm)				Chromium (p	pm)		
	50 40 Severe			50	Servere			
	40 - 4							
15/23 -	20 Abnormal			20	Abnormal			
Dec15/23				10				
_			\sim					
		Jun10/21- Mar11/23 -	Oct12/23 - Dec15/23 -	May5/24 -	Jan10/20 - Jul14/20 - Jul21/20 -	Jun10/21- Mar11/23 -	0ct12/23 - Dec15/23 - May5/24 -	
	Jan1 Jul1	Jun Mar1	Oct1 Dec1	May	Jan1 Jul1 Jul2	Juni Marl	0ct12/23 Dec15/23 May5/24	
	Copper (ppm)				Silicon (ppm)			
	400 Severe	+		80	Severe		1 1 1	
	300 -			60)			
	툍 200 -			틆.40)-			
	100 -			20	Abnormal	i i		
		1/23 -	0ct12/23 - Dec15/23 -	May5/24		0/21-	0ct12/23 + 0cc15/23 + May5/24 +	
	Jan 1 0/2 0 Jul 1 4/2 0 Jul 2 1/2 0	Jun 10/21 Mar1 1/23	0ct12/23 Dec15/23	May	Jan 1 0/20 Jul 1 4/20 Jul 2 1/20	Jun10/21 Mar11/23	0ct12/23 Dec15/23 May5/24	
	Viscosity @ 100°C				Base Number			
	¹⁶			(B/HO 8.0				
	14 Abnormal			ي م.ر ق 6.0			\sim \sim	
	Base 12- #3							
	3 10 - Abnormal			(b)H03 8.0 (b)H03 (b)H03 (b) (b)H03 (c) (b)H03 (c) (c)H03 (c)H03 (c) (c)H03 (c)H03 (c) (c)H03 (c)H03 (c)H03 (c) (c)H03 (c)H03				
	8							
		Jun 10/21 - Mar 11/23 -	Oct12/23 - Dec15/23 -	May5/24 -	Jan10/20 - Jul14/20 - Jul21/20 -	Jun 10/21- Mar1 1/23 -	0ct12/23 - Dec15/23 - May5/24 -	
	Jan1 Jul1	Jun Mar1	Oct1 Dec1	May	Janí Jull Jul2	Jun Mar1	0ct1 Dec1 May	
Laboratory	: WearCheck USA - 50			, NC 27513 May 2024	М		LEASING #123	
Sample No. Lab Number	: PCA0110691 : 06188688	Recei Teste			ELLER AVENUE			
Unique Number				May 2024 May 2024 - W	les Davis	LANCASTER, PA US 17601		
	: MOB 1 (Additional Te					Contact: RON ROBERTS		



To discuss this sample report, contact Customer Service at 1-800-237-1369.

* - Denotes test methods that are outside of the ISO 17025 scope of accreditation.

Statements of conformity to specifications are based on the simple acceptance decision rule (JCGM 106:2012)

Certificate 12367

Contact/Location: RON ROBERTS - MILLAN

rroberts@millertransgroup.com

Page 2 of 2

T: (717)945-6205

F: (717)945-5818