

# **OIL ANALYSIS REPORT**

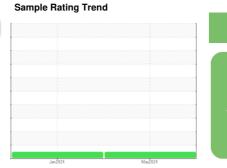
Area

# (TEMP) Preferred Service-Tractor [Preferred Service-Tractor] 192A32042B

**Diesel Engine** 

Diesei Liigiiit

PETRO CANADA DURON UHP 5W30 (36 QTS)





# DIAGNOSIS

### Recommendation

Resample at the next service interval to monitor.

#### Wear

Metal levels are typical for a new component breaking in.

## Contamination

There is no indication of any contamination in the

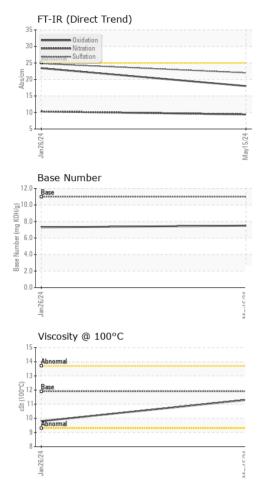
## **Fluid Condition**

The BN result indicates that there is suitable alkalinity remaining in the oil. The condition of the oil is suitable for further service.

S)			Jan 2024	May2024		
SAMPLE INFOR	MATION	method	limit/base	current	history1	history2
Sample Number		Client Info		PCA0123673	PCA0115779	
Sample Date		Client Info		15 May 2024	26 Jan 2024	
Machine Age	mls	Client Info		31255	15981	
Oil Age	mls	Client Info		15274	15981	
Oil Changed		Client Info		Changed	Changed	
Sample Status				NORMAL	NORMAL	
CONTAMINAT	ION	method	limit/base	current	history1	history2
- uel		WC Method	>6.0	<1.0	<1.0	
Nater		WC Method	>0.2	NEG	NEG	
Glycol		WC Method		NEG	NEG	
WEAR METAL	.S	method	limit/base	current	history1	history2
ron	ppm	ASTM D5185m	>100	30	42	
Chromium	ppm	ASTM D5185m	>20	<1	<1	
Nickel	ppm	ASTM D5185m	>2	0	<1	
Γitanium	ppm	ASTM D5185m		<1	0	
Silver	ppm	ASTM D5185m	>2	<1	<1	
Aluminum	ppm	ASTM D5185m	>25	8	19	
_ead	ppm	ASTM D5185m	>40	<1	0	
Copper	ppm	ASTM D5185m	>330	194	254	
Γin	ppm	ASTM D5185m	>15	3	5	
/anadium	ppm	ASTM D5185m		0	0	
Cadmium	ppm	ASTM D5185m		0	0	
ADDITIVES		method	limit/base	current	history1	history2
Boron	ppm	ASTM D5185m	0	34	216	
Barium	ppm	ASTM D5185m	0	0	2	
Molybdenum	ppm	ASTM D5185m	64	68	128	
Manganese	ppm	ASTM D5185m	0	1	4	
Magnesium	ppm	ASTM D5185m	1160	1083	726	
Calcium	ppm	ASTM D5185m	820	923	1306	
Phosphorus	ppm	ASTM D5185m	1160	972	660	
Zinc	ppm	ASTM D5185m	1260	1272	878	
Sulfur	ppm	ASTM D5185m	3000	3265	2190	
CONTAMINAN	ITS	method	limit/base	current	history1	history2
Silicon	ppm	ASTM D5185m	>25	15	65	
Sodium	ppm	ASTM D5185m		4	2	
Potassium	ppm	ASTM D5185m	>20	25	69	
INFRA-RED		method	limit/base	current	history1	history2
Soot %	%	*ASTM D7844	>3	1.1	0.6	
Nitration	Abs/cm	*ASTM D7624	>20	9.4	10.3	
Sulfation	Abs/.1mm	*ASTM D7415	>30	22.0	24.8	
FLUID DEGRAI	DATION	method	limit/base	current	history1	history2
Oxidation	Abs/.1mm	*ASTM D7414	>25	18.0	23.4	
Base Number (BN)	mg KOH/g	ASTM D2896	11.0	7.5	7.3	



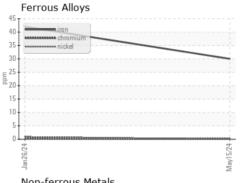
# **OIL ANALYSIS REPORT**



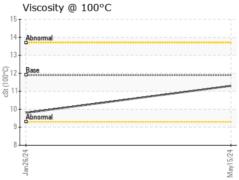
VISUAL		method	limit/base	current	history1	history2
White Metal	scalar	*Visual	NONE	NONE	NONE	
Yellow Metal	scalar	*Visual	NONE	NONE	NONE	
Precipitate	scalar	*Visual	NONE	NONE	NONE	
Silt	scalar	*Visual	NONE	NONE	NONE	
Debris	scalar	*Visual	NONE	NONE	NONE	
Sand/Dirt	scalar	*Visual	NONE	NONE	NONE	
Appearance	scalar	*Visual	NORML	NORML	NORML	
Odor	scalar	*Visual	NORML	NORML	NORML	
<b>Emulsified Water</b>	scalar	*Visual	>0.2	NEG	NEG	
Free Water	scalar	*Visual		NEG	NEG	
FLUID DDODE	DTIES					

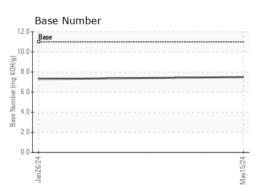
FLUID P	ROPERTIES	method	limit/base		history1	history2
Visc @ 100°	C cSt	ASTM D445	11.9	11.3	9.8	

# **GRAPHS**



300 T	
copper	
250 - *********** lead	
and an analysis of the same of	
200	
<u> </u>	
100	
50	
42	/24
Jan 26,724	May15/24
	Ž
Viscosity @ 100°C	
15	









Certificate 12367

Laboratory Sample No.

: PCA0123673 Lab Number : 06188897 Unique Number : 11045649 Test Package : FLEET

: WearCheck USA - 501 Madison Ave., Cary, NC 27513 Received : 23 May 2024 **Tested** : 24 May 2024

Diagnosed : 24 May 2024 - Wes Davis

Transervice - Shop 1920 - Preferred Service

1955 W. North Avenue, Bldg K Melrose Park, IL US 60160

Contact: Tom Lindeman tlindemann@transervice.com T: (630)376-8946

To discuss this sample report, contact Customer Service at 1-800-237-1369. \* - Denotes test methods that are outside of the ISO 17025 scope of accreditation.

Statements of conformity to specifications are based on the simple acceptance decision rule (JCGM 106:2012)