

OIL ANALYSIS REPORT

Sample Rating Trend





DIAGNOSIS

Recommendation

Contamination

Fluid Condition

Wear

oil

Machine Id

426149 - SW4628 Diesel Engine

PETRO CANADA DURON SHP 15W40 (--- GAL)

SAMPLE INFORMATION method GFL0093510 GFL0109307 GFL0109403 Sample Number **Client Info** Resample at the next service interval to monitor. Sample Date Client Info 24 May 2024 02 May 2024 12 Apr 2024 Machine Age hrs **Client Info** 5016 4888 4750 All component wear rates are normal. Oil Age hrs Client Info 441 313 175 Oil Changed Client Info Not Changd Not Changd Not Changd Sample Status NORMAL NORMAL NORMAL There is no indication of any contamination in the CONTAMINATION Fuel >5 WC Method <1.0 <1.0 <1.0 The BN result indicates that there is suitable Water WC Method >0.2 NEG NEG NEG alkalinity remaining in the oil. The condition of the oil is suitable for further service. Glycol WC Method NEG NEG NEG WEAR METALS Iron >80 28 26 22 ppm ASTM D5185m ASTM D5185m >5 2 <1 2 Chromium ppm 0 Nickel >2 <1 ppm ASTM D5185m <1 Titanium ppm ASTM D5185m 23 22 22 Silver ASTM D5185m >3 0 0 0 ppm Aluminum >30 10 7 7 ppm ASTM D5185m Lead ASTM D5185m >30 <1 <1 0 ppm ASTM D5185m >150 4 2 4 Copper ppm Tin ppm ASTM D5185m >5 <1 <1 <1 Vanadium ppm ASTM D5185m <1 0 <1 Cadmium 0 0 ASTM D5185m 0 ppm ADDITIVES Boron mag ASTM D5185m 0 24 23 30 Barium ASTM D5185m 0 0 0 0 ppm 44 47 Molybdenum ASTM D5185m 60 43 ppm 0 ASTM D5185m 0 Manganese ppm 1 <1 Magnesium ASTM D5185m 1010 733 790 643 ppm Calcium ppm ASTM D5185m 1070 1492 1696 1423 Phosphorus ASTM D5185m 1150 1056 1184 1026 ppm Zinc ppm ASTM D5185m 1270 1278 1489 1179 Sulfur ASTM D5185m 2060 3644 4387 3192 ppm CONTAMINANTS 8 6 7 Silicon ASTM D5185m >20 ppm Sodium ASTM D5185m 2 0 ppm <1 Potassium ASTM D5185m >20 6 0 4 ppm **INFRA-RED** 0.7 % 0.6 0.5 Soot % *ASTM D7844 >3 Nitration Abs/cm *ASTM D7624 >20 8.1 7.5 6.9 20.0 Sulfation *ASTM D7415 >30 19.7 19.1 Abs/.1mm FLUID DEGRADATION *ASTM D7414 >25 14.2 13.9 13.7 Oxidation Abs/.1mm

Base Number (BN) mg KOH/g ASTM D2896 9.8

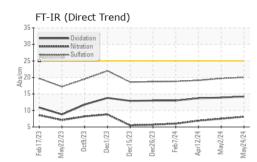
8.6

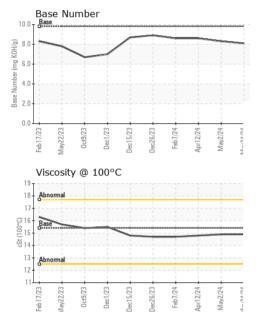
8.3

8.1

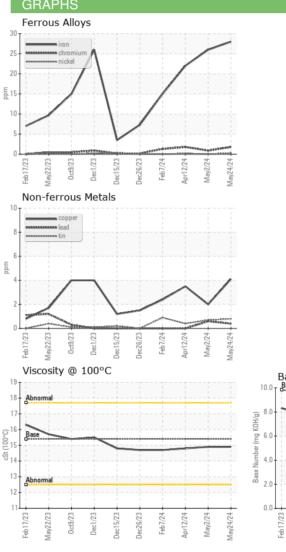


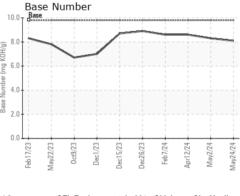
OIL ANALYSIS REPORT

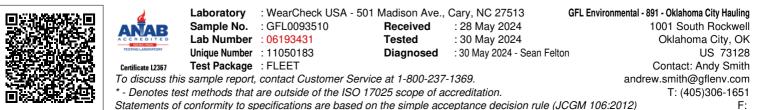




VISUAL		method				history2
White Metal	scalar	*Visual	NONE	NONE	NONE	NONE
Yellow Metal	scalar	*Visual	NONE	NONE	NONE	NONE
Precipitate	scalar	*Visual	NONE	NONE	NONE	NONE
Silt	scalar	*Visual	NONE	NONE	NONE	NONE
Debris	scalar	*Visual	NONE	NONE	NONE	NONE
Sand/Dirt	scalar	*Visual	NONE	NONE	NONE	NONE
Appearance	scalar	*Visual	NORML	NORML	NORML	NORML
Odor	scalar	*Visual	NORML	NORML	NORML	NORML
Emulsified Water	scalar	*Visual	>0.2	NEG	NEG	NEG
Free Water	scalar	*Visual		NEG	NEG	NEG
FLUID PROPE	RTIES	method	limit/base	current	history1	history2
Visc @ 100°C	cSt	ASTM D445	15.4	14.9	14.9	14.8
CDADUS						







Statements of conformity to specifications are based on the simple acceptance decision rule (JCGM 106:2012)

Submitted By: Andy Smith