

## **OIL ANALYSIS REPORT**

### Area (34256Z) Walgreens - Tractor [Walgreens - Tractor] 136A62508

**Diesel Engine** 

Fluid PETRO CANADA DURON SHP 10W30 (11 GAL)

### DIAGNOSIS

#### Recommendation

Resample at the next service interval to monitor.

#### Wear

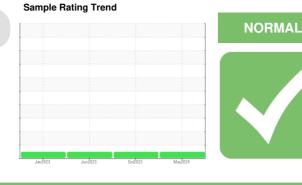
All component wear rates are normal.

#### Contamination

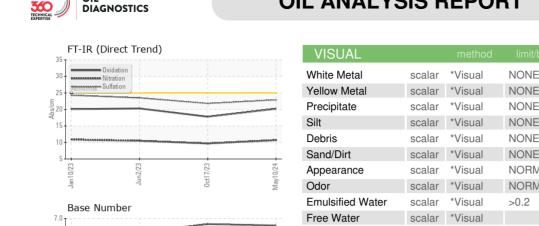
There is no indication of any contamination in the oil.

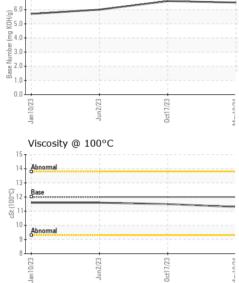
#### Fluid Condition

The BN result indicates that there is suitable alkalinity remaining in the oil. The condition of the oil is suitable for further service.



SAMPLE INFORM	MATION	method	limit/base	current	history1	history2
Sample Number		Client Info		PCA0111097	PCA0107385	PCA0096043
Sample Date		Client Info		10 May 2024	17 Oct 2023	02 Jun 2023
Machine Age	mls	Client Info		332321	282526	232523
Oil Age	mls	Client Info		49795	50000	50000
Oil Changed		Client Info		Changed	Changed	Changed
Sample Status				NORMAL	NORMAL	NORMAL
CONTAMINATI	ION	method	limit/base	current	history1	history2
Fuel		WC Method	>5	<1.0	<1.0	<1.0
Water		WC Method	>0.2	NEG	NEG	NEG
Glycol		WC Method		NEG	NEG	NEG
WEAR METALS	S	method	limit/base	current	history1	history2
Iron	ppm	ASTM D5185m	>110	39	30	52
Chromium	ppm	ASTM D5185m	>4	<1	<1	<1
Nickel	ppm	ASTM D5185m	>2	0	0	0
Titanium	ppm	ASTM D5185m		0	0	0
Silver	ppm	ASTM D5185m	>2	0	<1	0
Aluminum	ppm	ASTM D5185m	>25	12	9	15
Lead	ppm	ASTM D5185m	>45	0	0	<1
Copper	ppm	ASTM D5185m	>85	4	3	4
Tin	ppm	ASTM D5185m	>4	<1	<1	1
Vanadium	ppm	ASTM D5185m		0	0	0
Cadmium	ppm	ASTM D5185m		0	0	0
ADDITIVES		method	limit/base	current	history1	history2
Boron	ppm	ASTM D5185m	2	1	5	2
Barium	ppm	ASTM D5185m	0	0	0	0
Molybdenum	ppm	ASTM D5185m	50	62	63	65
Manganese	ppm	ASTM D5185m	0	<1	<1	<1
Magnesium	ppm	ASTM D5185m	950	925	962	940
Calcium	ppm	ASTM D5185m	1050	1124	1106	1117
Phosphorus	ppm	ASTM D5185m	995	1021	1088	1029
Zinc	ppm	ASTM D5185m	1180	1254	1320	1272
Sulfur	ppm	ASTM D5185m	2600	2860	2815	2968
CONTAMINAN	TS	method	limit/base	current	history1	history2
Silicon	ppm	ASTM D5185m	>30	7	7	7
Sodium	ppm	ASTM D5185m		2	2	2
Potassium	ppm	ASTM D5185m	>20	12	11	27
INFRA-RED		method	limit/base	current	history1	history2
Soot %	%	*ASTM D7844	>3	1	0.7	0.9
Nitration	Abs/cm	*ASTM D7624	>20	10.7	9.7	10.5
Sulfation	Abs/.1mm	*ASTM D7415	>30	22.9	21.8	23.5
FLUID DEGRAD	DAT <u>ION</u>	method				history2
FLUID DEGRAL Oxidation Base Number (BN)	Ation Abs/.1mm mg KOH/g	method *ASTM D7414 ASTM D2896	limit/base >25	current 20.2 6.5	history1 17.8 6.6	history2 20.3 6.0





OIL

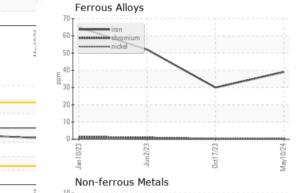
#### NONE NORML NORML NORML NORML NORML NORML NORML NORML >0.2 NEG NEG NEG

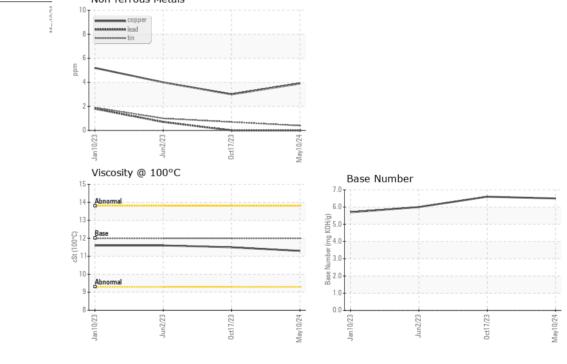
NONE

NONE

NONE

Free Water	scalar	*Visual		NEG	NEG	NEG
FLUID PROPE	RTIES	method	limit/base	current	history1	history2
Visc @ 100°C	cSt	ASTM D445	12.00	11.3	11.5	11.6
GRAPHS						







Submitted By: Curtis Hart

Page 2 of 2

# **OIL ANALYSIS REPORT**