

OIL ANALYSIS REPORT

Sample Rating Trend

SAMPLE INFORMATION method limit/base

NORMAL

Area MONTGOMERY MACK 920107



Diesel Engine

PETRO CANADA DURON SHP 15W40 (--- LTR)

																																	1
																																	11
																																	11
																																	4
																																	1
																																	11
																																	÷
																																	з.
													Ť.																				11
												÷	ł	8	÷																		÷
		÷.,	2.		4	÷	÷	÷	4	÷	÷					÷	4	÷	2	÷	μ.	١.	2.	2.	١.	2.	2		١.	2	2	÷	4
ų u		ų	ц	1	Ļ	Ļ	U		ų	Ų	Ų	Ų	ų	U	Ų	U	ų	Ļ	Ų	Ļ	202	1	1	1	Ц.	1		ц				Ļ	20
2022	De																							lan,				/lar/					



DIAGNOSIS

Recommendation

Resample at the next service interval to monitor.

Wear

All component wear rates are normal.

Contamination

There is no indication of any contamination in the oil.

Fluid Condition

The BN result indicates that there is suitable alkalinity remaining in the oil. The condition of the oil is suitable for further service.

Sample Number		Client Info		GFL0118421	GFL0088018	GFL0118447
Sample Date		Client Info		05 Jun 2024	10 May 2024	19 Apr 2024
Machine Age	hrs	Client Info		9313	9155	9622
Oil Age	hrs	Client Info		403	245	712
Oil Changed		Client Info		Not Changd	Not Changd	Not Changd
Sample Status				NORMAL	NORMAL	NORMAL
CONTAMINAT	ION	method	limit/base	current	history1	history2
Fuel		WC Method	>3.0	<1.0	<1.0	<1.0
Water		WC Method	>0.2	NEG	NEG	NEG
Glycol		WC Method		NEG	NEG	NEG
WEAR METAL	S	method	limit/base	current	history1	history2
Iron	ppm	ASTM D5185m	>120	38	19	9
Chromium	ppm	ASTM D5185m	>20	<1	<1	<1
Nickel	ppm	ASTM D5185m	>5	<1	<1	0
Titanium	ppm	ASTM D5185m	>2	<1	<1	<1
Silver	ppm	ASTM D5185m	>2	<1	<1	0
Aluminum	ppm	ASTM D5185m	>20	4	3	<1
Lead	ppm	ASTM D5185m	>40	1	0	0
Copper	ppm	ASTM D5185m	>330	2	1	<1
Tin	ppm	ASTM D5185m	>15	<1	<1	<1
Vanadium	ppm	ASTM D5185m		0	<1	<1
Cadmium	ppm	ASTM D5185m		0	<1	0
ADDITIVES		method	limit/base	current	history1	history2
ADDITIVES Boron	ppm	method ASTM D5185m	limit/base 0	current 0	history1 <1	history2 <1
	ppm ppm	ASTM D5185m				
Boron		ASTM D5185m	0	0	<1	<1
Boron Barium	ppm	ASTM D5185m ASTM D5185m	0	0 0	<1 0	<1 0
Boron Barium Molybdenum	ppm ppm	ASTM D5185m ASTM D5185m ASTM D5185m	0 0 60	0 0 64	<1 0 57	<1 0 55
Boron Barium Molybdenum Manganese	ppm ppm ppm	ASTM D5185m ASTM D5185m ASTM D5185m ASTM D5185m	0 0 60 0	0 0 64 <1	<1 0 57 0	<1 0 55 <1
Boron Barium Molybdenum Manganese Magnesium Calcium Phosphorus	ppm ppm ppm ppm	ASTM D5185m ASTM D5185m ASTM D5185m ASTM D5185m ASTM D5185m	0 0 60 0 1010	0 0 64 <1 949	<1 0 57 0 894	<1 0 55 <1 886 1008 935
Boron Barium Molybdenum Manganese Magnesium Calcium Phosphorus Zinc	ppm ppm ppm ppm ppm	ASTM D5185m ASTM D5185m ASTM D5185m ASTM D5185m ASTM D5185m ASTM D5185m ASTM D5185m	0 0 60 0 1010 1070 1150 1270	0 0 64 <1 949 1112	<1 0 57 0 894 1025 1059 1235	<1 0 55 <1 886 1008 935 1101
Boron Barium Molybdenum Manganese Magnesium Calcium Phosphorus Zinc Sulfur	ppm ppm ppm ppm ppm ppm ppm	ASTM D5185m ASTM D5185m ASTM D5185m ASTM D5185m ASTM D5185m ASTM D5185m	0 0 60 0 1010 1070 1150	0 0 64 <1 949 1112 1177	<1 0 57 0 894 1025 1059	<1 0 55 <1 886 1008 935
Boron Barium Molybdenum Manganese Magnesium Calcium Phosphorus Zinc	ppm ppm ppm ppm ppm ppm ppm	ASTM D5185m ASTM D5185m ASTM D5185m ASTM D5185m ASTM D5185m ASTM D5185m ASTM D5185m	0 0 60 0 1010 1070 1150 1270	0 0 64 <1 949 1112 1177 1291	<1 0 57 0 894 1025 1059 1235	<1 0 55 <1 886 1008 935 1101 3267 history2
Boron Barium Molybdenum Manganese Magnesium Calcium Phosphorus Zinc Sulfur	ppm ppm ppm ppm ppm ppm ppm	ASTM D5185m ASTM D5185m ASTM D5185m ASTM D5185m ASTM D5185m ASTM D5185m ASTM D5185m ASTM D5185m	0 00 00 1010 1070 1150 1270 2060	0 0 64 <1 949 1112 1177 1291 3247	<1 0 57 0 894 1025 1059 1235 3272	<1 0 55 <1 886 1008 935 1101 3267
Boron Barium Molybdenum Manganese Magnesium Calcium Phosphorus Zinc Sulfur CONTAMINAN	ppm ppm ppm ppm ppm ppm ppm ppm	ASTM D5185m ASTM D5185m ASTM D5185m ASTM D5185m ASTM D5185m ASTM D5185m ASTM D5185m ASTM D5185m ASTM D5185m	0 00 00 1010 1070 1150 1270 2060	0 0 64 <1 949 1112 1177 1291 3247 current	<1 0 57 0 894 1025 1059 1235 3272 history1	<1 0 55 <1 886 1008 935 1101 3267 history2
Boron Barium Molybdenum Manganese Magnesium Calcium Phosphorus Zinc Sulfur CONTAMINAN Silicon	ppm ppm ppm ppm ppm ppm ppm ppm TS	ASTM D5185m ASTM D5185m ASTM D5185m ASTM D5185m ASTM D5185m ASTM D5185m ASTM D5185m ASTM D5185m method	0 00 00 1010 1070 1150 1270 2060	0 0 64 <1 949 1112 1177 1291 3247 current 11	<1 0 57 0 894 1025 1059 1235 3272 history1 6	<1 0 55 <1 886 1008 935 1101 3267 history2 3
Boron Barium Molybdenum Manganese Magnesium Calcium Phosphorus Zinc Sulfur CONTAMINAN Silicon Sodium	ppm ppm ppm ppm ppm ppm ppm ppm TS	ASTM D5185m ASTM D5185m ASTM D5185m ASTM D5185m ASTM D5185m ASTM D5185m ASTM D5185m ASTM D5185m method ASTM D5185m	0 0 60 1010 1070 1150 1270 2060 kimit/base	0 0 64 <1 949 1112 1177 1291 3247 current 11 4	<1 0 57 0 894 1025 1059 1235 3272 history1 6 4	<1 0 55 <1 886 1008 935 1101 3267 history2 3 2
Boron Barium Molybdenum Manganese Magnesium Calcium Phosphorus Zinc Sulfur CONTAMINAN Silicon Sodium Potassium	ppm ppm ppm ppm ppm ppm ppm ppm TS	ASTM D5185m ASTM D5185m	0 0 0 1010 1070 1150 1270 2060 limit/base >25	0 0 64 <1 949 1112 1177 1291 3247 current 11 4 6	<1 0 57 0 894 1025 1059 1235 3272 history1 6 4 3	<1 0 55 <1 886 1008 935 1101 3267 history2 3 2 0
Boron Barium Molybdenum Manganese Magnesium Calcium Phosphorus Zinc Sulfur CONTAMINAN Silicon Sodium Potassium INFRA-RED	ppm ppm ppm ppm ppm ppm ppm ppm ppm ppm	ASTM D5185m ASTM D5185m	0 0 0 1010 1070 1150 1270 2060 2060 225 >25 >20	0 0 64 <1 949 1112 1177 1291 3247 current 11 4 6 current	<1 0 57 0 894 1025 1059 1235 3272 history1 6 4 3 3 history1	<1 0 55 <1 886 1008 935 1101 3267 history2 3 2 0 history2
Boron Barium Molybdenum Manganese Magnesium Calcium Phosphorus Zinc Sulfur CONTAMINAN Silicon Sodium Potassium INFRA-RED Soot %	ppm ppm ppm ppm ppm ppm ppm ppm ppm ppm	ASTM D5185m ASTM D5185m	0 0 0 1010 1070 1150 1270 2060 limit/base >25 >20 limit/base	0 0 64 <1 949 1112 1177 1291 3247 current 11 4 6 current 0.9	<1 0 57 0 894 1025 1059 1235 3272 history1 6 4 3 3 history1 0.6	<1 0 55 <1 886 1008 935 1101 3267 history2 3 2 0 history2 0.4
Boron Barium Molybdenum Manganese Magnesium Calcium Phosphorus Zinc Sulfur CONTAMINAN Silicon Sodium Potassium INFRA-RED Soot % Nitration	ppm ppm ppm ppm ppm ppm ppm ppm ppm ppm	ASTM D5185m ASTM D5185m	0 0 0 1010 1070 1150 1270 2060 <i>limit/base</i> >25 >20 <i>limit/base</i> >4 >20	0 0 64 <1 949 1112 1177 1291 3247 <i>current</i> 11 4 6 <i>current</i> 0.9 9.7	<1 0 57 0 894 1025 1059 1235 3272 history1 6 4 3 history1 0.6 8.3	<1 0 55 <1 886 1008 935 1101 3267 history2 3 2 0 history2 0.4 6.8
Boron Barium Molybdenum Manganese Magnesium Calcium Phosphorus Zinc Sulfur CONTAMINAN Silicon Sodium Potassium INFRA-RED Soot % Nitration Sulfation	ppm ppm ppm ppm ppm ppm ppm ppm ppm ppm	ASTM D5185m ASTM D5185m	0 0 0 1010 1070 1150 1270 2060 imit/base >25 imit/base >4 >20	0 0 64 <1 949 1112 1177 1291 3247 <i>current</i> 11 4 6 <i>current</i> 0.9 9.7 21.8	<1 0 57 0 894 1025 1059 1235 3272 history1 6 4 3 history1 0.6 8.3 19.4	<1 0 55 <1 886 1008 935 1101 3267 history2 3 2 0 history2 0.4 6.8 18.7



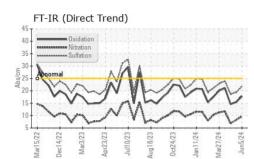
A

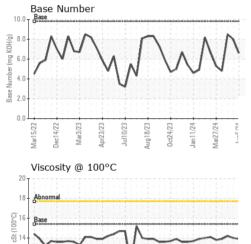
Mar15/22 4/77 Aar2/72

Decl

12

OIL ANALYSIS REPORT

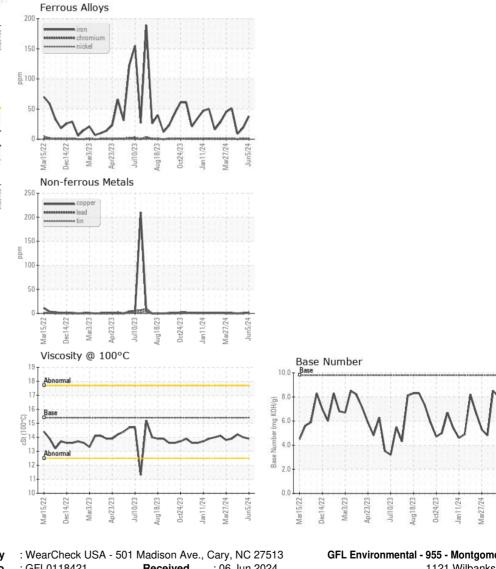


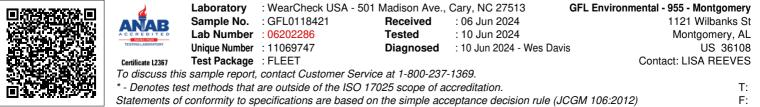


ua18/23 Dct24/23 Jan 11/24

Mar27/24

VISUAL		method	limit/base	current	history1	history2
White Metal	scalar	*Visual	NONE	NONE	NONE	NONE
Yellow Metal	scalar	*Visual	NONE	NONE	NONE	NONE
Precipitate	scalar	*Visual	NONE	NONE	NONE	NONE
Silt	scalar	*Visual	NONE	NONE	NONE	NONE
Debris	scalar	*Visual	NONE	NONE	NONE	NONE
Sand/Dirt	scalar	*Visual	NONE	NONE	NONE	NONE
Appearance	scalar	*Visual	NORML	NORML	NORML	NORML
Odor	scalar	*Visual	NORML	NORML	NORML	NORML
Emulsified Water	scalar	*Visual	>0.2	NEG	NEG	NEG
Free Water	scalar	*Visual		NEG	NEG	NEG
FLUID PROPE	RTIES	method	limit/base	current	history1	history2
Visc @ 100°C	cSt	ASTM D445	15.4	13.9	14.0	14.2
GRAPHS						





un5/24