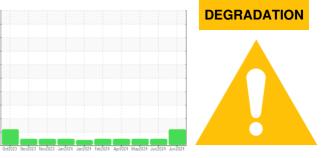


# **OIL ANALYSIS REPORT**

Sample Rating Trend



834052 Component Natural Gas Engine Fluid PETRO CANADA DURON GEO LD 15W40 (--- GAL)

SAMPLE INFORI	MATION	method	limit/base	current	history1	history2
Sample Number		Client Info		GFL0120195	GFL0120240	GFL0117164
Sample Date		Client Info		12 Jun 2024	03 Jun 2024	06 May 2024
Machine Age	hrs	Client Info		1063	1020	886
Oil Age	hrs	Client Info		0	0	0
Oil Changed		Client Info		Not Changd	Not Changd	Not Changd
Sample Status				ABNORMAL	NORMAL	NORMAL
CONTAMINAT	ION	method	limit/base	current	history1	history2
Water		WC Method	>0.1	NEG	NEG	NEG
WEAR METAL	S	method	limit/base	current	history1	history2
Iron	ppm	ASTM D5185m	>50	12	15	13
Chromium	ppm	ASTM D5185m	>5	<1	<1	0
Nickel	ppm	ASTM D5185m	>4	0	<1	<1
Titanium	ppm	ASTM D5185m	>5	0	<1	0
Silver	ppm	ASTM D5185m	>3	0	0	0
Aluminum	ppm	ASTM D5185m	>25	9	4	4
Lead	ppm	ASTM D5185m	>40	17	3	2
Copper	ppm	ASTM D5185m	>150	10	4	4
Tin	ppm	ASTM D5185m	>4	2	2	2
Vanadium	ppm	ASTM D5185m		0	0	0
Cadmium	ppm	ASTM D5185m		0	0	0
ADDITIVES		method	limit/base	current	history1	history2
Boron	ppm	ASTM D5185m	50	9	6	13
Barium	ppm	ASTM D5185m	5	0	2	<1
Molybdenum	ppm	ASTM D5185m	50	56	55	50
Manganese	ppm	ASTM D5185m	0	1	1	2
Magnesium	ppm	ASTM D5185m	560	588	529	554
Calcium	ppm	ASTM D5185m	1510	1644	1607	1511
Phosphorus	ppm	ASTM D5185m	780	793	714	754
Zinc	ppm	ASTM D5185m	870	980	1012	966
Sulfur	ppm	ASTM D5185m	2040	2742	2814	2943
CONTAMINAN	TS	method	limit/base	current	history1	history2
Silicon	ppm	ASTM D5185m	>25	12	8	6
Sodium	ppm	ASTM D5185m		6	0	2
Potassium	ppm	ASTM D5185m	>20	2	2	5
INFRA-RED		method	limit/base	current	history1	history2
Soot %	%	*ASTM D7844		0.1	0.4	0
Nitration	Abs/cm	*ASTM D7624	>20	12.5	9.5	10.0
Sulfation	Abs/.1mm	*ASTM D7415	>30	27.5	20.6	19.2
Canadon						
FLUID DEGRA		method	limit/base	current	history1	history2
	DATION Abs/.1mm	method *ASTM D7414		current 24.3	history1 16.3	history2 16.0

## DIAGNOSIS

### Recommendation

The oil is near the end of it's useful service life, recommend schedule an oil change. Resample at the next service interval to monitor.

Machine Id

### Wear

All component wear rates are normal.

#### Contamination

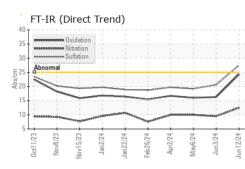
There is no indication of any contamination in the oil.

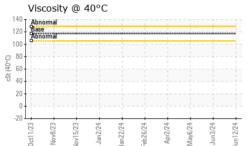
#### Fluid Condition

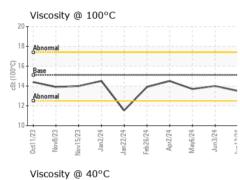
The BN level is low. The condition of the oil is acceptable for the time in service.

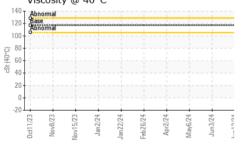


# **OIL ANALYSIS REPORT**



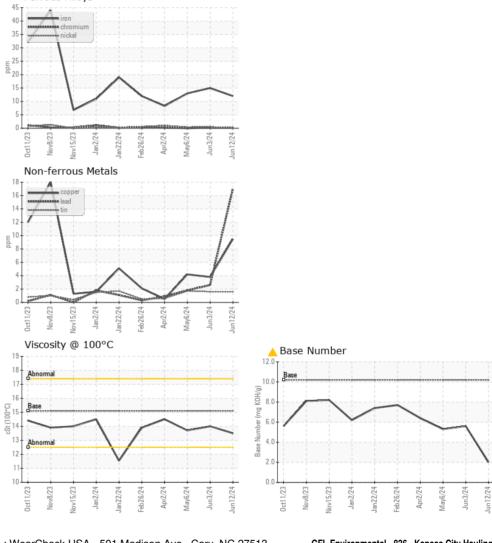


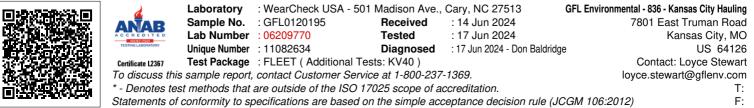




VISUAL		method	limit/base	current	history1	history2
White Metal	scalar	*Visual	NONE	NONE	NONE	NONE
Yellow Metal	scalar	*Visual	NONE	NONE	NONE	NONE
Precipitate	scalar	*Visual	NONE	NONE	NONE	NONE
Silt	scalar	*Visual	NONE	NONE	NONE	NONE
Debris	scalar	*Visual	NONE	NONE	NONE	NONE
Sand/Dirt	scalar	*Visual	NONE	NONE	NONE	NONE
Appearance	scalar	*Visual	NORML	NORML	NORML	NORML
Odor	scalar	*Visual	NORML	NORML	NORML	NORML
Emulsified Water	scalar	*Visual	>0.1	NEG	NEG	NEG
Free Water	scalar	*Visual		NEG	NEG	NEG
		ing a the a al	line it //s s s s		la la tanun d	la i ata muQ
FLUID PROPE	RHES	method	limit/base	current	history1	history2
Visc @ 100°C	cSt	ASTM D445	15.1	13.5	14.0	13.7
GRAPHS						

Ferrous Alloys





Contact/Location: GFL823,834,836,837,840 - Loyce Stewart - GFL836