

OIL ANALYSIS REPORT

Sample Rating Trend



Machine Id

429068

Diesel Engine

Fluid PETRO CANADA DURON SHP 15W40 (--- GAL)

DIAGNOSIS

Recommendation

Resample at the next service interval to monitor.

Wear

All component wear rates are normal.

Contamination

There is no indication of any contamination in the oil.

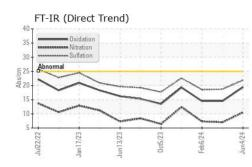
Fluid Condition

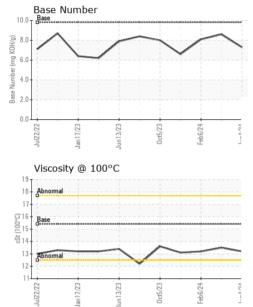
The BN result indicates that there is suitable alkalinity remaining in the oil. The condition of the oil is suitable for further service.

SAMPLE INFORI	MATION	method	limit/base	current	history1	history2
Sample Number		Client Info		GFL0121227	GFL0116688	GFL0100934
Sample Date		Client Info		04 Jun 2024	14 May 2024	06 Feb 2024
Machine Age	mls	Client Info		0	258029	258029
Oil Age	mls	Client Info		0	253975	9222
Oil Changed		Client Info		N/A	Not Changd	Not Changd
Sample Status				NORMAL	NORMAL	NORMAL
CONTAMINAT	ION	method	limit/base	current	history1	history2
Fuel		WC Method	>2.0	<1.0	<1.0	<1.0
Water		WC Method	>0.2	NEG	NEG	NEG
Glycol		WC Method		NEG	NEG	NEG
WEAR METAL	S	method	limit/base	current	history1	history2
Iron	ppm	ASTM D5185m	>100	8	6	8
Chromium	ppm	ASTM D5185m	>20	<1	0	0
Nickel	ppm	ASTM D5185m	>4	0	0	0
Titanium	ppm	ASTM D5185m		0	0	0
Silver	ppm	ASTM D5185m	>3	0	0	0
Aluminum	ppm	ASTM D5185m	>20	2	1	1
Lead	ppm	ASTM D5185m	>40	<1	0	0
Copper	ppm	ASTM D5185m	>330	0	<1	0
Tin	ppm	ASTM D5185m	>15	<1	<1	0
Vanadium	ppm	ASTM D5185m		0	0	0
Cadmium	ppm	ASTM D5185m		0	0	0
ADDITIVES		method	limit/base	current	history1	history2
Boron	ppm	ASTM D5185m	0	4	4	6
Boron Barium	ppm ppm		0	4 0	4 0	6 0
Barium	ppm	ASTM D5185m ASTM D5185m	0	0	0	0
Barium Molybdenum	ppm ppm	ASTM D5185m ASTM D5185m	0 60	0 59	0 59	0 62
Barium Molybdenum Manganese	ppm ppm ppm	ASTM D5185m ASTM D5185m ASTM D5185m ASTM D5185m	0 60 0	0 59 <1	0 59 <1	0 62 0
Barium Molybdenum Manganese Magnesium	ppm ppm ppm ppm	ASTM D5185m ASTM D5185m ASTM D5185m ASTM D5185m	0 60 0 1010	0 59 <1 957	0 59 <1 894	0 62 0 931
Barium Molybdenum Manganese Magnesium Calcium	ppm ppm ppm ppm ppm	ASTM D5185m ASTM D5185m ASTM D5185m ASTM D5185m ASTM D5185m ASTM D5185m	0 60 0 1010 1070	0 59 <1 957 1167	0 59 <1 894 1005	0 62 0 931 1121
Barium Molybdenum Manganese Magnesium Calcium Phosphorus	ppm ppm ppm ppm ppm ppm	ASTM D5185m ASTM D5185m ASTM D5185m ASTM D5185m ASTM D5185m ASTM D5185m	0 60 0 1010 1070 1150	0 59 <1 957 1167 1068	0 59 <1 894 1005 1031	0 62 0 931 1121 1034
Barium Molybdenum Manganese Magnesium Calcium Phosphorus Zinc	ppm ppm ppm ppm ppm ppm ppm	ASTM D5185m ASTM D5185m ASTM D5185m ASTM D5185m ASTM D5185m ASTM D5185m	0 60 0 1010 1070 1150 1270	0 59 <1 957 1167 1068 1290	0 59 <1 894 1005 1031 1201	0 62 0 931 1121 1034 1304
Barium Molybdenum Manganese Magnesium Calcium Phosphorus Zinc Sulfur	ppm ppm ppm ppm ppm ppm ppm	ASTM D5185m ASTM D5185m ASTM D5185m ASTM D5185m ASTM D5185m ASTM D5185m ASTM D5185m ASTM D5185m	0 60 0 1010 1070 1150 1270 2060	0 59 <1 957 1167 1068 1290 3481	0 59 <1 894 1005 1031 1201 3238	0 62 0 931 1121 1034 1304 3135
Barium Molybdenum Manganese Magnesium Calcium Phosphorus Zinc Sulfur CONTAMINAN	ppm ppm ppm ppm ppm ppm ppm ppm	ASTM D5185m ASTM D5185m ASTM D5185m ASTM D5185m ASTM D5185m ASTM D5185m ASTM D5185m ASTM D5185m	0 60 0 1010 1070 1150 1270 2060	0 59 <1 957 1167 1068 1290 3481 current	0 59 <1 894 1005 1031 1201 3238 history1	0 62 0 931 1121 1034 1304 3135 history2
Barium Molybdenum Manganese Magnesium Calcium Phosphorus Zinc Sulfur CONTAMINAN Silicon	ppm ppm ppm ppm ppm ppm ppm ppm TS	ASTM D5185m ASTM D5185m ASTM D5185m ASTM D5185m ASTM D5185m ASTM D5185m ASTM D5185m ASTM D5185m	0 60 0 1010 1070 1150 1270 2060 Imit/base >25	0 59 <1 957 1167 1068 1290 3481 <u>current</u> 4	0 59 <1 894 1005 1031 1201 3238 history1 2	0 62 0 931 1121 1034 1304 3135 history2 2
Barium Molybdenum Manganese Magnesium Calcium Phosphorus Zinc Sulfur CONTAMINAN Silicon Sodium	ppm ppm ppm ppm ppm ppm ppm ppm TS	ASTM D5185m ASTM D5185m ASTM D5185m ASTM D5185m ASTM D5185m ASTM D5185m ASTM D5185m method ASTM D5185m	0 60 0 1010 1070 1150 1270 2060 Imit/base >25	0 59 <1 957 1167 1068 1290 3481 current 4 5	0 59 <1 894 1005 1031 1201 3238 history1 2 3	0 62 0 931 1121 1034 1304 3135 history2 2 4
Barium Molybdenum Manganese Magnesium Calcium Phosphorus Zinc Sulfur CONTAMINAN Silicon Sodium Potassium	ppm ppm ppm ppm ppm ppm ppm ppm TS	ASTM D5185m ASTM D5185m	0 60 0 1010 1070 1150 1270 2060 limit/base >25 >20	0 59 <1 957 1167 1068 1290 3481 current 4 5 3	0 59 <1 894 1005 1031 1201 3238 history1 2 3 <1	0 62 0 931 1121 1034 1304 3135 history2 2 4 2
Barium Molybdenum Manganese Magnesium Calcium Phosphorus Zinc Sulfur CONTAMINAN Silicon Sodium Potassium INFRA-RED	ppm ppm ppm ppm ppm ppm ppm ppm TS ppm ppm	ASTM D5185m ASTM D5185m	0 60 0 1010 1070 1150 1270 2060 <i>limit/base</i> >25 >20 <i>limit/base</i> >3	0 59 <1 957 1167 1068 1290 3481 current 4 5 3 3	0 59 <1 894 1005 1031 1201 3238 history1 2 3 <1 }	0 62 0 931 1121 1034 1304 3135 history2 2 4 2 4 2 2 history2
Barium Molybdenum Manganese Magnesium Calcium Phosphorus Zinc Sulfur CONTAMINAN Silicon Sodium Potassium INFRA-RED Soot %	ppm ppm ppm ppm ppm ppm ppm ppm ppm ppm	ASTM D5185m ASTM D5185m	0 60 0 1010 1070 1150 1270 2060 <i>limit/base</i> >25 >20 <i>limit/base</i> >3	0 59 <1 957 1167 1068 1290 3481 current 4 5 3 current 0.3	0 59 <1 894 1005 1031 1201 3238 history1 2 3 <1 2 3 <1 history1 0.3	0 62 0 931 1121 1034 1304 3135 history2 2 4 2 4 2 4 2 history2 0.2
Barium Molybdenum Manganese Magnesium Calcium Phosphorus Zinc Sulfur CONTAMINAN Silicon Sodium Potassium INFRA-RED Soot % Nitration	ppm ppm ppm ppm ppm ppm ppm ppm ppm ppm	ASTM D5185m ASTM D5185m	0 60 1010 1070 1150 1270 2060 imit/base >25 >20 imit/base >3 >20	0 59 <1 957 1167 1068 1290 3481 <u>current</u> 4 5 3 3 <u>current</u> 0.3 10.5	0 59 <1 894 1005 1031 1201 3238 history1 2 3 <1 2 3 <1 history1 0.3 7.0	0 62 0 931 1121 1034 1304 3135 history2 2 4 2 4 2 4 2 history2 0.2 7.3
Barium Molybdenum Manganese Magnesium Calcium Phosphorus Zinc Sulfur CONTAMINAN Silicon Sodium Potassium INFRA-RED Soot % Nitration Sulfation	ppm ppm ppm ppm ppm ppm ppm ppm ppm ppm	ASTM D5185m ASTM D5185m	0 60 0 1010 1070 1150 1270 2060 imit/base >25 >20 imit/base >3 >20 >30	0 59 <1 957 1167 1068 1290 3481 <u>current</u> 4 5 3 3 <u>current</u> 0.3 10.5 21.9	0 59 <1 894 1005 1031 1201 3238 history1 2 3 <1 2 3 <1 0.3 7.0 18.7	0 62 0 931 1121 1034 3135 history2 2 4 2 4 2 4 2 history2 0.2 7.3 18.5



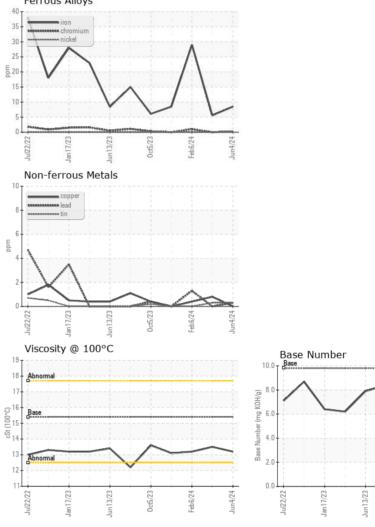
OIL ANALYSIS REPORT

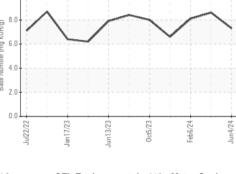


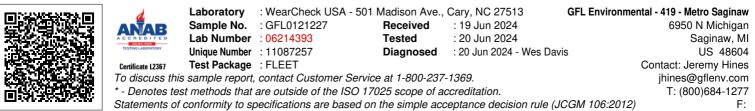


VISUAL		method	limit/base	current	history1	history2
White Metal	scalar	*Visual	NONE	NONE	NONE	NONE
Yellow Metal	scalar	*Visual	NONE	NONE	NONE	NONE
Precipitate	scalar	*Visual	NONE	NONE	NONE	NONE
Silt	scalar	*Visual	NONE	NONE	NONE	NONE
Debris	scalar	*Visual	NONE	NONE	NONE	NONE
Sand/Dirt	scalar	*Visual	NONE	NONE	NONE	NONE
Appearance	scalar	*Visual	NORML	NORML	NORML	NORML
Odor	scalar	*Visual	NORML	NORML	NORML	NORML
Emulsified Water	scalar	*Visual	>0.2	NEG	NEG	NEG
Free Water	scalar	*Visual		NEG	NEG	NEG
FLUID PROPE	RTIES	method	limit/base	current	history1	history2
Visc @ 100°C	cSt	ASTM D445	15.4	13.2	13.5	13.2
GRAPHS						









Report Id: GFL419 [WUSCAR] 06214393 (Generated: 06/21/2024 16:42:33) Rev: 1

Submitted By: Colton Kitts

Page 2 of 2