

OIL ANALYSIS REPORT

Sample Rating Trend

........





Machine Id 429074-27 Component Diesel Engine

PETRO CANADA DURON SHP 15W40 (12 GAL)

N SHP 15W40 (*	12 GAL)	ar2022 Nov20.	22 Feb2023 Mar2023 May	/2023 Jun2023 Sep2023 Jan2024	May2024	
SAMPLE INFOR	RMATION	M method	limit/base	current	history1	history2
Sample Number		Client Info		GFL0118681	GFL0118668	GFL0118733
Sample Date		Client Info		13 Jun 2024	24 May 2024	02 May 2024
Machine Age	hrs	Client Info		13203	13203	220188
Oil Age	hrs	Client Info		600	200	600
Oil Changed		Client Info		Not Changd	Not Changd	Not Changd
Sample Status				NORMAL	NORMAL	NORMAL
CONTAMINA	ΓΙΟΝ	method	limit/base	current	history1	history2
Fuel		WC Method	>3.0	<1.0	<1.0	<1.0
Water		WC Method	>0.2	NEG	NEG	NEG
Glycol		WC Method		NEG	NEG	NEG
WEAR META	LS	method	limit/base	current	history1	history2
Iron	ppm	ASTM D5185m	>120	5	5	2
Chromium	ppm	ASTM D5185m	>20	0	<1	0
Nickel	ppm	ASTM D5185m	>5	0	<1	0
Titanium	ppm	ASTM D5185m	>2	<1	<1	0
Silver	ppm	ASTM D5185m	>2	<1	<1	<1
Aluminum	ppm	ASTM D5185m	>20	1	2	1
Lead	ppm	ASTM D5185m	>40	1	<1	<1
Copper	ppm	ASTM D5185m	>330	<1	<1	0
Tin	ppm	ASTM D5185m	>15	0	<1	<1
Vanadium	ppm	ASTM D5185m		<1	0	0
Cadmium	ppm	ASTM D5185m		0	0	0
ADDITIVES		method	limit/base	current	history1	history2
Boron	ppm	ASTM D5185m	0	0	0	1
Barium	ppm	ASTM D5185m	0	0	<1	0
Molybdenum	ppm	ASTM D5185m	60	61	64	59
Manganese	ppm	ASTM D5185m	0	<1	<1	<1
Magnesium	ppm	ASTM D5185m	1010	1090	1040	956
Calcium	ppm	ASTM D5185m	1070	1222	1134	1031
Phosphorus	ppm	ASTM D5185m	1150	1144	1126	1035
Zinc	ppm	ASTM D5185m	1270	1455	1292	1252
Sulfur	ppm	ASTM D5185m	2060	3794	3309	3540
CONTAMINA	NTS	method	limit/base	current	history1	history2
Silicon	ppm	ASTM D5185m	>25	4	4	3
Sodium	ppm	ASTM D5185m		4	3	2
Potassium	ppm	ASTM D5185m	>20	2	2	2
INFRA-RED		method	limit/base	current	history1	history2
Soot %	%	*ASTM D7844	>4	0.2	0.2	0.2
Nitration	Abs/cm	*ASTM D7624	>20	7.8	7.2	6.7
Sulfation	Abs/.1mm	*ASTM D7415	>30	19.2	19.3	18.8
FLUID DEGRA		M method	limit/base	current	history1	history2
Oxidation	Abs/.1mm	*ASTM D7414	>25	15.4	15.3	15.0
Base Number (BN)	mg KOH/g	ASTM D2896	9.8	7.8	8.4	8.7

DIAGNOSIS

Recommendation

Resample at the next service interval to monitor.

Wear

All component wear rates are normal.

Contamination

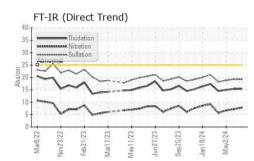
There is no indication of any contamination in the oil.

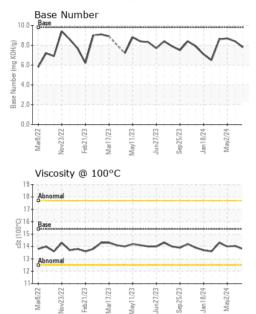
Fluid Condition

The BN result indicates that there is suitable alkalinity remaining in the oil. The condition of the oil is suitable for further service.



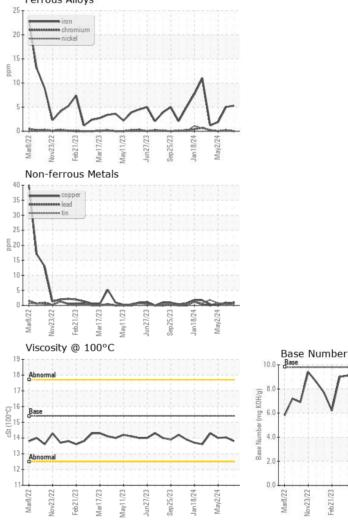
OIL ANALYSIS REPORT





VISUAL		method	limit/base	current	history1	history2
White Metal	scalar	*Visual	NONE	NONE	NONE	NONE
Yellow Metal	scalar	*Visual	NONE	NONE	NONE	NONE
Precipitate	scalar	*Visual	NONE	NONE	NONE	NONE
Silt	scalar	*Visual	NONE	NONE	NONE	NONE
Debris	scalar	*Visual	NONE	NONE	NONE	NONE
Sand/Dirt	scalar	*Visual	NONE	NONE	NONE	NONE
Appearance	scalar	*Visual	NORML	NORML	NORML	NORML
Odor	scalar	*Visual	NORML	NORML	NORML	NORML
Emulsified Water	scalar	*Visual	>0.2	NEG	NEG	NEG
Free Water	scalar	*Visual		NEG	NEG	NEG
FLUID PROPE	RTIES	method	limit/base	current	history1	history2
Visc @ 100°C	cSt	ASTM D445	15.4	13.8	14.04	14.0
GRAPHS						

Ferrous Alloys



: WearCheck USA - 501 Madison Ave., Cary, NC 27513 GFL Environmental - 166 - Phenix City : GFL0118681 Received : 20 Jun 2024 18 Old Brickyard Rd Tested : 21 Jun 2024 Phenix City, AL Diagnosed : 21 Jun 2024 - Wes Davis US 36869 Contact: DEAN PEACE JR To discuss this sample report, contact Customer Service at 1-800-237-1369. dean.peace@gflenv.com * - Denotes test methods that are outside of the ISO 17025 scope of accreditation. T: F:

Statements of conformity to specifications are based on the simple acceptance decision rule (JCGM 106:2012)

Certificate 12367

Laboratory

Sample No.

Lab Number : 06215679

Unique Number : 11088543

Test Package : FLEET

Submitted By: DARRIN WRIGHT

Page 2 of 2

Jan 18/24 May2/24

un27/23

Sen75/73

May11/23

Mar17/23