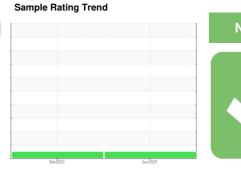


OIL ANALYSIS REPORT

(51470Z) Walgreens - Tractor [Walgreens - Tractor] 136A63317

Diesel Engine

PETRO CANADA DURON SHP 10W30 (11 GAL)





DIAGNOSIS

Recommendation

Resample at the next service interval to monitor.

All component wear rates are normal.

Contamination

There is no indication of any contamination in the

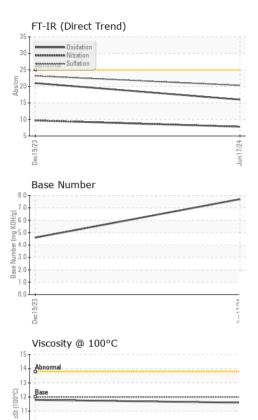
Fluid Condition

The BN result indicates that there is suitable alkalinity remaining in the oil. The condition of the oil is suitable for further service.

Sample Number Client Info PCA0121312 PCA0106516	tory2
Sample Date	
Sample Date	
Machine Age mls Client Info 218480 140253 Oil Age mls Client Info 30000 60000 Oil Changed Client Info Changed Changed Changed Sample Status NORMAL NORMAL CONTAMINATION method limit/base current history1 his Fuel WC Method >5 <1.0 <1.0 Water WC Method NEG NEG Glycol WC Method NEG NEG NEG WEAR METALS method limit/base current history1 his Iron ppm ASTM D5185m >5 2 3 Nickel ppm ASTM D5185m >5 2 3 Nickel ppm ASTM D5185m >2 <1 <1 Titanium ppm ASTM D5185m >30 6 17 Aluminum ppm ASTM D5185m >30 6 17 Lead ppm ASTM D5185m >30 6 17 Capper ppm ASTM D5185m >150 8 43 Tin ppm ASTM D5185m >5 <1 <1 Cadmium ppm ASTM D5185m >10 0 ADDITIVES method limit/base current history1 his Boron ppm ASTM D5185m >1 0 ADDITIVES method limit/base current history1 his Barium ppm ASTM D5185m >0 0 0 ADDITIVES method limit/base current history1 his ADDITIVES method limit/base current history1 his	
Oil Changed Sample Status Client Info Changed NORMAL Changed NORMAL	
Sample Status	
CONTAMINATION method limit/base current history1 his Fuel WC Method >5 <1.0	
Fuel WC Method S	
Water WC Method NEG NEG	tory2
Color	
WEAR METALS method limit/base current history1 his Iron ppm ASTM D5185m >80 15 43	
Iron	
Chromium ppm ASTM D5185m >5 2 3	tory2
Nickel ppm ASTM D5185m >2 <1 <1	
Titanium ppm ASTM D5185m <1 0	
Silver	
Aluminum ppm ASTM D5185m >30 6 17 Lead ppm ASTM D5185m >30 2 0 Copper ppm ASTM D5185m >150 8 43 Tin ppm ASTM D5185m >5 <1	
Lead ppm ASTM D5185m >30 2 0	
Copper ppm ASTM D5185m >150 8 43 Tin ppm ASTM D5185m >5 <1	
Tin ppm ASTM D5185m >5 <1 <1 Vanadium ppm ASTM D5185m <1 0 Cadmium ppm ASTM D5185m <1 0 ADDITIVES method limit/base current history1 his Boron ppm ASTM D5185m 2 <1 4 Barium ppm ASTM D5185m 0 0 0 Molybdenum ppm ASTM D5185m 50 60 119 Manganese ppm ASTM D5185m 95 977 884 Magnesium ppm ASTM D5185m 950 977 884 Calcium ppm ASTM D5185m 1050 1164 1076 Phosphorus ppm ASTM D5185m 995 1058 829 Zinc ppm ASTM D5185m 2600 3431 2194	
Vanadium ppm ASTM D5185m <1 0 Cadmium ppm ASTM D5185m <1 0 ADDITIVES method limit/base current history1 his Boron ppm ASTM D5185m 2 <1	
Cadmium ppm ASTM D5185m <1 0 ADDITIVES method limit/base current history1 his Boron ppm ASTM D5185m 2 <1	
ADDITIVES	
Boron ppm ASTM D5185m 2 <1	
Barium ppm ASTM D5185m 0 0 0 Molybdenum ppm ASTM D5185m 50 60 119 Manganese ppm ASTM D5185m 0 <1	tory2
Molybdenum ppm ASTM D5185m 50 60 119 Manganese ppm ASTM D5185m 0 <1 <1 Magnesium ppm ASTM D5185m 950 977 884 Calcium ppm ASTM D5185m 1050 1164 1076 Phosphorus ppm ASTM D5185m 995 1058 829 Zinc ppm ASTM D5185m 1180 1340 1113 Sulfur ppm ASTM D5185m 2600 3431 2194 CONTAMINANTS method limit/base current history1 his Silicon ppm ASTM D5185m >20 5 7 Sodium ppm ASTM D5185m 20 13 61 Potassium ppm ASTM D5185m >20 13 61	
Manganese ppm ASTM D5185m 0 <1 <1 Magnesium ppm ASTM D5185m 950 977 884 Calcium ppm ASTM D5185m 1050 1164 1076 Phosphorus ppm ASTM D5185m 995 1058 829 Zinc ppm ASTM D5185m 1180 1340 1113 Sulfur ppm ASTM D5185m 2600 3431 2194 CONTAMINANTS method limit/base current history1 his Silicon ppm ASTM D5185m >20 5 7 Sodium ppm ASTM D5185m 1 0 Potassium ppm ASTM D5185m >20 13 61	
Magnesium ppm ASTM D5185m 950 977 884 Calcium ppm ASTM D5185m 1050 1164 1076 Phosphorus ppm ASTM D5185m 995 1058 829 Zinc ppm ASTM D5185m 1180 1340 1113 Sulfur ppm ASTM D5185m 2600 3431 2194 CONTAMINANTS method limit/base current history1 his Silicon ppm ASTM D5185m >20 5 7 Sodium ppm ASTM D5185m 1 0 Potassium ppm ASTM D5185m >20 13 61	
Calcium ppm ASTM D5185m 1050 1164 1076 Phosphorus ppm ASTM D5185m 995 1058 829 Zinc ppm ASTM D5185m 1180 1340 1113 Sulfur ppm ASTM D5185m 2600 3431 2194 CONTAMINANTS method limit/base current history1 his Silicon ppm ASTM D5185m >20 5 7 Sodium ppm ASTM D5185m 1 0 Potassium ppm ASTM D5185m >20 13 61	
Phosphorus ppm ASTM D5185m 995 1058 829 Zinc ppm ASTM D5185m 1180 1340 1113 Sulfur ppm ASTM D5185m 2600 3431 2194 CONTAMINANTS method limit/base current history1 his Silicon ppm ASTM D5185m >20 5 7 Sodium ppm ASTM D5185m 1 0 Potassium ppm ASTM D5185m >20 13 61	
Zinc ppm ASTM D5185m 1180 1340 1113 Sulfur ppm ASTM D5185m 2600 3431 2194 CONTAMINANTS method limit/base current history1 his Silicon ppm ASTM D5185m >20 5 7 Sodium ppm ASTM D5185m 1 0 Potassium ppm ASTM D5185m >20 13 61	
Sulfur ppm ASTM D5185m 2600 3431 2194 CONTAMINANTS method limit/base current history1 his Silicon ppm ASTM D5185m >20 5 7 Sodium ppm ASTM D5185m 1 0 Potassium ppm ASTM D5185m >20 13 61	
CONTAMINANTS method limit/base current history1 his Silicon ppm ASTM D5185m >20 5 7 Sodium ppm ASTM D5185m 1 0 Potassium ppm ASTM D5185m >20 13 61	
Silicon ppm ASTM D5185m >20 5 7 Sodium ppm ASTM D5185m 1 0 Potassium ppm ASTM D5185m >20 13 61	
Sodium ppm ASTM D5185m 1 0 Potassium ppm ASTM D5185m >20 13 61	tory2
Potassium ppm ASTM D5185m >20 13 61	
ii	
INFRA-RED method limit/base current history1 his	
,	tory2
Soot %	
Nitration Abs/cm *ASTM D7624 >20 7.8 9.7	
Sulfation Abs/.1mm *ASTM D7415 >30 20.3 23.2	
FLUID DEGRADATION method limit/base current history1 his	tory2
Oxidation	
Oxidation Abs/.1mm *ASTM D7414 > 25 16.0 21.0	

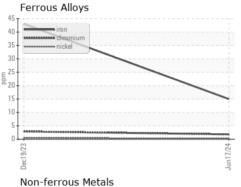


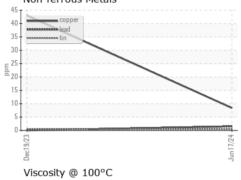
OIL ANALYSIS REPORT

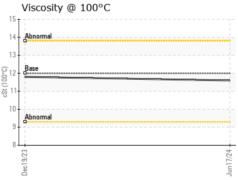


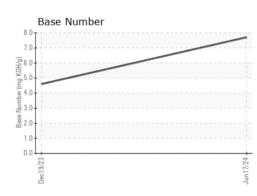
VISUAL		method	limit/base	current	history1	history2
White Metal	scalar	*Visual	NONE	NONE	NONE	
Yellow Metal	scalar	*Visual	NONE	NONE	NONE	
Precipitate	scalar	*Visual	NONE	NONE	NONE	
Silt	scalar	*Visual	NONE	NONE	NONE	
Debris	scalar	*Visual	NONE	NONE	NONE	
Sand/Dirt	scalar	*Visual	NONE	NONE	NONE	
Appearance	scalar	*Visual	NORML	NORML	NORML	
Odor	scalar	*Visual	NORML	NORML	NORML	
Emulsified Water	scalar	*Visual	>0.2	NEG	NEG	
Free Water	scalar	*Visual		NEG	NEG	

FLUID PROP	ERIIES	method	ilmit/base	current	nistory i	nistory2
Visc @ 100°C	cSt	ASTM D445	12.00	11.6	11.8	













Laboratory Sample No.

Lab Number : 06219056 Unique Number : 11097253

: PCA0121312

: WearCheck USA - 501 Madison Ave., Cary, NC 27513 Received : 24 Jun 2024 **Tested** : 25 Jun 2024

Diagnosed : 25 Jun 2024 - Wes Davis

Transervice - Shop 1369 - Berkeley-Waxahachie 710 Ovilla Road Waxahachie, TX US 75167

Contact: Robert Beal rbeal@transervice.com T: (972)923-9928

Test Package : FLEET Certificate 12367 To discuss this sample report, contact Customer Service at 1-800-237-1369.

* - Denotes test methods that are outside of the ISO 17025 scope of accreditation. Statements of conformity to specifications are based on the simple acceptance decision rule (JCGM 106:2012)

F: (972)923-9919