

OIL ANALYSIS REPORT

Sample Rating Trend



Area (THG7558) 733030

Component Natural Gas Engine

Fluid

PETRO CANADA DURON GEO LD 15W40 (--- GAL)

DIAGNOSIS

Recommendation

Resample at the next service interval to monitor.

Wear

All component wear rates are normal.

Contamination

There is no indication of any contamination in the oil.

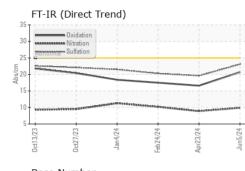
Fluid Condition

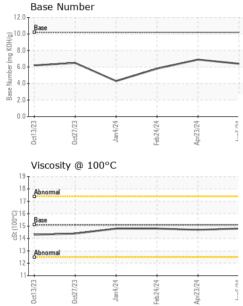
The BN result indicates that there is suitable alkalinity remaining in the oil. The condition of the oil is suitable for further service.

SAMPLE INFORM	MATION	method	limit/base	current	history1	history2
Sample Number		Client Info		GFL0125232	GFL0117738	GFL0114492
Sample Date		Client Info		05 Jun 2024	23 Apr 2024	24 Feb 2024
Machine Age	hrs	Client Info		2415	22928	1546
Oil Age	hrs	Client Info		1172	0	1546
Oil Changed		Client Info		Not Changd	Not Changd	Not Changd
Sample Status				NORMAL	NORMAL	NORMAL
CONTAMINATI	ION	method	limit/base	current	history1	history2
Water		WC Method	>0.1	NEG	NEG	NEG
WEAR METALS	S	method	limit/base	current	history1	history2
Iron	ppm	ASTM D5185m	>50	14	8	10
Chromium	ppm	ASTM D5185m	>4	<1	<1	0
Nickel	ppm	ASTM D5185m	>2	<1	<1	<1
Titanium	ppm	ASTM D5185m		1	<1	0
Silver	ppm	ASTM D5185m	>3	<1	0	0
Aluminum	ppm	ASTM D5185m	>9	3	2	1
Lead	ppm	ASTM D5185m	>30	0	<1	0
Copper	ppm	ASTM D5185m	>35	3	1	1
Tin	ppm	ASTM D5185m	>4	<1	<1	0
Vanadium	ppm	ASTM D5185m		<1	<1	0
Cadmium	ppm	ASTM D5185m		0	<1	0
ADDITIVES		method	limit/base		history1	history2
Boron	ppm	ASTM D5185m	50	14	26	11
Barium	ppm	ASTM D5185m	5	0	1	0
Molybdenum	ppm	ASTM D5185m	50	49	50	54
Manganese	ppm	ASTM D5185m	0	3	<1	<1
Magnesium	ppm	ASTM D5185m	560	646	537	675
Calcium	ppm	ASTM D5185m	1510	1674	1514	1879
Phosphorus	ppm	ASTM D5185m	780	761	733	929
Zinc	ppm	ASTM D5185m	870	1007	902	1180
Sulfur	ppm	ASTM D5185m	2040	2966	2497	3079
CONTAMINAN	TS	method	limit/base		history1	history2
Silicon	ppm	ASTM D5185m	>+100	9	5	4
Sodium	ppm	ASTM D5185m		6	7	5
Potassium	ppm	ASTM D5185m	>20	7	3	2
INFRA-RED		method	limit/base	current	history1	history2
Soot %	%	*ASTM D7844		0	0.1	0
Nitration	Abs/cm	*ASTM D7624	>20	9.9	8.9	10.2
Sulfation	Abs/.1mm	*ASTM D7415	>30	23.1	19.6	20.3
FLUID DEGRAD	DATION	method	limit/base	current	history1	history2
Oxidation	Abs/.1mm	*ASTM D7414	>25	20.7	16.6	17.5
Base Number (BN)	mg KOH/g	ASTM D2896	10.2	6.4	6.9	5.8

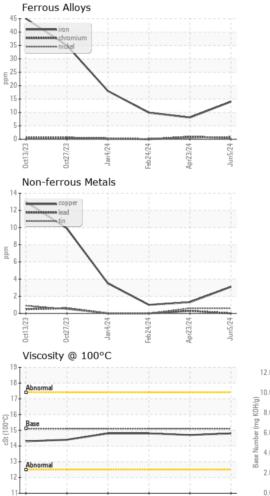


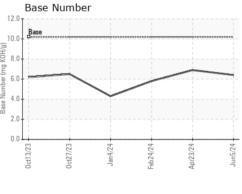
OIL ANALYSIS REPORT

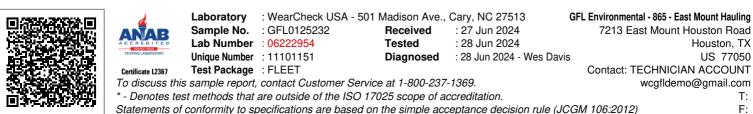




VISUAL		method	limit/base	current	history1	history2
White Metal	scalar	*Visual	NONE	NONE	NONE	NONE
Yellow Metal	scalar	*Visual	NONE	NONE	NONE	NONE
Precipitate	scalar	*Visual	NONE	NONE	NONE	NONE
Silt	scalar	*Visual	NONE	NONE	NONE	NONE
Debris	scalar	*Visual	NONE	NONE	LIGHT	NONE
Sand/Dirt	scalar	*Visual	NONE	NONE	NONE	NONE
Appearance	scalar	*Visual	NORML	NORML	NORML	NORML
Odor	scalar	*Visual	NORML	NORML	NORML	NORML
Emulsified Water	scalar	*Visual	>0.1	NEG	NEG	NEG
Free Water	scalar	*Visual		NEG	NEG	NEG
FLUID PROPE	RTIES	method	limit/base	current	history1	history2
Visc @ 100°C	cSt	ASTM D445	15.1	14.8	14.7	14.8
GRAPHS						







Jan4/24

Feb24/24

Apr23/24 .

Jun5/24 -

Statements of conformity to specifications are based on the simple acceptance decision rule (JCGM 106:2012)

0ct13/23

0ct27/23

Report Id: GFL865 [WUSCAR] 06222954 (Generated: 06/28/2024 16:19:57) Rev: 1

Submitted By: TECHNICIAN ACCOUNT

Page 2 of 2