

OIL ANALYSIS REPORT

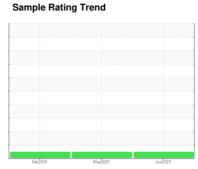


Rear load single streaam

Component

1 Diesel Engine
Fluid

Fluid MOBIL 15W40 (6 GAL)





DIAGNOSIS

Recommendation

Resample at the next service interval to monitor.

Wear

All component wear rates are normal.

Contamination

There is no indication of any contamination in the oil

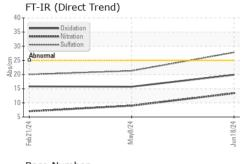
Fluid Condition

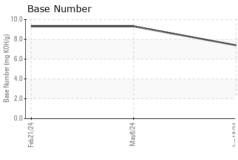
The BN result indicates that there is suitable alkalinity remaining in the oil. The condition of the oil is suitable for further service.

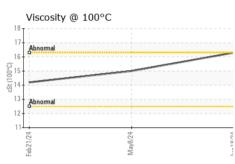
)		Fei	b2024	May2024 Jun2	124	
SAMPLE INFOR	RMATION	method	limit/base	current	history1	history2
Sample Number		Client Info		GFL0120441	GFL0120451	GFL0108614
Sample Date		Client Info		18 Jun 2024	08 May 2024	21 Feb 2024
Machine Age	hrs	Client Info		1473	1034	1034
Oil Age	hrs	Client Info		500	1034	500
Oil Changed		Client Info		Changed	Not Changd	Changed
Sample Status				NORMAL	NORMAL	NORMAL
CONTAMINA	TION	method	limit/base	current	history1	history2
Fuel		WC Method	>3.0	<1.0	<1.0	<1.0
Water		WC Method	>0.2	NEG	NEG	NEG
Glycol		WC Method		NEG	NEG	NEG
WEAR METAI	LS	method	limit/base	current	history1	history2
Iron	ppm	ASTM D5185m	>130	28	13	<1
Chromium	ppm	ASTM D5185m	>10	1	<1	0
Nickel	ppm	ASTM D5185m	>4	0	0	0
Titanium	ppm	ASTM D5185m	>2	<1	<1	0
Silver	ppm	ASTM D5185m	>2	0	<1	0
Aluminum	ppm	ASTM D5185m	>20	5	3	1
Lead	ppm	ASTM D5185m	>20	0	<1	0
Copper	ppm	ASTM D5185m	>125	1	<1	0
Tin	ppm	ASTM D5185m	>4	0	1	0
Vanadium	ppm	ASTM D5185m		<1	<1	0
Cadmium	ppm	ASTM D5185m		0	<1	0
ADDITIVES		method	limit/base	current	history1	history2
Boron	ppm	ASTM D5185m		11	10	39
Barium	ppm	ASTM D5185m		0	0	1
Molybdenum	ppm	ASTM D5185m		71	64	47
Manganese	ppm	ASTM D5185m		<1	<1	0
Magnesium	ppm	ASTM D5185m		1125	1024	663
Calcium	ppm	ASTM D5185m		1508	1334	1314
Phosphorus	ppm	ASTM D5185m		1246	1147	1004
Zinc	ppm	ASTM D5185m		1561	1435	1155
Sulfur	ppm	ASTM D5185m		4113	4053	2696
CONTAMINA	NTS	method	limit/base	current	history1	history2
Silicon	ppm	ASTM D5185m	>25	6	5	4
Sodium	ppm	ASTM D5185m	>118	7	6	<1
Potassium	ppm	ASTM D5185m	>20	2	2	0
INFRA-RED		method	limit/base	current	history1	history2
Soot %	%	*ASTM D7844	>6	3.7	1.7	0.6
Nitration	Abs/cm	*ASTM D7624	>20	13.4	9.0	7.0
Sulfation	Abs/.1mm	*ASTM D7415	>30	27.8	21.3	20.0
FLUID DEGRA	DATION	method	limit/base	current	history1	history2
Oxidation	Abs/.1mm	*ASTM D7414	>25	19.9	15.7	15.8
Base Number (BN)	mg KOH/g			7.4	9.3	9.3
	0					



OIL ANALYSIS REPORT



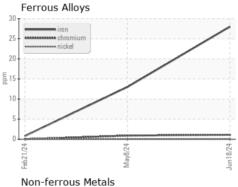


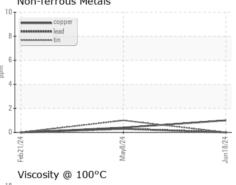


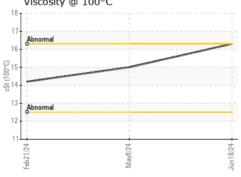
VISUAL		method	limit/base	current	history1	history2
White Metal	scalar	*Visual	NONE	NONE	NONE	NONE
Yellow Metal	scalar	*Visual	NONE	NONE	NONE	NONE
Precipitate	scalar	*Visual	NONE	NONE	NONE	NONE
Silt	scalar	*Visual	NONE	NONE	NONE	NONE
Debris	scalar	*Visual	NONE	NONE	NONE	NONE
Sand/Dirt	scalar	*Visual	NONE	NONE	NONE	NONE
Appearance	scalar	*Visual	NORML	NORML	NORML	NORML
Odor	scalar	*Visual	NORML	NORML	NORML	NORML
Emulsified Water	scalar	*Visual	>0.2	NEG	NEG	NEG
Free Water	scalar	*Visual		NEG	NEG	NEG

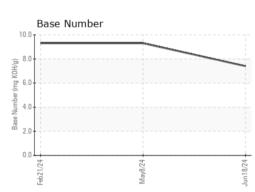
FLUID PROP	EHILO	method		riistory i	nistoryz
Visc @ 100°C	cSt	ASTM D445	16.3	15.0	14.2

GRAPHS













Laboratory Sample No.

: GFL0120441 Lab Number : 06223220 Unique Number : 11101417

: WearCheck USA - 501 Madison Ave., Cary, NC 27513 Received : 28 Jun 2024 **Tested** : 28 Jun 2024 Diagnosed

: 30 Jun 2024 - Don Baldridge

GFL Environmental - 904B - Menomonie 1706 MIDWAY RD MENOMONIE, WI

US 54751

Contact: ANDY KANE

Test Package : FLEET Certificate 12367 To discuss this sample report, contact Customer Service at 1-800-237-1369.

* - Denotes test methods that are outside of the ISO 17025 scope of accreditation. Statements of conformity to specifications are based on the simple acceptance decision rule (JCGM 106:2012) T: (715)202-3420