

OIL ANALYSIS REPORT

(14247Z) Walgreens - Tractor [Walgreens - Tractor] 136A61446

Diesel Engine

Fluic PETRO CANADA DURON SHP 10W30 (11 GAL)

DIAGNOSIS

Recommendation

Resample at the next service interval to monitor.

Wear

Area

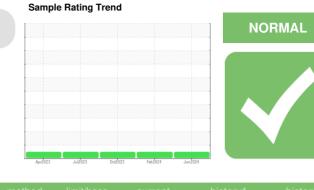
All component wear rates are normal.

Contamination

There is no indication of any contamination in the oil.

Fluid Condition

The BN result indicates that there is suitable alkalinity remaining in the oil. The condition of the oil is suitable for further service.



SAMPLE INFORI	MATION	method	limit/base	current	history1	history2
Sample Number		Client Info		PCA0123074	PCA0110609	PCA0093472
Sample Date		Client Info		17 Jun 2024	27 Feb 2024	25 Oct 2023
Machine Age	mls	Client Info		299433	271835	245407
Oil Age	mls	Client Info		27598	0	30262
Oil Changed		Client Info		Changed	Changed	Changed
Sample Status				NORMAL	NORMAL	NORMAL
CONTAMINAT	ION	method	limit/base	current	history1	history2
Fuel		WC Method	>2.0	<1.0	<1.0	<1.0
Water		WC Method	>0.2	NEG	NEG	NEG
Glycol		WC Method		NEG	NEG	NEG
WEAR METAL	S	method	limit/base	current	history1	history2
Iron	ppm	ASTM D5185m	>100	19	12	15
Chromium	ppm	ASTM D5185m	>20	2	<1	1
Nickel	ppm	ASTM D5185m	>20	ء <1	0	0
Titanium		ASTM D5185m	>4	14	1	7
Silver	ppm	ASTM D5185m	>3	14 <1	0	0
Aluminum	ppm	ASTM D5185m	>20	3	2	4
Lead	ppm					
	ppm	ASTM D5185m	>40	3	<1	5 1
Copper	ppm	ASTM D5185m		1	<1	
Tin	ppm	ASTM D5185m	>15	<1	0	<1
Vanadium	ppm	ASTM D5185m		<1	0	<1
Cadmium	ppm	ASTM D5185m		<1	0	0
ADDITIVES		method	limit/base	current	history1	history2
Boron	ppm	ASTM D5185m	2	10	6	9
Barium	ppm	ASTM D5185m	0	0	0	0
Molybdenum	ppm	ASTM D5185m	50	51	53	56
Manganese	ppm	ASTM D5185m	0	<1	0	<1
Magnesium	ppm	ASTM D5185m	950	869	864	917
Calcium	ppm	ASTM D5185m	1050	1270	1078	1194
Phosphorus	ppm	ASTM D5185m	995	1132	883	981
Zinc	ppm	ASTM D5185m	1180	1296	1056	1279
Sulfur	ppm	ASTM D5185m	2600	3284	3132	3201
CONTAMINAN	TS	method	limit/base	current	history1	history2
Silicon	ppm	ASTM D5185m	>25	6	3	5
Sodium	ppm	ASTM D5185m		2	1	2
Potassium	ppm	ASTM D5185m	>20	6	3	8
INFRA-RED		method	limit/base	current	history1	history2
Soot %	%	*ASTM D7844	>3	0.5	0.4	0.4
Nitration	Abs/cm	*ASTM D7624	>20	10.1	9.2	9.7
Sulfation	Abs/.1mm	*ASTM D7415	>30	22.0	19.4	21.1
FLUID DEGRADATION method limit/base current history1 history2						
Oxidation	Abs/.1mm	*ASTM D7414	>25	18.0	15.9	17.0
Base Number (BN)	mg KOH/g	ASTM D2896		6.3	6.9	6.2
. /	J J					



1.0

0.0

15 14 13 cSt (100°C) Ba

> 8 Apr10/23

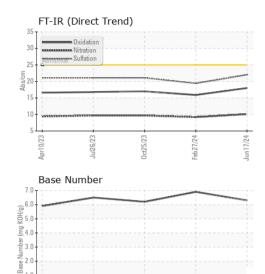
nr1

Abnorma

Viscosity @ 100°C

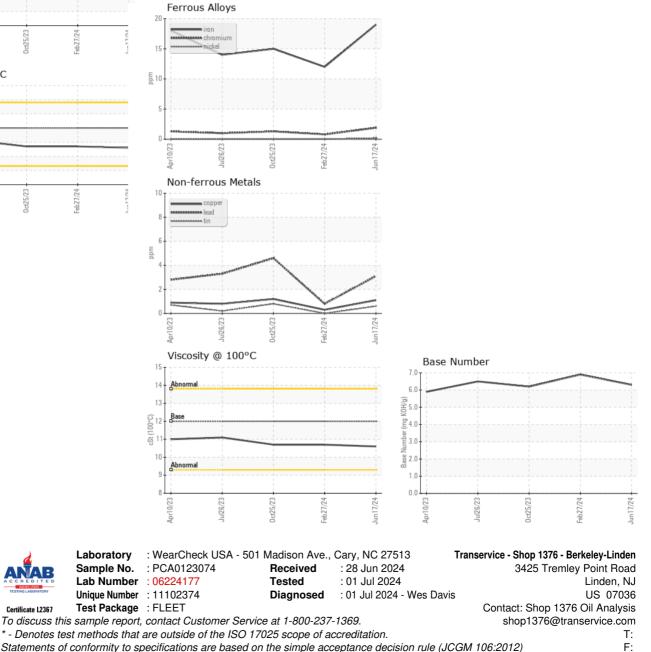
ul26/23

OIL ANALYSIS REPORT



M2C/23

VISUAL		method	limit/base	current	history1	history2
White Metal	scalar	*Visual	NONE	NONE	NONE	NONE
Yellow Metal	scalar	*Visual	NONE	NONE	NONE	NONE
Precipitate	scalar	*Visual	NONE	NONE	NONE	NONE
Silt	scalar	*Visual	NONE	NONE	NONE	NONE
Debris	scalar	*Visual	NONE	NONE	NONE	NONE
Sand/Dirt	scalar	*Visual	NONE	NONE	NONE	NONE
Appearance	scalar	*Visual	NORML	NORML	NORML	NORML
Odor	scalar	*Visual	NORML	NORML	NORML	NORML
Emulsified Water	scalar	*Visual	>0.2	NEG	NEG	NEG
Free Water	scalar	*Visual		NEG	NEG	NEG
FLUID PROPE	RTIES	method	limit/base	current	history1	history2
Visc @ 100°C	cSt	ASTM D445	12.00	10.6	10.7	10.7
GRAPHS						



Statements of conformity to specifications are based on the simple acceptance decision rule (JCGM 106:2012) Report Id: TSV1376 [WUSCAR] 06224177 (Generated: 07/01/2024 16:06:31) Rev: 1

Certificate 12367