

# **OIL ANALYSIS REPORT**

and a second last

## NORMAL

# (YA117964) 2576

Diesel Engine

Fluic PETRO CANADA DURON SHP 15W40 (40 GAL)

### DIAGNOSIS

#### Recommendation

Resample at the next service interval to monitor.

#### Wear

Area

All component wear rates are normal.

#### Contamination

There is no indication of any contamination in the oil.

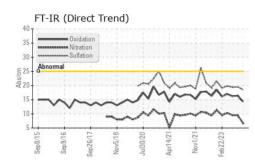
### Fluid Condition

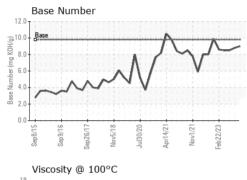
The BN result indicates that there is suitable alkalinity remaining in the oil. The condition of the oil is suitable for further service.

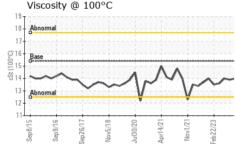
SAMPLE INFORI	MATION	method	limit/base	current	history1	history2
Sample Number		Client Info		GFL0123343	GFL0082417	GFL0082495
Sample Date		Client Info		27 Jun 2024	14 Nov 2023	28 Aug 2023
Machine Age	mls	Client Info		209925	209925	18430
Oil Age	mls	Client Info		0	209925	582
Oil Changed		Client Info		N/A	Changed	Changed
Sample Status				NORMAL	NORMAL	NORMAL
CONTAMINAT	ION	method	limit/base	current	history1	history2
Fuel		WC Method	>5	<1.0	<1.0	<1.0
Water		WC Method	>0.2	NEG	NEG	NEG
Glycol		WC Method		NEG	NEG	NEG
WEAR METAL	S	method	limit/base	current	history1	history2
Iron	ppm	ASTM D5185m	>100	7	14	16
Chromium	ppm	ASTM D5185m	>20	<1	<1	1
Nickel	ppm	ASTM D5185m	>4	0	0	<1
Titanium	ppm	ASTM D5185m		0	0	<1
Silver	ppm	ASTM D5185m	>3	0	0	0
Aluminum	ppm	ASTM D5185m	>20	3	5	5
Lead	ppm	ASTM D5185m	>40	0	0	1
Copper	ppm	ASTM D5185m	>330	<1	6	6
Tin	ppm	ASTM D5185m	>15	0	0	1
Vanadium	ppm	ASTM D5185m		0	<1	0
Cadmium	ppm	ASTM D5185m		0	0	<1
ADDITIVES		method	limit/base	current	history1	history2
Boron			0	-	0	0
DOIOII	ppm	ASTM D5185m	0	9	0	0
Barium	ppm ppm	ASTM D5185m ASTM D5185m		9 0	0	44
Barium Molybdenum Manganese	ppm	ASTM D5185m	0	0	0	44
Barium Molybdenum	ppm ppm	ASTM D5185m ASTM D5185m	0 60	0 55	0 63	44 57
Barium Molybdenum Manganese	ppm ppm ppm	ASTM D5185m ASTM D5185m ASTM D5185m	0 60 0	0 55 0	0 63 <1	44 57 1
Barium Molybdenum Manganese Magnesium	ppm ppm ppm ppm	ASTM D5185m ASTM D5185m ASTM D5185m ASTM D5185m	0 60 0 1010	0 55 0 884	0 63 <1 1023	44 57 1 907
Barium Molybdenum Manganese Magnesium Calcium	ppm ppm ppm ppm ppm	ASTM D5185m ASTM D5185m ASTM D5185m ASTM D5185m ASTM D5185m	0 60 0 1010 1070	0 55 0 884 1127	0 63 <1 1023 1067	44 57 1 907 979
Barium Molybdenum Manganese Magnesium Calcium Phosphorus	ppm ppm ppm ppm ppm ppm	ASTM D5185m ASTM D5185m ASTM D5185m ASTM D5185m ASTM D5185m ASTM D5185m	0 60 0 1010 1070 1150	0 55 0 884 1127 1007	0 63 <1 1023 1067 1039	44 57 1 907 979 948
Barium Molybdenum Manganese Magnesium Calcium Phosphorus Zinc	ppm ppm ppm ppm ppm ppm ppm	ASTM D5185m ASTM D5185m ASTM D5185m ASTM D5185m ASTM D5185m ASTM D5185m	0 60 0 1010 1070 1150 1270	0 55 0 884 1127 1007 1246	0 63 <1 1023 1067 1039 1266	44 57 1 907 979 948 1161
Barium Molybdenum Manganese Magnesium Calcium Phosphorus Zinc Sulfur	ppm ppm ppm ppm ppm ppm ppm	ASTM D5185m ASTM D5185m ASTM D5185m ASTM D5185m ASTM D5185m ASTM D5185m ASTM D5185m ASTM D5185m	0 60 0 1010 1070 1150 1270 2060	0 55 0 884 1127 1007 1246 2871	0 63 <1 1023 1067 1039 1266 3048 <u>history1</u> 4	44 57 1 907 979 948 1161 3220 history2 6
Barium Molybdenum Manganese Magnesium Calcium Phosphorus Zinc Sulfur CONTAMINAN	ppm ppm ppm ppm ppm ppm ppm ppm	ASTM D5185m ASTM D5185m ASTM D5185m ASTM D5185m ASTM D5185m ASTM D5185m ASTM D5185m ASTM D5185m	0 60 0 1010 1070 1150 1270 2060	0 55 0 884 1127 1007 1246 2871 current	0 63 <1 1023 1067 1039 1266 3048 history1	44 57 1 907 979 948 1161 3220 history2
Barium Molybdenum Manganese Magnesium Calcium Phosphorus Zinc Sulfur CONTAMINAN Silicon	ppm ppm ppm ppm ppm ppm ppm ppm TS	ASTM D5185m ASTM D5185m ASTM D5185m ASTM D5185m ASTM D5185m ASTM D5185m ASTM D5185m ASTM D5185m	0 60 0 1010 1070 1150 1270 2060	0 55 0 884 1127 1007 1246 2871 current 3	0 63 <1 1023 1067 1039 1266 3048 <u>history1</u> 4	44 57 1 907 979 948 1161 3220 history2 6
Barium Molybdenum Manganese Magnesium Calcium Phosphorus Zinc Sulfur CONTAMINAN Silicon Sodium	ppm ppm ppm ppm ppm ppm ppm ppm TS	ASTM D5185m ASTM D5185m ASTM D5185m ASTM D5185m ASTM D5185m ASTM D5185m ASTM D5185m ASTM D5185m ASTM D5185m	0 60 0 1010 1070 1150 1270 2060 Imit/base >25	0 55 0 884 1127 1007 1246 2871 current 3 <	0 63 <1 1023 1067 1039 1266 3048 history1 4 5	44 57 1 907 979 948 1161 3220 history2 6 2
Barium Molybdenum Manganese Magnesium Calcium Phosphorus Zinc Sulfur CONTAMINAN Silicon Sodium Potassium	ppm ppm ppm ppm ppm ppm ppm ppm TS	ASTM D5185m ASTM D5185m	0 60 0 1010 1070 1150 1270 2060 <b>limit/base</b> >25 >20	0 55 0 884 1127 1007 1246 2871 current 3 <1 4	0 63 <1 1023 1067 1039 1266 3048 <u>history1</u> 4 5 0	44 57 1 907 979 948 1161 3220 history2 6 2 3
Barium Molybdenum Manganese Magnesium Calcium Phosphorus Zinc Sulfur CONTAMINAN Silicon Sodium Potassium INFRA-RED	ppm ppm ppm ppm ppm ppm ppm ppm TS	ASTM D5185m ASTM D5185m	0 60 0 1010 1070 1150 1270 2060 imit/base >25 >20	0 55 0 884 1127 1007 1246 2871 current 3 <1 4	0 63 <1 1023 1067 1039 1266 3048 history1 4 5 0 0 history1	44 57 1 907 979 948 1161 3220 history2 6 2 3 3 history2
Barium Molybdenum Manganese Magnesium Calcium Phosphorus Zinc Sulfur CONTAMINAN Silicon Sodium Potassium INFRA-RED Soot %	ppm ppm ppm ppm ppm ppm ppm ppm TS	ASTM D5185m ASTM D5185m	0 60 0 1010 1070 1150 1270 2060 <i>limit/base</i> >25 >20 <i>limit/base</i>	0 55 0 884 1127 1007 1246 2871 current 3 <1 4 current 0.2	0 63 <1 1023 1067 1039 1266 3048 history1 4 5 0 0 history1 0.6	44 57 1 907 979 948 1161 3220 history2 6 2 3 3 history2 0.6
Barium Molybdenum Manganese Magnesium Calcium Phosphorus Zinc Sulfur CONTAMINAN Silicon Sodium Potassium INFRA-RED Soot % Nitration	ppm ppm ppm ppm ppm ppm ppm ppm ppm ppm	ASTM D5185m ASTM D5185m	0 60 1010 1070 1150 1270 2060 <b>imit/base</b> >25 >20 <b>imit/base</b> >3 >20	0 55 0 884 1127 1007 1246 2871 <u>current</u> 3 <1 4 <u>current</u> 0.2 6.7	0 63 <1 1023 1067 1039 1266 3048 history1 4 5 0 0 history1 0.6 9.5	44 57 1 907 979 948 1161 3220 history2 6 2 3 3 history2 0.6 9.5
Barium Molybdenum Manganese Magnesium Calcium Phosphorus Zinc Sulfur CONTAMINAN Silicon Sodium Potassium INFRA-RED Soot % Nitration Sulfation	ppm ppm ppm ppm ppm ppm ppm ppm ppm ppm	ASTM D5185m ASTM D5185m	0 60 0 1010 1070 1150 1270 2060 imit/base >25 >20 imit/base >3 >20 >30	0 55 0 884 1127 1007 1246 2871 current 3 <1 4 current 0.2 6.7 18.5	0 63 <1 1023 1067 1039 1266 3048 history1 4 5 0 history1 0.6 9.5 19.5	44 57 1 907 979 948 1161 3220 history2 6 2 3 history2 0.6 9.5 19.4



# **OIL ANALYSIS REPORT**

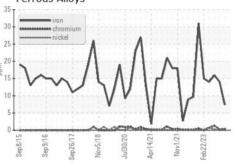


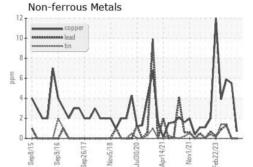


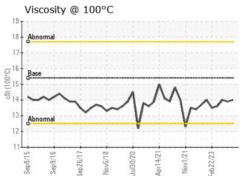


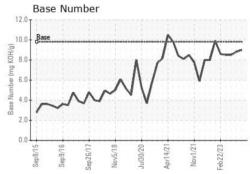
VISUAL		method	limit/base	current	history1	history2
White Metal	scalar	*Visual	NONE	NONE	NONE	NONE
Yellow Metal	scalar	*Visual	NONE	NONE	NONE	NONE
Precipitate	scalar	*Visual	NONE	NONE	NONE	NONE
Silt	scalar	*Visual	NONE	NONE	NONE	NONE
Debris	scalar	*Visual	NONE	NONE	NONE	NONE
Sand/Dirt	scalar	*Visual	NONE	NONE	NONE	NONE
Appearance	scalar	*Visual	NORML	NORML	NORML	NORML
Odor	scalar	*Visual	NORML	NORML	NORML	NORML
Emulsified Water	scalar	*Visual	>0.2	NEG	NEG	NEG
Free Water	scalar	*Visual		NEG	NEG	NEG
FLUID PROPE	RTIES	method	limit/base	current	history1	history2
Visc @ 100°C	cSt	ASTM D445	15.4	14.0	13.9	14.0
GRAPHS						

Ferrous Alloys









Laboratory : WearCheck USA - 501 Madison Ave., Cary, NC 27513 GFL Environmental - 007 - Brunswick Sample No. : GFL0123343 Received : 03 Jul 2024 2809 Galloway Road Lab Number : 06227099 Tested : 05 Jul 2024 Bolivia, NC US 28422 Unique Number : 11110592 Diagnosed : 05 Jul 2024 - Wes Davis Test Package : FLEET Contact: DONALD CRAVEN Certificate 12367 To discuss this sample report, contact Customer Service at 1-800-237-1369. dcraven@gflenv.com \* - Denotes test methods that are outside of the ISO 17025 scope of accreditation. T: F: (910)253-4179

Statements of conformity to specifications are based on the simple acceptance decision rule (JCGM 106:2012)

Report Id: GFL007 [WUSCAR] 06227099 (Generated: 07/09/2024 15:45:00) Rev: 1

Submitted By: DONALD CRAVEN

Page 2 of 2