

OIL ANALYSIS REPORT

Sample Rating Trend



Machine Id

412008 Component Diesel Engine Fluid

PETRO CANADA DURON SHP 15W40 (--- GAL)

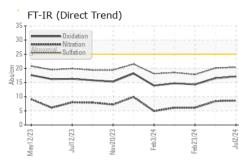
DIAGNOSIS	SAMPLE INFOR	MATION	method	limit/base	current	history1	history2
Recommendation	Sample Number		Client Info		GFL0091881	GFL0112775	GFL011272
o corrective action is recommended at this time.	Sample Date		Client Info		02 Jul 2024	02 Apr 2024	23 Feb 2024
esample at the next service interval to monitor.	Machine Age	hrs	Client Info		4016	3483	3003
Wear	Oil Age	hrs	Client Info		3483	2981	2981
alve wear is indicated.	Oil Changed		Client Info		N/A	Changed	N/A
ontamination	Sample Status				ABNORMAL	NORMAL	NORMAL
here is no indication of any contamination in the	CONTAMINAT	ION	method	limit/base	current	history1	history2
uid Condition	Fuel		WC Method	>3.0	<1.0	<1.0	<1.0
e BN result indicates that there is suitable	Water		WC Method	>0.2	NEG	NEG	NEG
alkalinity remaining in the oil. The condition of the oil is suitable for further service.	Glycol		WC Method		NEG	NEG	NEG
	WEAR METAL	S	method	limit/base	current	history1	history2
	Iron	ppm	ASTM D5185m	>120	11	8	3
	Chromium	ppm	ASTM D5185m	>20	<1	1	<1
	Nickel	ppm	ASTM D5185m	>5	1 1	3	<1
	Titanium	ppm	ASTM D5185m	>2	0	<1	0
	Silver	ppm	ASTM D5185m	>2	0	<1	0
	Aluminum	ppm	ASTM D5185m	>20	1	2	2
	Lead	ppm	ASTM D5185m	>40	0	<1	<1
	Copper	ppm	ASTM D5185m	>330	2	2	3
	Tin	ppm	ASTM D5185m	>15	0	1	<1
	Vanadium	ppm	ASTM D5185m		0	<1	0
	Cadmium	ppm	ASTM D5185m		0	<1	0
	ADDITIVES		method	limit/base	current	history1	history2
	Boron	ppm	ASTM D5185m	0	2	<1	3
	Barium	ppm	ASTM D5185m	0	0	0	0
	Molybdenum	ppm	ASTM D5185m	60	57	59	58
	Manganese	ppm	ASTM D5185m	0	<1	<1	<1
	Magnesium	ppm	ASTM D5185m	1010	965	973	909
	Calcium	ppm	ASTM D5185m	1070	1136	1061	989
	Phosphorus	ppm	ASTM D5185m	1150	1007	1064	1042
	Zinc	ppm	ASTM D5185m	1270	1238	1248	1241
	Sulfur	ppm	ASTM D5185m	2060	3310	3043	3085
	CONTAMINAN	ITS	method	limit/base	current	history1	history2
	Silicon	ppm	ASTM D5185m	>25	6	6	8
	Sodium	ppm	ASTM D5185m		4	5	4
	Potassium	ppm	ASTM D5185m	>20	1	2	23
	INFRA-RED		method	limit/base	current	history1	history2
	Soot %	%	*ASTM D7844	>4	0.3	0.3	0.1
	Nitration	Abs/cm	*ASTM D7624	>20	8.6	8.4	6.1
			*ASTM D7415		20.4	20.1	17.8
	Sulfation	Abs/.1mm	ASTIVI D7415	200		=0	
	Sulfation FLUID DEGRA			limit/base		history1	
				limit/base			history2 14.3

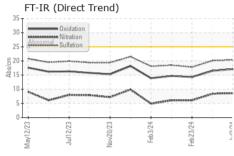


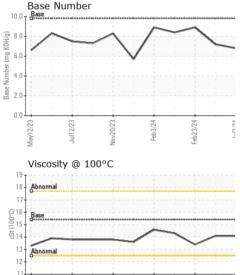
OIL ANALYSIS REPORT

Ferrous Alloys

16







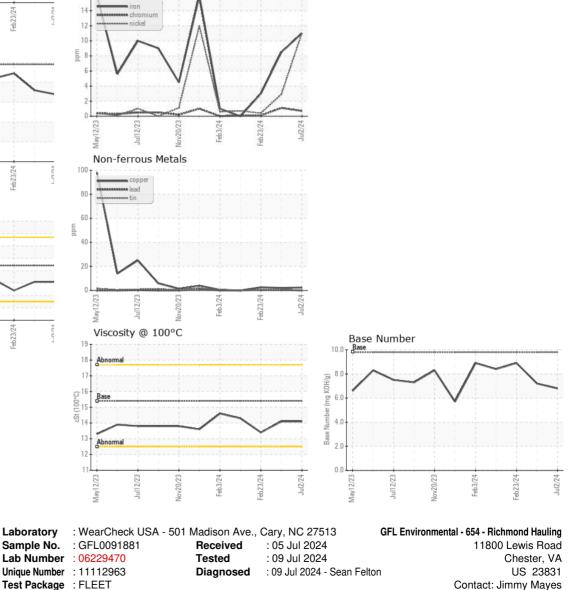
Jov20/23

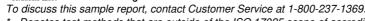
Feb3/24

Feb23/24

May12/23

VISUAL		method	limit/base	current	history1	history2
White Metal	scalar	*Visual	NONE	NONE	NONE	NONE
Yellow Metal	scalar	*Visual	NONE	NONE	NONE	NONE
Precipitate	scalar	*Visual	NONE	NONE	NONE	NONE
Silt	scalar	*Visual	NONE	NONE	NONE	NONE
Debris	scalar	*Visual	NONE	NONE	NONE	NONE
Sand/Dirt	scalar	*Visual	NONE	NONE	NONE	NONE
Appearance	scalar	*Visual	NORML	NORML	NORML	NORML
Odor	scalar	*Visual	NORML	NORML	NORML	NORML
Emulsified Water	scalar	*Visual	>0.2	NEG	NEG	NEG
Free Water	scalar	*Visual		NEG	NEG	NEG
FLUID PROPE	RTIES	method	limit/base	current	history1	history2
Visc @ 100°C	cSt	ASTM D445	15.4	14.1	14.1	13.4
GRAPHS						





* - Denotes test methods that are outside of the ISO 17025 scope of accreditation.

Statements of conformity to specifications are based on the simple acceptance decision rule (JCGM 106:2012)

Certificate 12367

Submitted By: TECHNICIAN ACCOUNT

T:

F:

jmayes@gflenv.com