

OIL ANALYSIS REPORT

Sample Rating Trend

NORMAL

Machine Id

KENWORTH 428109-SW4836

Diesel Engine Fluid MOBIL DELVAC ELITE 15W40 (--- GAL)

DIAGNOSIS

Recommendation

Resample at the next service interval to monitor.

Wear

All component wear rates are normal.

Contamination

There is no indication of any contamination in the oil.

Fluid Condition

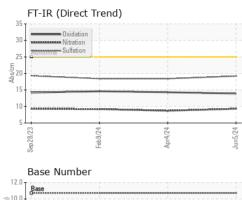
The BN result indicates that there is suitable alkalinity remaining in the oil. The condition of the oil is suitable for further service.

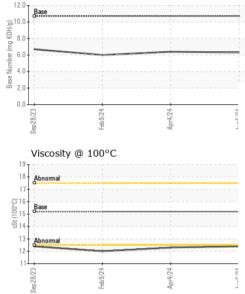
SAMPLE INFORM	MATION	method	limit/base	current	history1	history2
Sample Number		Client Info		GFL0111333	GFL0111260	GFL0111342
Sample Date		Client Info		05 Jun 2024	04 Apr 2024	09 Feb 2024
Machine Age	hrs	Client Info		15944	15430	14997
Oil Age	hrs	Client Info		514	433	0
Oil Changed		Client Info		Changed	Changed	Changed
Sample Status				NORMAL	NORMAL	ATTENTION
CONTAMINATI	ION	method	limit/base	current	history1	history2
Fuel		WC Method	>5	<1.0	<1.0	A 3.1
Water		WC Method	>0.2	NEG	NEG	NEG
Glycol		WC Method		NEG	NEG	NEG
WEAR METALS	S	method	limit/base	current	history1	history2
Iron	ppm	ASTM D5185m	>100	8	4	6
Chromium	ppm	ASTM D5185m	>20	<1	<1	<1
Nickel	ppm	ASTM D5185m	>4	0	<1	0
Titanium	ppm	ASTM D5185m		0	<1	0
Silver	ppm	ASTM D5185m	>3	0	0	0
Aluminum	ppm	ASTM D5185m	>20	3	3	3
Lead	ppm	ASTM D5185m	>40	1	<1	0
Copper	ppm	ASTM D5185m	>330	2	<1	<1
Tin	ppm	ASTM D5185m	>15	0	<1	0
Vanadium	ppm	ASTM D5185m		0	<1	0
Cadmium	ppm	ASTM D5185m		0	<1	0
ADDITIVES		method	limit/base	current	history1	history2
ADDITIVES Boron	ppm	method ASTM D5185m	limit/base	current 70		history2
	ppm ppm		limit/base		history1	
Boron		ASTM D5185m	limit/base	70	history1 103	85
Boron Barium	ppm	ASTM D5185m ASTM D5185m	limit/base	70 0	history1 103 0	85 0
Boron Barium Molybdenum	ppm ppm	ASTM D5185m ASTM D5185m ASTM D5185m	limit/base	70 0 126	history1 103 0 141	85 0 116
Boron Barium Molybdenum Manganese	ppm ppm ppm	ASTM D5185m ASTM D5185m ASTM D5185m ASTM D5185m	limit/base	70 0 126 <1	history1 103 0 141 <1	 85 0 116 0
Boron Barium Molybdenum Manganese Magnesium	ppm ppm ppm ppm	ASTM D5185m ASTM D5185m ASTM D5185m ASTM D5185m ASTM D5185m	limit/base	70 0 126 <1 660	history1 103 0 141 <1 692	85 0 116 0 627
Boron Barium Molybdenum Manganese Magnesium Calcium	ppm ppm ppm ppm	ASTM D5185m ASTM D5185m ASTM D5185m ASTM D5185m ASTM D5185m ASTM D5185m	limit/base	70 0 126 <1 660 1268	history1 103 0 141 <1 692 1323	 85 0 116 0 627 1238
Boron Barium Molybdenum Manganese Magnesium Calcium Phosphorus	ppm ppm ppm ppm ppm ppm	ASTM D5185m ASTM D5185m ASTM D5185m ASTM D5185m ASTM D5185m ASTM D5185m	limit/base	70 0 126 <1 660 1268 792	history1 103 0 141 <1 692 1323 716	 85 0 116 0 627 1238 689
Boron Barium Molybdenum Manganese Magnesium Calcium Phosphorus Zinc	ppm ppm ppm ppm ppm ppm ppm	ASTM D5185m ASTM D5185m ASTM D5185m ASTM D5185m ASTM D5185m ASTM D5185m ASTM D5185m	limit/base	70 0 126 <1 660 1268 792 851	history1 103 0 141 <1 692 1323 716 849	 85 0 116 0 627 1238 689 773
Boron Barium Molybdenum Manganese Magnesium Calcium Phosphorus Zinc Sulfur	ppm ppm ppm ppm ppm ppm ppm	ASTM D5185m ASTM D5185m ASTM D5185m ASTM D5185m ASTM D5185m ASTM D5185m ASTM D5185m ASTM D5185m	limit/base	70 0 126 <1 660 1268 792 851 3831	history1 103 0 141 <1 692 1323 716 849 3253	 85 0 116 0 627 1238 689 773 3012
Boron Barium Molybdenum Manganese Magnesium Calcium Phosphorus Zinc Sulfur CONTAMINAN	ppm ppm ppm ppm ppm ppm ppm ppm	ASTM D5185m ASTM D5185m ASTM D5185m ASTM D5185m ASTM D5185m ASTM D5185m ASTM D5185m ASTM D5185m ASTM D5185m	limit/base	70 0 126 <1 660 1268 792 851 3831 current	history1 103 0 141 <1 692 1323 716 849 3253 history1	 85 0 116 0 627 1238 689 773 3012 history2
Boron Barium Molybdenum Manganese Magnesium Calcium Chosphorus Zinc Sulfur CONTAMINAN Silicon	ppm ppm ppm ppm ppm ppm ppm ppm TS	ASTM D5185m ASTM D5185m ASTM D5185m ASTM D5185m ASTM D5185m ASTM D5185m ASTM D5185m ASTM D5185m method	limit/base >25	70 0 126 <1 660 1268 792 851 3831 current 4	history1 103 0 141 <1 692 1323 716 849 3253 history1 5	 85 0 116 0 627 1238 689 773 3012 history2 3
Boron Barium Molybdenum Manganese Magnesium Calcium Phosphorus Zinc Sulfur CONTAMINAN Silicon Sodium	ppm ppm ppm ppm ppm ppm ppm ppm TS	ASTM D5185m ASTM D5185m ASTM D5185m ASTM D5185m ASTM D5185m ASTM D5185m ASTM D5185m ASTM D5185m method ASTM D5185m	limit/base >25	70 0 126 <1 660 1268 792 851 3831 current 4 3	history1 103 0 141 <1 692 1323 716 849 3253 history1 5 <1	 85 0 116 0 627 1238 689 773 3012 history2 3 2
Boron Barium Molybdenum Manganese Magnesium Calcium Phosphorus Zinc Sulfur CONTAMINAN Silicon Sodium Potassium	ppm ppm ppm ppm ppm ppm ppm ppm TS	ASTM D5185m ASTM D5185m	limit/base >25 >20	70 0 126 <1 660 1268 792 851 3831 current 4 3 3	history1 103 0 141 <1 692 1323 716 849 3253 history1 5 <1 3	 85 0 116 0 627 1238 689 773 3012 history2 3 2 <1
Boron Barium Molybdenum Manganese Magnesium Calcium Phosphorus Zinc Sulfur CONTAMINAN Silicon Sodium Potassium INFRA-RED	ppm ppm ppm ppm ppm ppm ppm ppm ppm ppm	ASTM D5185m ASTM D5185m	limit/base >25 >20 limit/base	70 0 126 <1 660 1268 792 851 3831 current 4 3 3 3	history1 103 0 141 <1 692 1323 716 849 3253 history1 5 <1 3 history1	 85 0 116 0 627 1238 689 773 3012 history2 3 2 <1 history2
Boron Barium Molybdenum Manganese Magnesium Calcium Phosphorus Zinc Sulfur CONTAMINAN Silicon Sodium Potassium INFRA-RED Soot %	ppm ppm ppm ppm ppm ppm ppm ppm ppm ppm	ASTM D5185m ASTM D5185m	limit/base >25 >20 limit/base >3	70 0 126 <1 660 1268 792 851 3831 current 4 3 3 3 current 1.1	history1 103 0 141 <1 692 1323 716 849 3253 history1 5 <1 3 history1 0.8	 85 0 116 0 627 1238 689 773 3012 history2 3 2 <1 history2 0.8
Boron Barium Molybdenum Manganese Magnesium Calcium Phosphorus Zinc Sulfur CONTAMINAN Solicon Sodium Potassium INFRA-RED Soot % Nitration	ppm ppm ppm ppm ppm ppm ppm ppm ppm ppm	ASTM D5185m ASTM D5185m	limit/base >25 >20 limit/base >3 >20	70 0 126 <1 660 1268 792 851 3831 current 4 3 3 current 1.1 9.3	history1 103 0 141 <1 692 1323 716 849 3253 history1 5 <1 3 history1 0.8 8.7	 85 0 116 0 627 1238 689 773 3012 history2 3 2 <1 history2 0.8 9.2
Boron Barium Molybdenum Manganese Magnesium Calcium Phosphorus Zinc Sulfur CONTAMINAN Silicon Sodium Potassium INFRA-RED Soot % Nitration Sulfation	ppm ppm ppm ppm ppm ppm ppm ppm ppm ppm	ASTM D5185m ASTM D5185m	limit/base >25 >20 limit/base >3 >20 >3 >20	70 0 126 <1 660 1268 792 851 3831 current 4 3 3 3 current 1.1 9.3 19.2	history1 103 0 141 <1 692 1323 716 849 3253 history1 5 <1 3 history1 0.8 8.7 18.4	 85 0 116 0 627 1238 689 773 3012 history2 3 2 <1 history2 0.8 9.2 18.4



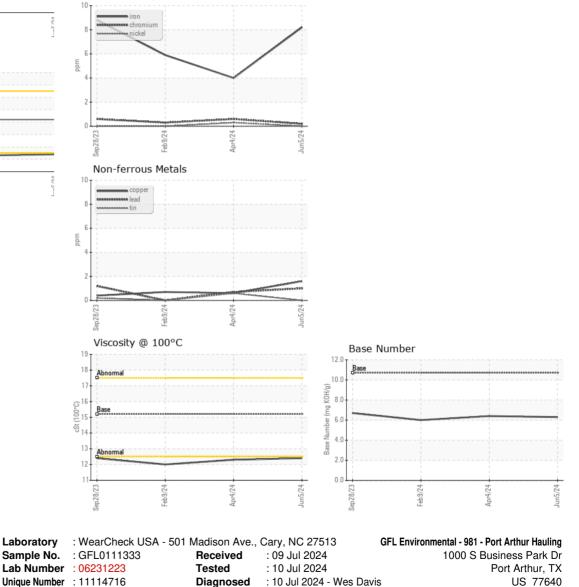
OIL ANALYSIS REPORT

Ferrous Alloys





VISUAL		method	limit/base	current	history1	history2
White Metal	scalar	*Visual	NONE	NONE	NONE	NONE
Yellow Metal	scalar	*Visual	NONE	NONE	NONE	NONE
Precipitate	scalar	*Visual	NONE	NONE	NONE	NONE
Silt	scalar	*Visual	NONE	NONE	NONE	NONE
Debris	scalar	*Visual	NONE	NONE	NONE	NONE
Sand/Dirt	scalar	*Visual	NONE	NONE	NONE	NONE
Appearance	scalar	*Visual	NORML	NORML	NORML	NORML
Odor	scalar	*Visual	NORML	NORML	NORML	NORML
Emulsified Water	scalar	*Visual	>0.2	NEG	NEG	NEG
Free Water	scalar	*Visual		NEG	NEG	NEG
FLUID PROPE	RTIES	method	limit/base	current	history1	history2
Visc @ 100°C	cSt	ASTM D445	15.2	12.4	12.3	12.0
GRAPHS						





Unique Number : 11114716 Diagnosed : 10 Jul 2024 - Wes Davis Test Package : FLEET Certificate 12367 To discuss this sample report, contact Customer Service at 1-800-237-1369. * - Denotes test methods that are outside of the ISO 17025 scope of accreditation. Statements of conformity to specifications are based on the simple acceptance decision rule (JCGM 106:2012)

Report Id: GFL981 [WUSCAR] 06231223 (Generated: 07/10/2024 04:33:44) Rev: 1

Laboratory

Submitted By: MICHAEL KAY

Contact: MICHAEL KAY

mkay@gflenv.com

T: (336)660-9331

Page 2 of 2

F: