

OIL ANALYSIS REPORT

(YA163827) 411024

Diesel Engine

PETRO CANADA DURON SHP 15W40 (10 GAL)

Sample Rating Trend



DIAGNOSIS

Recommendation

Resample at the next service interval to monitor.

All component wear rates are normal.

Contamination

There is no indication of any contamination in the

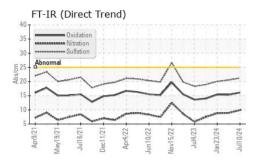
Fluid Condition

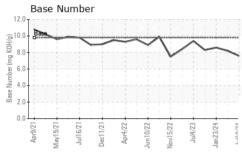
The BN result indicates that there is suitable alkalinity remaining in the oil. The condition of the oil is suitable for further service.

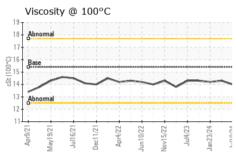
OANABI E INIEGRA	44.TIQN								
SAMPLE INFORM	MATION	method	limit/base	current	history1	history2			
Sample Number		Client Info		GFL0115924	GFL0116012	GFL0089977			
Sample Date		Client Info		10 Jul 2024	18 Jun 2024	23 Jan 2024			
Machine Age	hrs	Client Info		18699	18699	18699			
Oil Age	hrs	Client Info		0	0	1317			
Oil Changed		Client Info		Not Changd	Not Changd	Not Changd			
Sample Status				NORMAL	NORMAL	NORMAL			
CONTAMINATI	ON	method	limit/base	current	history1	history2			
Fuel		WC Method	>3.0	<1.0	<1.0	<1.0			
Water		WC Method	>0.2	NEG	NEG	NEG			
Glycol		WC Method		NEG	NEG	NEG			
WEAR METALS	3	method	limit/base	current	history1	history2			
Iron	ppm	ASTM D5185m	>165	11	9	10			
Chromium	ppm	ASTM D5185m	>5	<1	<1	<1			
Nickel	ppm	ASTM D5185m	>4	0	0	0			
Titanium	ppm	ASTM D5185m	>2	0	<1	<1			
Silver	ppm	ASTM D5185m	>2	0	0	0			
Aluminum	ppm	ASTM D5185m	>20	6	6	3			
Lead	ppm	ASTM D5185m	>150	0	0	<1			
Copper	ppm	ASTM D5185m	>90	0	0	<1			
Tin	ppm	ASTM D5185m	>5	0	<1	<1			
Vanadium	ppm	ASTM D5185m		0	0	<1			
Cadmium	ppm	ASTM D5185m		0	0	0			
ADDITIVES		method	limit/base	current	history1	history2			
Boron	ppm	ASTM D5185m	0	4	5	2			
Barium	ppm	ASTM D5185m	0	0	0	0			
Molybdenum	ppm	ASTM D5185m	60	60	58	58			
Manganese	ppm	ASTM D5185m	0	0	<1	<1			
Magnesium	ppm	ASTM D5185m	1010	968	951	884			
Calcium	ppm	ASTM D5185m	1070	1103	1060	1069			
Phosphorus	ppm	ASTM D5185m	1150	1091	1054	974			
Zinc	ppm	ASTM D5185m	1270	1336	1255	1148			
Sulfur	ppm	ASTM D5185m	2060	3697	3565	2548			
CONTAMINAN	ΓS	method	limit/base	current	history1	history2			
Silicon	ppm	ASTM D5185m	>35	3	4	3			
Sodium	ppm	ASTM D5185m		4	4	4			
Potassium	ppm	ASTM D5185m	>20	14	14	8			
INFRA-RED		method	limit/base	current	history1	history2			
Soot %	%	*ASTM D7844	>7.5	1.3	1.1	1.1			
Nitration	Abs/cm	*ASTM D7624	>20	9.9	8.9	8.8			
Sulfation	Abs/.1mm	*ASTM D7415	>30	21.2	20.5	20.0			
FLUID DEGRADATION method limit/base current history1 history2									
Oxidation	Abs/.1mm	*ASTM D7414	>25	16.1	15.3	15.4			
Base Number (BN)	mg KOH/g	ASTM D2896	9.8	7.6	8.2	8.6			
-ass (DIV)			3.0	1.0	U.L	0.0			

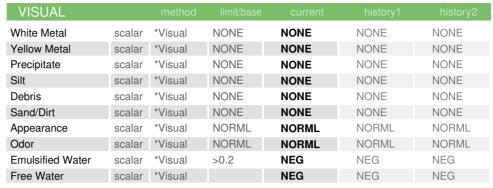


OIL ANALYSIS REPORT



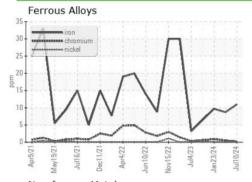


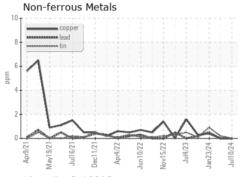


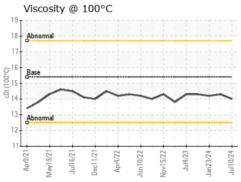


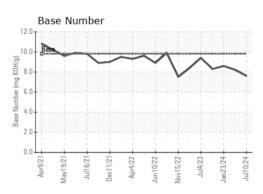
FLUID PROPI	ERHES	method				history2
Visc @ 100°C	cSt	ASTM D445	15.4	14.0	14.3	14.2

GRAPHS













Certificate 12367

Laboratory Sample No. Lab Number : 06232911

: GFL0115924 Unique Number : 11116404 Test Package : FLEET

: WearCheck USA - 501 Madison Ave., Cary, NC 27513 Received : 11 Jul 2024

Tested : 11 Jul 2024 Diagnosed : 11 Jul 2024 - Wes Davis

GFL Environmental - 018 - Fayetteville

4621 Marracco Drive Hope Mills, NC US 28348

Contact: Robert Carter robert.carter@gflenv.com T: (910)596-1170

To discuss this sample report, contact Customer Service at 1-800-237-1369. * - Denotes test methods that are outside of the ISO 17025 scope of accreditation.

Statements of conformity to specifications are based on the simple acceptance decision rule (JCGM 106:2012)