

OIL ANALYSIS REPORT

SAMPLE INFORMATION meth

Sample Rating Trend



Machine Id

124007-630

Component Diesel Engine Fluid CHEVRON DELO 400 XLE 15W40 (--- GAL)

DIAGNOSIS

Recommendation

Resample at the next service interval to monitor.

Wear

All component wear rates are normal.

Contamination

There is no indication of any contamination in the oil.

Fluid Condition

The BN result indicates that there is suitable alkalinity remaining in the oil. The condition of the oil is suitable for further service.

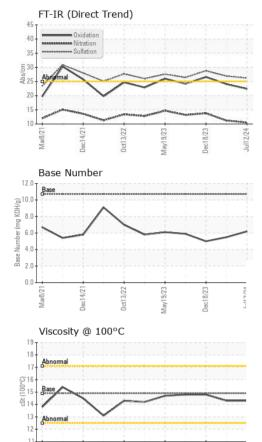
SAMPLE INFORM		method	limit/base	current	history1	history2
Sample Number		Client Info		GFL0122748	GFL0110939	GFL0096102
Sample Date		Client Info		12 Jul 2024	21 May 2024	18 Dec 2023
Machine Age	hrs	Client Info		19233	18740	0
Oil Age	hrs	Client Info		493	4226	0
Oil Changed		Client Info		Changed	Changed	Changed
Sample Status				NORMAL	NORMAL	NORMAL
CONTAMINAT	ION	method	limit/base	current	history1	history2
Fuel		WC Method	>5	<1.0	<1.0	<1.0
Water		WC Method	>0.2	NEG	NEG	NEG
Glycol		WC Method		NEG	NEG	NEG
WEAR METAL	S	method	limit/base	current	history1	history2
Iron	ppm	ASTM D5185m	>110	11	14	23
Chromium	ppm	ASTM D5185m	>4	<1	0	<1
Nickel	ppm	ASTM D5185m	>2	0	0	0
Titanium	ppm	ASTM D5185m		2	7	11
Silver	ppm	ASTM D5185m	>2	0	0	0
Aluminum	ppm	ASTM D5185m	>25	3	3	4
Lead	ppm	ASTM D5185m	>45	5	9	32
Copper	ppm	ASTM D5185m		<1	<1	1
Tin	ppm	ASTM D5185m	>4	0	0	<1
Vanadium	ppm	ASTM D5185m		0	0	<1
Cadmium	ppm	ASTM D5185m		0	<1	<1
	pp			-		
						history?
ADDITIVES		method	limit/base	current	history1	history2
Boron	ppm	ASTM D5185m	limit/base	169	173	76
Boron Barium	ppm	ASTM D5185m ASTM D5185m	limit/base	169 0	173 0	76 0
Boron Barium Molybdenum	ppm ppm	ASTM D5185m ASTM D5185m ASTM D5185m	limit/base	169 0 86	173 0 77	76 0 70
Boron Barium Molybdenum Manganese	ppm ppm ppm	ASTM D5185m ASTM D5185m ASTM D5185m ASTM D5185m	limit/base	169 0 86 <1	173 0 77 <1	76 0 70 <1
Boron Barium Molybdenum Manganese Magnesium	ppm ppm ppm ppm	ASTM D5185m ASTM D5185m ASTM D5185m ASTM D5185m ASTM D5185m	limit/base	169 0 86 <1 474	173 0 77 <1 615	76 0 70 <1 784
Boron Barium Molybdenum Manganese Magnesium Calcium	ppm ppm ppm ppm ppm	ASTM D5185m ASTM D5185m ASTM D5185m ASTM D5185m ASTM D5185m ASTM D5185m		169 0 86 <1 474 1617	173 0 77 <1 615 1645	76 0 70 <1 784 1759
Boron Barium Molybdenum Manganese Magnesium Calcium Phosphorus	ppm ppm ppm ppm ppm ppm	ASTM D5185m ASTM D5185m ASTM D5185m ASTM D5185m ASTM D5185m ASTM D5185m	760	169 0 86 <1 474 1617 1083	173 0 77 <1 615 1645 1039	76 0 70 <1 784 1759 930
Boron Barium Molybdenum Manganese Magnesium Calcium Phosphorus Zinc	ppm ppm ppm ppm ppm ppm	ASTM D5185m ASTM D5185m ASTM D5185m ASTM D5185m ASTM D5185m ASTM D5185m ASTM D5185m	760 830	169 0 86 <1 474 1617 1083 1325	173 0 77 <1 615 1645 1039 1204	76 0 70 <1 784 1759 930 1100
Boron Barium Molybdenum Manganese Magnesium Calcium Phosphorus	ppm ppm ppm ppm ppm ppm	ASTM D5185m ASTM D5185m ASTM D5185m ASTM D5185m ASTM D5185m ASTM D5185m	760	169 0 86 <1 474 1617 1083	173 0 77 <1 615 1645 1039	76 0 70 <1 784 1759 930
Boron Barium Molybdenum Manganese Magnesium Calcium Phosphorus Zinc	ppm ppm ppm ppm ppm ppm ppm	ASTM D5185m ASTM D5185m ASTM D5185m ASTM D5185m ASTM D5185m ASTM D5185m ASTM D5185m	760 830	169 0 86 <1 474 1617 1083 1325	173 0 77 <1 615 1645 1039 1204	76 0 70 <1 784 1759 930 1100
Boron Barium Molybdenum Manganese Magnesium Calcium Phosphorus Zinc Sulfur	ppm ppm ppm ppm ppm ppm ppm	ASTM D5185m ASTM D5185m ASTM D5185m ASTM D5185m ASTM D5185m ASTM D5185m ASTM D5185m ASTM D5185m	760 830 2770 limit/base	169 0 86 <1 474 1617 1083 1325 3740	173 0 77 <1 615 1645 1039 1204 3688	76 0 70 <1 784 1759 930 1100 3454
Boron Barium Molybdenum Manganese Magnesium Calcium Phosphorus Zinc Sulfur CONTAMINAN	ppm ppm ppm ppm ppm ppm ppm ppm	ASTM D5185m ASTM D5185m ASTM D5185m ASTM D5185m ASTM D5185m ASTM D5185m ASTM D5185m ASTM D5185m	760 830 2770 limit/base	169 0 86 <1 474 1617 1083 1325 3740 current	173 0 77 <1 615 1645 1039 1204 3688 history1	76 0 70 <1 784 1759 930 1100 3454 history2
Boron Barium Molybdenum Manganese Magnesium Calcium Phosphorus Zinc Sulfur CONTAMINAN Silicon	ppm ppm ppm ppm ppm ppm ppm ppm TS	ASTM D5185m ASTM D5185m ASTM D5185m ASTM D5185m ASTM D5185m ASTM D5185m ASTM D5185m ASTM D5185m method	760 830 2770 limit/base >30	169 0 86 <1 474 1617 1083 1325 3740 current 10	173 0 77 <1 615 1645 1039 1204 3688 history1 28	76 0 70 <1 784 1759 930 1100 3454 history2 7
Boron Barium Molybdenum Manganese Magnesium Calcium Phosphorus Zinc Sulfur CONTAMINAN Silicon Sodium	ppm	ASTM D5185m ASTM D5185m ASTM D5185m ASTM D5185m ASTM D5185m ASTM D5185m ASTM D5185m ASTM D5185m ASTM D5185m ASTM D5185m	760 830 2770 limit/base >30	169 0 86 <1 474 1617 1083 1325 3740 current 10 4	173 0 77 <1 615 1645 1039 1204 3688 history1 28 4	76 0 70 <1 784 1759 930 1100 3454 history2 7 6
Boron Barium Molybdenum Manganese Magnesium Calcium Phosphorus Zinc Sulfur CONTAMINAN Silicon Sodium Potassium INFRA-RED	ppm ppm ppm ppm ppm ppm ppm ppm TS ppm ppm ppm	ASTM D5185m ASTM D5185m	760 830 2770 limit/base >30 >20 limit/base	169 0 86 <1 474 1617 1083 1325 3740 current 10 4 3 Current	173 0 77 <1 615 1645 1039 1204 3688 history1 28 4 3 3	76 0 70 <1 784 1759 930 1100 3454 history2 7 6 6 6 8
Boron Barium Molybdenum Manganese Magnesium Calcium Phosphorus Zinc Sulfur CONTAMINAN Silicon Sodium Potassium INFRA-RED Soot %	ppm ppm ppm ppm ppm ppm ppm ppm ppm ppm	ASTM D5185m ASTM D5185m	760 830 2770 limit/base >30 >20 limit/base >3	169 0 86 <1 474 1617 1083 1325 3740 current 10 4 3 current 0.4	173 0 77 <1 615 1645 1039 1204 3688 history1 28 4 3 3 history1 0.4	76 0 70 <1 784 1759 930 1100 3454 history2 7 6 6 6 6 history2 0.5
Boron Barium Molybdenum Manganese Magnesium Calcium Phosphorus Zinc Sulfur CONTAMINAN Silicon Sodium Potassium INFRA-RED Soot % Nitration	ppm ppm ppm ppm ppm ppm ppm ppm TS ppm ppm ppm	ASTM D5185m ASTM D5185m	760 830 2770 imit/base >30 >20 imit/base >3 >20	169 0 86 <1 474 1617 1083 1325 3740 <i>current</i> 10 4 3 <i>current</i> 0.4 10.5	173 0 77 <1 615 1645 1039 1204 3688 history1 28 4 3 3 history1 0.4 11.2	76 0 70 <1 784 1759 930 1100 3454 history2 7 6 6 6 6 history2 0.5 13.8
Boron Barium Molybdenum Manganese Magnesium Calcium Phosphorus Zinc Sulfur CONTAMINAN Silicon Sodium Potassium INFRA-RED Soot % Nitration Sulfation	ppm ppm ppm ppm ppm ppm ppm TS ppm ppm ppm ppm ppm	ASTM D5185m ASTM D5185m	760 830 2770 Imit/base >30 >20 Imit/base >3 >20 >3 >20	169 0 86 <1 474 1617 1083 1325 3740 <u>current</u> 10 4 3 <u>current</u> 0.4 10.5 26.2	173 0 77 <1 615 1645 1039 1204 3688 history1 28 4 3 8 <u>history1</u> 0.4 11.2 26.9	76 0 70 <1 784 1759 930 1100 3454 history2 7 6 6 6 6 history2 0.5 13.8 28.8
Boron Barium Molybdenum Manganese Magnesium Calcium Phosphorus Zinc Sulfur CONTAMINAN Silicon Sodium Potassium INFRA-RED Soot % Nitration	ppm ppm ppm ppm ppm ppm ppm TS ppm ppm ppm ppm ppm	ASTM D5185m ASTM D5185m	760 830 2770 imit/base >30 >20 imit/base >3 >20	169 0 86 <1 474 1617 1083 1325 3740 <i>current</i> 10 4 3 <i>current</i> 0.4 10.5	173 0 77 <1 615 1645 1039 1204 3688 history1 28 4 3 3 history1 0.4 11.2	76 0 70 <1 784 1759 930 1100 3454 history2 7 6 6 6 6 history2 0.5 13.8
Boron Barium Molybdenum Manganese Magnesium Calcium Phosphorus Zinc Sulfur CONTAMINAN Silicon Sodium Potassium INFRA-RED Soot % Nitration Sulfation	ppm ppm ppm ppm ppm ppm ppm TS ppm ppm ppm ppm ppm	ASTM D5185m ASTM D5185m	760 830 2770 Imit/base >30 >20 Imit/base >3 >20 >3 >20	169 0 86 <1 474 1617 1083 1325 3740 <u>current</u> 10 4 3 <u>current</u> 0.4 10.5 26.2	173 0 77 <1 615 1645 1039 1204 3688 history1 28 4 3 8 4 3 history1 0.4 11.2 26.9	76 0 70 <1 784 1759 930 1100 3454 history2 7 6 6 6 6 history2 0.5 13.8 28.8
Boron Barium Molybdenum Manganese Magnesium Calcium Phosphorus Zinc Sulfur CONTAMINAN Silicon Sodium Potassium INFRA-RED Soot % Nitration Sulfation	ppm ppm ppm ppm ppm ppm ppm TS ppm ppm ppm ppm ppm ppm ppm ppm	ASTM D5185m ASTM D7844 *ASTM D7844 *ASTM D7844	760 830 2770 30 >20 31 >20 >30 <	169 0 86 <1 474 1617 1083 1325 3740 current 10 4 3 current 0.4 10.5 26.2 current	173 0 77 <1 615 1645 1039 1204 3688 history1 28 4 3 3 history1 0.4 11.2 26.9 history1	76 0 70 <1 784 1759 930 1100 3454 ► history2 7 6 6 6 6 ► history2 0.5 13.8 28.8 ► history2



Mar8/21

Dec14/21

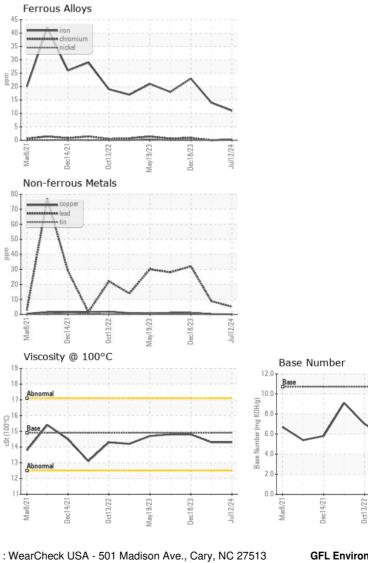
OIL ANALYSIS REPORT

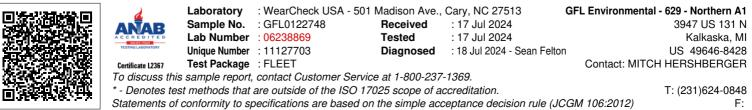


Mav19/23

Dec18/23

VISUAL		method	limit/base	current	history1	history2
White Metal	scalar	*Visual	NONE	NONE	NONE	NONE
Yellow Metal	scalar	*Visual	NONE	NONE	NONE	NONE
Precipitate	scalar	*Visual	NONE	NONE	NONE	NONE
Silt	scalar	*Visual	NONE	NONE	NONE	NONE
Debris	scalar	*Visual	NONE	NONE	NONE	NONE
Sand/Dirt	scalar	*Visual	NONE	NONE	NONE	NONE
Appearance	scalar	*Visual	NORML	NORML	NORML	NORML
Odor	scalar	*Visual	NORML	NORML	NORML	NORML
Emulsified Water	scalar	*Visual	>0.2	NEG	NEG	NEG
Free Water	scalar	*Visual		NEG	NEG	NEG
FLUID PROPE	RTIES	method	limit/base	current	history1	history2
Visc @ 100°C	cSt	ASTM D445	14.9	14.3	14.3	14.8
GRAPHS						





Submitted By: Mitch Hershberger

Dec18/23

May19/23

Jul12/24

Page 2 of 2