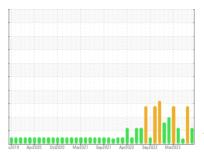


PROBLEM SUMMARY

Direct Strip Mill/Finishing SH7 HYDRAULIC SYSTEM (DSC010) (S/N 1000016488)

Hydraulic System

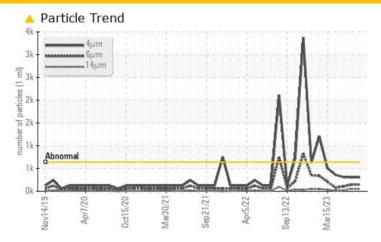
HOUGHTON HOUGHTO-SAFE 620 (15000 LTR)



Sample Rating Trend



COMPONENT CONDITION SUMMARY



RECOMMENDATION

We advise that you perform a filter service, and use off-line filtration to improve the cleanliness of the system fluid. We recommend an early resample to monitor this condition.

PROBLEMATIC TEST RESULTS							
Sample Status			ABNORMAL	ABNORMAL	ATTENTION		
Particles >14μm	ASTM D7647	>20	43	<u>^</u> 54	17		
Particles >21μm	ASTM D7647	>4	<u> </u>	<u>\$\times\$</u> 25	4 9		
Oil Cleanliness	ISO 4406 (c)	>16/14/11	15/14/13	1 5/14/13	15/14/11		

Customer Id: ALGSSM Sample No.: WC0780834 Lab Number: 02575513 Test Package: IND 2



To manage this report scan the QR code

To discuss the diagnosis or test data: Kevin Marson +1 (289)291-4644 x4644 Kevin.Marson@wearcheck.com

To change component or sample information: Gloria Gonzalez +1 (289)291-4643 x4643 gloria.gonzalez@wearcheck.com

RECOMMENDED ACTIONS Action **Status** Date Done By Description We advise that you perform a filter service, and use off-line filtration to Change Filter ? improve the cleanliness of the system fluid. Resample ? We recommend an early resample to monitor this condition. ? Alert NOTE: We recommend using IND 3 test kits, We advise that you perform a filter service, and use off-line filtration to Filter Fluid ? improve the cleanliness of the system fluid.

HISTORICAL DIAGNOSIS

21 Jun 2023 Diag: Kevin Marson

DEGRADATION



Due to the low reserve alkalinity it is advised that you contact HOUGHTON to assist in restoring the proper amine concentration. We advise that you perform a filter service, and use off-line filtration to improve the cleanliness of the system fluid. We recommend an early resample to monitor this condition. All component wear rates are normal. There is a moderate amount of particulates (2 to 100 microns in size) present in the oil. The system cleanliness is above the acceptable limit for the target ISO 4406 cleanliness code. The reserve alkalinity of this fluid is lower than acceptable. The AN level is acceptable for this fluid. The pH level of this fluid is within the acceptable limits. The water concentration level is acceptable for this fluid. The oil is still serviceable provided that the contaminant(s) can be reduced to acceptable levels.



ISO



15 May 2023 Diag: Kevin Marson

We recommend you service the filters on this component. Resample at the next service interval to monitor. Please contact your representative for information regarding the proper sampling kits for your service. NOTE: We recommend using IND 3 test kits, this testkit includes Analytical Ferrography which provides a detailed morphological analysis of wear particles present in the fluid.Component wear rates appear to be normal (unconfirmed). There is a light amount of silt (particulates < 14 microns in size) present in the oil. The AN level is acceptable for this fluid. The pH level of this fluid is within the acceptable limits. The reserve alkalinity of this fluid is acceptable. The water concentration level is acceptable for this fluid. The condition of the oil is suitable for further service.



DEGRADATION



18 Apr 2023 Diag: Kevin Marson

Due to the low reserve alkalinity it is advised that you contact HOUGHTON to assist in restoring the proper amine concentration. We recommend an early resample to monitor this condition. Please contact your representative for information regarding the proper sampling kits for your service. NOTE: We recommend using IND 3 test kits, this testkit includes Analytical Ferrography which provides a detailed morphological analysis of wear particles present in the fluid.Component wear rates appear to be normal (unconfirmed). The system cleanliness is acceptable for your target ISO 4406 cleanliness code. The system and fluid cleanliness is acceptable. The reserve alkalinity of this fluid is lower than acceptable. The AN level is acceptable for this fluid. The pH level of this fluid is within the acceptable limits. The water concentration level is acceptable for this fluid.





OIL ANALYSIS REPORT

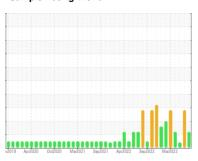
Sample Rating Trend

ISO

Direct Strip Mill/Finishing SH7 HYDRAULIC SYSTEM (DSC010) (S/N 1000016488)

Hydraulic System

HOUGHTON HOUGHTO-SAFE 620 (15000 LTR)





DIAGNOSIS

Recommendation

We advise that you perform a filter service, and use off-line filtration to improve the cleanliness of the system fluid. We recommend an early resample to monitor this condition.

Wear

All component wear rates are normal.

Contamination

There is a moderate amount of particulates (2 to 100 microns in size) present in the oil. The system cleanliness is above the acceptable limit for the target ISO 4406 cleanliness code.

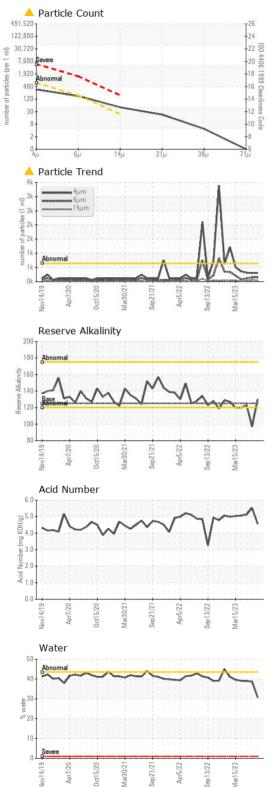
Fluid Condition

The AN level is acceptable for this fluid. The pH level of this fluid is within the acceptable limits. The reserve alkalinity of this fluid is acceptable. The water concentration level is acceptable for this fluid. The oil is still serviceable provided that the contaminant(s) can be reduced to acceptable levels.

SAMPLE INFORM	MATION	method	limit/base	current	history1	history2
Sample Number		Client Info		WC0780834	WC0813659	WC0780843
Sample Date		Client Info		08 Aug 2023	21 Jun 2023	15 May 2023
Machine Age	hrs	Client Info		0	0	0
Oil Age	hrs	Client Info		0	0	0
Oil Changed		Client Info		N/A	N/A	N/A
Sample Status				ABNORMAL	ABNORMAL	ATTENTION
WEAR METALS		method	limit/base	current	history1	history2
Iron	ppm	ASTM D5185(m)	>40	0	<1	<1
Chromium	ppm	ASTM D5185(m)	>4	0	<1	<1
Nickel	ppm	ASTM D5185(m)	>20	0	0	0
Titanium	ppm	ASTM D5185(m)		0	0	0
Silver	ppm	ASTM D5185(m)		<1	0	0
Aluminum	ppm	ASTM D5185(m)	>4	0	0	<1
Lead	ppm	ASTM D5185(m)	>10	0	0	0
Copper	ppm	ASTM D5185(m)		<1	1	3
Tin	ppm	ASTM D5185(m)	>4	0	0	0
Antimony	ppm	ASTM D5185(m)		0	0	0
Vanadium	ppm	ASTM D5185(m)		0	0	0
Beryllium	ppm	ASTM D5185(m)		0	0	0
Cadmium	ppm	ASTM D5185(m)		0	0	0
ADDITIVES		method	limit/base	current	history1	history2
Boron	ppm	ASTM D5185(m)		2	<1	1
Barium	ppm	ASTM D5185(m)		1	0	0
Molybdenum	ppm	ASTM D5185(m)		0	<1	3
Managanasa				•		
Manganese	ppm	ASTM D5185(m)		0	0	0
Magnesium	ppm ppm	ASTM D5185(m) ASTM D5185(m)		2	0 <1	0 <1
		, ,		-		
Magnesium	ppm	ASTM D5185(m)		2	<1	<1
Magnesium Calcium	ppm	ASTM D5185(m) ASTM D5185(m)		2 2	<1 <1	<1
Magnesium Calcium Phosphorus	ppm ppm ppm	ASTM D5185(m) ASTM D5185(m) ASTM D5185(m)		2 2 <1	<1 <1 <1	<1 1 10
Magnesium Calcium Phosphorus Zinc	ppm ppm ppm	ASTM D5185(m) ASTM D5185(m) ASTM D5185(m) ASTM D5185(m)		2 2 <1 0	<1 <1 <1 0	<1 1 10 0
Magnesium Calcium Phosphorus Zinc Sulfur	ppm ppm ppm ppm ppm	ASTM D5185(m) ASTM D5185(m) ASTM D5185(m) ASTM D5185(m) ASTM D5185(m)	limit/base	2 2 <1 0 55	<1 <1 <1 0 7	<1 1 10 0 7
Magnesium Calcium Phosphorus Zinc Sulfur Lithium	ppm ppm ppm ppm ppm	ASTM D5185(m)	limit/base >20	2 2 <1 0 55 <1	<1 <1 <1 0 7 <1	<1 1 10 0 7 <1
Magnesium Calcium Phosphorus Zinc Sulfur Lithium CONTAMINANTS Silicon	ppm ppm ppm ppm ppm ppm	ASTM D5185(m) ASTM D5185(m) ASTM D5185(m) ASTM D5185(m) ASTM D5185(m) ASTM D5185(m) MASTM D5185(m) MEthod ASTM D5185(m)	>20	2 2 <1 0 55 <1 current <1	<1 <1 <1 <1 0 7 <1 history1 0	<1 1 10 0 7 <1 history2
Magnesium Calcium Phosphorus Zinc Sulfur Lithium CONTAMINANTS	ppm ppm ppm ppm ppm ppm	ASTM D5185(m) method	>20	2 2 <1 0 55 <1	<1 <1 <1 <1 <1 <1 <1 <1 <1 <1 <1 <1 <1 <	<1 1 10 0 7 <1 history2
Magnesium Calcium Phosphorus Zinc Sulfur Lithium CONTAMINANTS Silicon Sodium	ppm ppm ppm ppm ppm ppm	ASTM D5185(m) ASTM D5185(m) ASTM D5185(m) ASTM D5185(m) ASTM D5185(m) ASTM D5185(m) METHOD METHOD ASTM D5185(m) ASTM D5185(m) ASTM D5185(m)	>20	2 2 <1 0 55 <1 current <1 14	<1 <1 <1 <1 0 7 <1 history1 0 32	<1 1 10 0 7 <1 history2 <1 75
Magnesium Calcium Phosphorus Zinc Sulfur Lithium CONTAMINANTS Silicon Sodium Potassium	ppm ppm ppm ppm ppm ppm ppm	ASTM D5185(m) ASTM D5185(m) ASTM D5185(m) ASTM D5185(m) ASTM D5185(m) ASTM D5185(m) METHOD ASTM D5185(m) ASTM D5185(m) ASTM D5185(m) ASTM D5185(m) ASTM D5185(m) ASTM D5185(m)	>20 >20	2 2 <1 0 55 <1 current <1 14 20	<1 <1 <1 <1 0 7 <1 history1 0 32 16	<1 1 10 0 7 <1 history2 <1 75 96
Magnesium Calcium Phosphorus Zinc Sulfur Lithium CONTAMINANTS Silicon Sodium Potassium Water	ppm ppm ppm ppm ppm ppm ppm ppm ppm ppm	ASTM D5185(m) ASTM D5185(m) ASTM D5185(m) ASTM D5185(m) ASTM D5185(m) ASTM D5185(m) METHOD ASTM D5185(m)	>20 >20 >43.5	2 2 <1 0 55 <1 current <1 14 20 30.7	<1 <1 <1 <1 0 7 <1 history1 0 32 16 38.7	<1 1 10 0 7 <1 history2 <1 75 96 39.0
Magnesium Calcium Phosphorus Zinc Sulfur Lithium CONTAMINANTS Silicon Sodium Potassium Water ppm Water	ppm ppm ppm ppm ppm ppm ppm ppm ppm ppm	ASTM D5185(m) ASTM D5185(m) ASTM D5185(m) ASTM D5185(m) ASTM D5185(m) ASTM D5185(m) METHOD METHOD ASTM D5185(m)	>20 >20 >43.5 >435000	2 2 <1 0 55 <1 current <1 14 20 30.7 307000	<1 <1 <1 <1 0 7 <1 history1 0 32 16 38.7 387000	<1 1 10 0 7 <1 history2 <1 75 96 39.0 390000
Magnesium Calcium Phosphorus Zinc Sulfur Lithium CONTAMINANTS Silicon Sodium Potassium Water ppm Water FLUID CLEANLIN Particles >4µm	ppm ppm ppm ppm ppm ppm ppm ppm ppm ppm	ASTM D5185(m) ASTM D6304* ASTM D6304*	>20 >20 >43.5 >435000 limit/base	2 2 <1 0 55 <1 current <1 14 20 30.7 307000 current	<1 <1 <1 <1 0 7 <1	<1 1 10 0 7 <1 history2 <1 75 96 39.0 390000 history2
Magnesium Calcium Phosphorus Zinc Sulfur Lithium CONTAMINANTS Silicon Sodium Potassium Water ppm Water FLUID CLEANLIN	ppm ppm ppm ppm ppm ppm ppm ppm ppm ppm	ASTM D5185(m) ASTM D5185(m) ASTM D5185(m) ASTM D5185(m) ASTM D5185(m) ASTM D5185(m) METHOD METHOD ASTM D5185(m) ASTM D5185(m) ASTM D5185(m) ASTM D5185(m) ASTM D5185(m) ASTM D5185(m) ASTM D6304* METHOD ASTM D6304* METHOD ASTM D6304*	>20 >20 >43.5 >435000 limit/base >640	2 2 <1 0 55 <1 current <1 14 20 30.7 307000 current 305	<1 <1 <1 <1 0 7 <1	<1 1 10 0 7 <1 history2 <1 75 96 39.0 390000 history2 310
Magnesium Calcium Phosphorus Zinc Sulfur Lithium CONTAMINANTS Silicon Sodium Potassium Water ppm Water FLUID CLEANLIN Particles >4µm Particles >6µm	ppm ppm ppm ppm ppm ppm ppm ppm ppm ppm	ASTM D5185(m) ASTM D5185(m) ASTM D5185(m) ASTM D5185(m) ASTM D5185(m) ASTM D5185(m) METHOD ASTM D5185(m) ASTM D5185(m) ASTM D5185(m) ASTM D5185(m) ASTM D5185(m) ASTM D6304* ASTM D6304* ASTM D6304* ASTM D7647 ASTM D7647 ASTM D7647	>20 >20 >43.5 >435000 limit/base >640 >160 >20	2 2 <1 0 55 <1 current <1 14 20 30.7 307000 current 305 147 43	<1 <1 <1 0 7 <1 history1 0 32 16 38.7 387000 history1 306 147 ▲ 54	<1 1 10 0 7 <1 history2 <1 75 96 39.0 390000 history2 310 106 17
Magnesium Calcium Phosphorus Zinc Sulfur Lithium CONTAMINANTS Silicon Sodium Potassium Water ppm Water FLUID CLEANLIN Particles >4µm Particles >14µm Particles >21µm	ppm ppm ppm ppm ppm ppm ppm ppm ppm ppm	ASTM D5185(m) ASTM D5185(m) ASTM D5185(m) ASTM D5185(m) ASTM D5185(m) ASTM D5185(m) METHOD ASTM D5185(m) ASTM D5185(m) ASTM D5185(m) ASTM D5185(m) ASTM D5185(m) ASTM D5185(m) ASTM D6304* ASTM D6304* METHOD ASTM D7647 ASTM D7647	>20 >20 >43.5 >435000 limit/base >640 >160 >20	2 2 <1 0 55 <1 current <1 14 20 30.7 307000 current 305 147	<1 <1 <1 <1 0 7 <1 history1 0 32 16 38.7 387000 history1 306 147	<1 1 10 0 7 <1 history2 <1 75 96 39.0 390000 history2 310 106
Magnesium Calcium Phosphorus Zinc Sulfur Lithium CONTAMINANTS Silicon Sodium Potassium Water ppm Water FLUID CLEANLIN Particles >4µm Particles >6µm Particles >14µm	ppm ppm ppm ppm ppm ppm ppm ppm ppm ppm	ASTM D5185(m) ASTM D5185(m) ASTM D5185(m) ASTM D5185(m) ASTM D5185(m) ASTM D5185(m) MASTM D5185(m) ASTM D5185(m) ASTM D5185(m) ASTM D5185(m) ASTM D5185(m) ASTM D5185(m) ASTM D6304* ASTM D6304* ASTM D6304* ASTM D7647 ASTM D7647 ASTM D7647 ASTM D7647	>20 >20 >43.5 >435000 limit/base >640 >160 >20 >4	2 2 2 <1 0 55 <1 current <1 14 20 30.7 307000 current 305 147 43 19	<1 <1 <1 <1 0 7 <1 history1 0 32 16 38.7 387000 history1 306 147 ▲ 54 ▲ 25	<1 1 10 0 7 <1 history2 <1 75 96 39.0 390000 history2 310 106 17 9



OIL ANALYSIS REPORT



FLUID DEGRADA	TION	method	limit/base	current	history1	history2
Acid Number (AN)	mg KOH/g	ASTM D974*		4.56	5.52	5.13
Alkiline Reserve (Oils)	ml KOH/g	ASTM D1121*	125	130	△ 97	123
VISUAL		method	limit/base	current	history1	history2
White Metal	scalar	Visual*	NONE	NONE	NONE	NONE
Yellow Metal	scalar	Visual*	NONE	NONE	NONE	NONE
Precipitate	scalar	Visual*	NONE	NONE	NONE	NONE
Silt	scalar	Visual*	NONE	NONE	NONE	NONE
Debris	scalar	Visual*	NONE	NONE	NONE	NONE
Sand/Dirt	scalar	Visual*	NONE	NONE	NONE	NONE
Appearance	scalar	Visual*	NORML	FRGLY	FRGLY	FRGLY
Odor	scalar	Visual*	NORML	NORML	NORML	NORML
Emulsified Water	scalar	Visual*	>43.5	>10%	>10%	>10%
Free Water	scalar	Visual*		NEG	NEG	NEG
FLUID PROPERT	IES	method	limit/base	current	history1	history2
рН	Scale 0-14	ASTM D1287*		9.56	9.21	9.47
Visc @ 40°C	cSt	ASTM D7279(m)		43.1	43.9	45.2
SAMPLE IMAGES	3	method	limit/base	current	history1	history2
Color						and the state of t
Bottom						



CALA ISO 17025:2017 Accredited Laboratory

Laboratory Sample No. Lab Number Unique Number

: 5620564

: WC0780834 : 02575513

Received Diagnosed

: 11 Aug 2023 : 22 Aug 2023 Diagnostician : Kevin Marson

: WearCheck - C8-1175 Appleby Line, Burlington, ON L7L 5H9 ALGOMA STEEL INC. - STORES DEPT. 301 WALLACE TERRACE SAULT STE MARIE, ON

CA P6C 1K8 Contact: Algoma Reliability

Test Package: IND 2 (Additional Tests: KF, pH, ReserveAlk, TAN Man) To discuss this sample report, contact Customer Service at 1-800-268-2131. Test denoted (*) outside scope of accreditation, (m) method modified, (e) tested at external lab.

Validity of results and interpretation are based on the sample and information as supplied.

algomareliability@algoma.com T: (705)206-1059 F: (705)945-3585

Report Id: ALGSSM [WCAMIS] 02575513 (Generated: 08/22/2023 09:21:07) Rev: 3

Contact/Location: Maintenance Technology - Algoma Reliability - ALGSSM