

OIL ANALYSIS REPORT

Sample Rating Trend

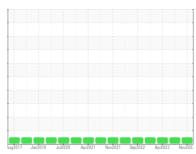
NORMAL

Power Generation V837270 STANDBY POWER GENERATION 4160B PACKAGE

Component

Diesel Engine

MOBIL DELVAC MX EXTRA 0W40 (--- GAL)





Recommendation

Resample at the next service interval to monitor.

All component wear rates are normal.

Contamination

There is no indication of any contamination in the

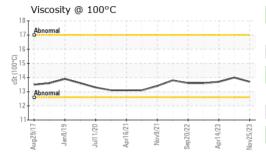
Fluid Condition

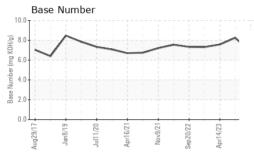
The condition of the oil is acceptable for the time in service.

	MATION	method	limit/base	current	history1	history2
Sample Number		Client Info		PP13932690	PP13869146	PP13854055
Sample Date		Client Info		25 Nov 2023	30 May 2023	14 Apr 2023
Machine Age	hrs	Client Info		0	0 Way 2023	0
Oil Age	hrs	Client Info		0	0	0
Oil Changed	1113	Client Info		N/A	N/A	N/A
Sample Status		Ciletit iiiio		NORMAL	NORMAL	NORMAL
·		.1	1			
CONTAMINATIO	N	method	limit/base	current	history1	history2
Fuel		WC Method	>5	<1.0	<1.0	<1.0
Water		WC Method	>0.2	NEG	NEG	NEG
Glycol		WC Method		NEG	NEG	NEG
WEAR METALS		method	limit/base	current	history1	history2
Iron	ppm	ASTM D5185(m)	>100	3	3	3
Chromium	ppm	ASTM D5185(m)	>20	0	0	0
Nickel	ppm	ASTM D5185(m)	>4	<1	<1	0
Titanium	ppm	ASTM D5185(m)		0	0	<1
Silver	ppm	ASTM D5185(m)	>3	<1	<1	0
Aluminum	ppm	ASTM D5185(m)	>20	2	2	2
Lead	ppm	ASTM D5185(m)	>40	<1	<1	<1
Copper	ppm	ASTM D5185(m)	>330	3	4	5
Tin	ppm	ASTM D5185(m)	>15	0	<1	<1
Antimony	ppm	ASTM D5185(m)		0	0	0
Vanadium	ppm	ASTM D5185(m)		0	0	0
Beryllium	ppm	ASTM D5185(m)		0	0	0
Cadmium	ppm	ASTM D5185(m)		0	0	0
ADDITIVES		method	limit/base	current	history1	history2
Б				•	0	
Boron	ppm	ASTM D5185(m)		2	2	2
Boron Barium	ppm ppm	ASTM D5185(m) ASTM D5185(m)		2 <1	0	0
		. ,				
Barium	ppm	ASTM D5185(m)		<1	0	0
Barium Molybdenum	ppm ppm	ASTM D5185(m) ASTM D5185(m)		<1 0	0 <1	0
Barium Molybdenum Manganese	ppm ppm	ASTM D5185(m) ASTM D5185(m) ASTM D5185(m)		<1 0 0	0 <1 0	0 0 <1
Barium Molybdenum Manganese Magnesium	ppm ppm ppm	ASTM D5185(m) ASTM D5185(m) ASTM D5185(m) ASTM D5185(m)		<1 0 0 8	0 <1 0 8	0 0 <1 6
Barium Molybdenum Manganese Magnesium Calcium	ppm ppm ppm ppm	ASTM D5185(m) ASTM D5185(m) ASTM D5185(m) ASTM D5185(m) ASTM D5185(m)		<1 0 0 8 2155	0 <1 0 8 2111	0 0 <1 6 2244
Barium Molybdenum Manganese Magnesium Calcium Phosphorus	ppm ppm ppm ppm ppm ppm	ASTM D5185(m) ASTM D5185(m) ASTM D5185(m) ASTM D5185(m) ASTM D5185(m) ASTM D5185(m)		<1 0 0 8 2155 907	0 <1 0 8 2111 954	0 0 <1 6 2244 1014
Barium Molybdenum Manganese Magnesium Calcium Phosphorus Zinc	ppm ppm ppm ppm ppm ppm	ASTM D5185(m)		<1 0 0 8 2155 907 1091	0 <1 0 8 2111 954 1053	0 0 <1 6 2244 1014 1075
Barium Molybdenum Manganese Magnesium Calcium Phosphorus Zinc Sulfur	ppm ppm ppm ppm ppm ppm ppm ppm	ASTM D5185(m)	limit/base	<1 0 0 8 2155 907 1091 3018	0 <1 0 8 2111 954 1053 3044	0 0 <1 6 2244 1014 1075 3132
Barium Molybdenum Manganese Magnesium Calcium Phosphorus Zinc Sulfur Lithium	ppm ppm ppm ppm ppm ppm ppm ppm	ASTM D5185(m)	limit/base >25	<1 0 0 8 2155 907 1091 3018 <1 current	0 <1 0 8 2111 954 1053 3044 <1 history1 15	0 0 <1 6 2244 1014 1075 3132 <1 history2
Barium Molybdenum Manganese Magnesium Calcium Phosphorus Zinc Sulfur Lithium CONTAMINANTS	ppm ppm ppm ppm ppm ppm ppm ppm	ASTM D5185(m)		<1 0 0 8 2155 907 1091 3018 <1	0 <1 0 8 2111 954 1053 3044 <1 history1	0 0 <1 6 2244 1014 1075 3132 <1
Barium Molybdenum Manganese Magnesium Calcium Phosphorus Zinc Sulfur Lithium CONTAMINANTS Silicon	ppm ppm ppm ppm ppm ppm ppm ppm ppm	ASTM D5185(m)		<1 0 0 8 2155 907 1091 3018 <1 current	0 <1 0 8 2111 954 1053 3044 <1 history1 15	0 0 <1 6 2244 1014 1075 3132 <1 history2
Barium Molybdenum Manganese Magnesium Calcium Phosphorus Zinc Sulfur Lithium CONTAMINANTS Silicon Sodium	ppm	ASTM D5185(m)	>25	<1 0 0 8 2155 907 1091 3018 <1 current 5	0 <1 0 8 2111 954 1053 3044 <1 history1 15 2	0 0 0 <1 6 2244 1014 1075 3132 <1 history2
Barium Molybdenum Manganese Magnesium Calcium Phosphorus Zinc Sulfur Lithium CONTAMINANTS Silicon Sodium Potassium	ppm	ASTM D5185(m)	>25 >20	<1 0 0 8 2155 907 1091 3018 <1 current 5 2 0	0 <1 0 8 2111 954 1053 3044 <1 history1 15 2 <1	0 0 0 <1 6 2244 1014 1075 3132 <1 history2
Barium Molybdenum Manganese Magnesium Calcium Phosphorus Zinc Sulfur Lithium CONTAMINANTS Silicon Sodium Potassium INFRA-RED	ppm ppm ppm ppm ppm ppm ppm ppm ppm ppm	ASTM D5185(m)	>25 >20 limit/base	<1 0 0 8 2155 907 1091 3018 <1 current 5 2 0 current	0 <1 0 8 2111 954 1053 3044 <1 history1 15 2 <1 history1	0 0 0 <1 6 2244 1014 1075 3132 <1 history2



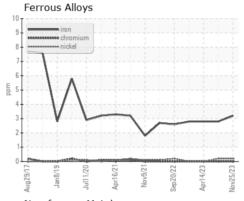
OIL ANALYSIS REPORT

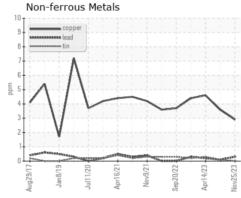


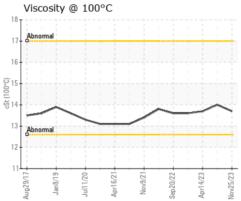


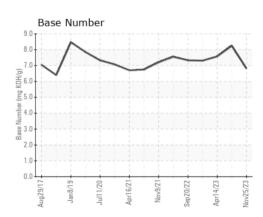
FLUID DEGRADA	ATION	method	limit/base	current	history1	history2
Oxidation Base Number (BN)	Abs/.1mm mg KOH/g	ASTM D7414* ASTM D2896*	>25	14.5 6.81	12.5 8.25	13.0 7.58
VISUAL		method	limit/base	current	history1	history2
Emulsified Water Free Water	scalar	Visual* Visual*	>0.2	NEG NEG	NEG NEG	NEG NEG
FLUID PROPER	TIES	method	limit/base	current	history1	history2
Visc @ 100°C	cSt	ASTM D7279(m)		13.7	14.0	13.7

GRAPHS











CALA ISO 17025:2017 Accredited Laboratory

Laboratory Sample No. Lab Number **Unique Number** Test Package : MAR 2

: PP13932690 : 02601386 : 5694471

: WearCheck - C8-1175 Appleby Line, Burlington, ON L7L 5H9

Received Diagnosed

: 07 Dec 2023

: 09 Dec 2023 Diagnostician : Kevin Marson

ExxonMobil Canada East Ltd. Hebron-Materials and Repair Coordin, Suite 1000, 100 New Gow

St. John`s, NL CA A1C 6K3

Contact: Liam Maher liam.m.maher@exxonmobil.com T: (709)273-3729

To discuss this sample report, contact Customer Service at 1-800-268-2131. Test denoted (*) outside scope of accreditation, (m) method modified, (e) tested at external lab. Validity of results and interpretation are based on the sample and information as supplied.

Contact/Location: Liam Maher - EXXSTJ