

OIL ANALYSIS REPORT

Sample Rating Trend



Machine Id

PBK G UGBR/THBR

Component **Bearing**

MOBIL DTE OIL HVY MEDIUM (170 LTR)

DIAGNOSIS	υ	IΑ	GI	AC.	S	IS
-----------	---	----	----	-----	---	----

Recommendation

We advise that you check for the source of water entry. Check seals and/or filters for points of contaminant entry. The air breather requires service. If unrated, we recommend that you replace with a suitable micron rated and/or desiccant air breather. If rated, we recommend that you service/replace the breather. We advise that you follow the water drain-off procedure for this component. We recommend an early resample to monitor this condition.

Wear

Copper ppm levels are abnormal. Bearing wear is indicated.

Contamination

Free water present.

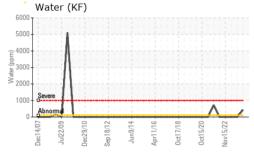
Fluid Condition

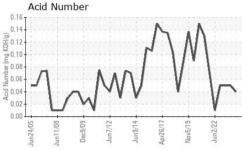
The AN level is acceptable for this fluid. The oil is still serviceable provided that the contaminant(s) can be reduced to acceptable levels.

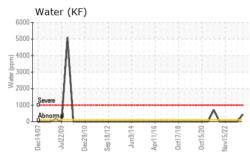
SAMPLE INFORM	MATION	method	limit/base	current	history1	history2
Sample Number		Client Info		WC0706175	WC0455749	WC0455716
Sample Date		Client Info		23 Apr 2024	01 Feb 2024	24 May 2023
Machine Age	hrs	Client Info		0	0	0
Oil Age	hrs	Client Info		0	0	0
Oil Changed		Client Info		N/A	N/A	N/A
Sample Status				ABNORMAL	ABNORMAL	SEVERE
WEAR METALS		method	limit/base	current	history1	history2
PQ		ASTM D8184*		8	0	0
Iron	ppm	ASTM D5185(m)	>63	8	8	8
Chromium	ppm	ASTM D5185(m)	>20	0	0	0
Nickel	ppm	. ,		<1	0	<1
Titanium	ppm	ASTM D5185(m)		0	0	0
Silver	ppm	ASTM D5185(m)		0	0	0
Aluminum	ppm	ASTM D5185(m)	>2	<1	0	<1
Lead	ppm	ASTM D5185(m)	>161	10	11	43
Copper	ppm	ASTM D5185(m)	>13	<u>^</u> 19	<u> 1</u> 9	<u> </u>
Tin	ppm	ASTM D5185(m)	>27	0	0	<1
Antimony	ppm	ASTM D5185(m)		0	0	<1
Vanadium	ppm	ASTM D5185(m)		0	0	0
Beryllium	ppm	ASTM D5185(m)		0	0	0
Cadmium	ppm	ASTM D5185(m)		0	0	<1
ADDITIVES		method	limit/base	current	history1	history2
Boron	ppm	ASTM D5185(m)		0	0	0
Barium	ppm	ASTM D5185(m)		0	0	0
Molybdenum	ppm	ASTM D5185(m)		0	0	0
Manganese	ppm	ASTM D5185(m)		0	0	<1
Magnesium	ppm	ASTM D5185(m)		<1	0	0
Calcium	ppm	ASTM D5185(m)		0	0	0
Phosphorus						139
	DDIII	ASTM D5185(m)		123	120	
	ppm	ASTM D5185(m) ASTM D5185(m)		123 20	120 20	
Zinc	ppm	ASTM D5185(m)			20	28
		(/		20		
Zinc Sulfur	ppm ppm ppm	ASTM D5185(m) ASTM D5185(m)	limit/base	20 1271	20 1253	28 1322
Zinc Sulfur Lithium	ppm ppm ppm	ASTM D5185(m) ASTM D5185(m) ASTM D5185(m)	limit/base >12	20 1271 <1	20 1253 <1	28 1322 <1
Zinc Sulfur Lithium CONTAMINANTS	ppm ppm ppm	ASTM D5185(m) ASTM D5185(m) ASTM D5185(m) method		20 1271 <1 current	20 1253 <1 history1	28 1322 <1 history2
Zinc Sulfur Lithium CONTAMINANTS Silicon	ppm ppm ppm	ASTM D5185(m) ASTM D5185(m) ASTM D5185(m) method ASTM D5185(m)		20 1271 <1 current	20 1253 <1 history1	28 1322 <1 history2
Zinc Sulfur Lithium CONTAMINANTS Silicon Sodium	ppm ppm ppm	ASTM D5185(m) ASTM D5185(m) ASTM D5185(m) method ASTM D5185(m) ASTM D5185(m)	>12	20 1271 <1 current <1	20 1253 <1 history1 0	28 1322 <1 history2 <1 0
Zinc Sulfur Lithium CONTAMINANTS Silicon Sodium Potassium	ppm ppm ppm ppm ppm	ASTM D5185(m) ASTM D5185(m) ASTM D5185(m) method ASTM D5185(m) ASTM D5185(m) ASTM D5185(m) ASTM D5185(m)	>12	20 1271 <1 current <1 0 <1	20 1253 <1 history1 0 0	28 1322 <1 history2 <1 0
Zinc Sulfur Lithium CONTAMINANTS Silicon Sodium Potassium Water	ppm ppm ppm ppm ppm ppm ppm ppm	ASTM D5185(m) ASTM D5185(m) ASTM D5185(m) method ASTM D5185(m) ASTM D5185(m) ASTM D5185(m) ASTM D5185(m) ASTM D6304*	>12	20 1271 <1 current <1 0 <1 0.042	20 1253 <1 history1 0 0 0	28 1322 <1 history2 <1 0 0

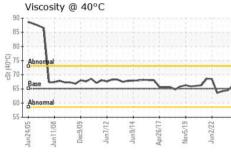


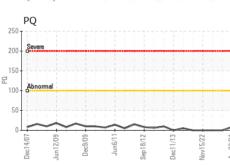
OIL ANALYSIS REPORT











VISUAL		method	limit/base	current	history1	history2
White Metal	scalar	Visual*	NONE	NONE	NONE	NONE
Yellow Metal	scalar	Visual*	NONE	NONE	NONE	NONE
Precipitate	scalar	Visual*	NONE	VLITE	VLITE	NONE
Silt	scalar	Visual*	NONE	NONE	NONE	NONE
Debris	scalar	Visual*	NONE	NONE	NONE	NONE
Sand/Dirt	scalar	Visual*	NONE	NONE	NONE	NONE
Appearance	scalar	Visual*	NORML	WGOIL	▲ WGOIL	▲ WGOIL
Odor	scalar	Visual*	NORML	NORML	NORML	NORML
Emulsified Water	scalar	Visual*	>2	1%	.5%	.2%
Free Water	scalar	Visual*		1 %	<u></u> 5%	<u></u> 5%
ELLUD DDODEDT	150					

FLUID PROPER	RIIES	method	iimit/base	current	nistory i	nistory
Visc @ 40°C	cSt	ASTM D7279(m)	65.1	66.1	64.5	64.2

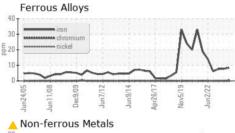
SAMPLE IMAGES	method	limit/base	current	history1	history2

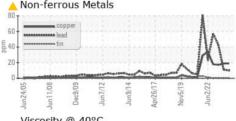
Color

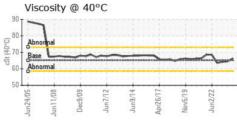


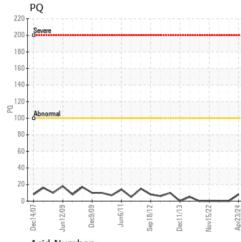


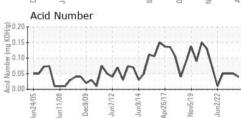
















Accredited Laboratory

Laboratory Sample No.

Lab Number $\textbf{Unique Number} \quad : 5800474$

: WearCheck - C8-1175 Appleby Line, Burlington, ON L7L 5H9 : WC0706175

: 02642935

Received : 19 Jun 2024 **Tested** : 21 Jun 2024 Diagnosed : 21 Jun 2024 - Kevin Marson

Test Package : IND 2 (Additional Tests: KF, TAN Man)

To discuss this sample report, contact Customer Service at 1-800-268-2131. Test denoted (*) outside scope of accreditation, (m) method modified, (e) tested at external lab. Validity of results and interpretation are based on the sample and information as supplied.

NEWFOUNDLAND POWER INC.

50 DUFFY PLACE, PO BOX 8910 ST. JOHNS, NL CA A1B 3P6

Contact: Paul Martin pmartin@newfoundlandpower.com

> T: F: (709)737-2926

Submitted By: Corey Frizzell