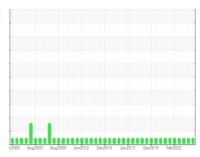


OIL ANALYSIS REPORT

Sample Rating Trend







SCV G1 EXBR

Bearing

MOBIL DTE OIL HVY MEDIUM (16 LTR)

DIAGNOSIS

Recommendation

Resample at the next service interval to monitor.

Wear

All component wear rates are normal.

Contamination

There is no indication of any contamination in the oil.

Fluid Condition

The AN level is acceptable for this fluid. The condition of the oil is suitable for further service.

SAMPLE INFOR	MATION	method	limit/base	current	history1	history2
Sample Number		Client Info		WC0706235	WC0706199	WC0445323
Sample Date		Client Info		18 Jun 2024	05 Feb 2024	05 Jun 2023
Machine Age	hrs	Client Info		0	0	0
Oil Age	hrs	Client Info		0	0	0
Oil Changed		Client Info		N/A	N/A	N/A
Sample Status				NORMAL	NORMAL	NORMAL
CONTAMINATIO	N	method	limit/base	current	history1	history2
Water		WC Method	>2	NEG	NEG	NEG
WEAR METALS		method	limit/base	current	history1	history2
PQ		ASTM D8184*		0	0	0
Iron	ppm	ASTM D5185(m)	>63	1	1	1
Chromium	ppm	ASTM D5185(m)	>20	0	0	0
Nickel	ppm	ASTM D5185(m)	>20	<1	<1	<1
Titanium	ppm	ASTM D5185(m)		0	0	0
Silver	ppm	ASTM D5185(m)		0	0	0
Aluminum	ppm	ASTM D5185(m)	>2	<1	<1	<1
Lead	ppm	ASTM D5185(m)	>161	8	7	7
Copper	ppm	ASTM D5185(m)	>13	2	1	1
Tin	ppm	ASTM D5185(m)	>27	6	5	5
Antimony	ppm	ASTM D5185(m)		0	0	<1
Vanadium	ppm	ASTM D5185(m)		0	0	0
Beryllium	ppm	ASTM D5185(m)		0	0	0
Cadmium	ppm	ASTM D5185(m)		0	0	0
ADDITIVES		method	limit/base	current	history1	history2
Boron	ppm	ASTM D5185(m)		<1	0	<1
Barium	ppm	ASTM D5185(m)		0	0	0
Molybdenum	ppm	ASTM D5185(m)		0	0	0
Manganese	ppm	ASTM D5185(m)		0	0	0
Magnesium	ppm	ASTM D5185(m)		<1	<1	0
Calcium	ppm	ASTM D5185(m)		<1	<1	0
Phosphorus	ppm	ASTM D5185(m)		7	10	6
Zinc	ppm	ASTM D5185(m)		6	6	6
Sulfur	ppm	ASTM D5185(m)		1989	2098	2101
Lithium	ppm	ASTM D5185(m)		<1	<1	<1
CONTAMINANTS	3	method	limit/base	current	history1	history2
Silicon	ppm	ASTM D5185(m)	>12	<1	<1	<1
Sodium	ppm	ASTM D5185(m)		<1	0	<1
Potassium	ppm	ASTM D5185(m)	>20	2	<1	<1
FLUID DEGRADA	ATION	method	limit/base	current	history1	history2

0.14

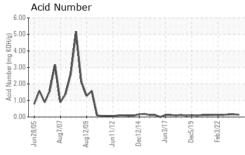
Acid Number (AN) mg KOH/g ASTM D974*

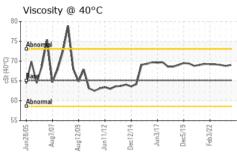
0.16

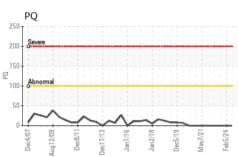
0.15



OIL ANALYSIS REPORT








VISUAL		method				history2
White Metal	scalar	Visual*	NONE	NONE	NONE	NONE
Yellow Metal	scalar	Visual*	NONE	NONE	NONE	NONE
Precipitate	scalar	Visual*	NONE	NONE	NONE	NONE
Silt	scalar	Visual*	NONE	NONE	NONE	NONE
Debris	scalar	Visual*	NONE	NONE	NONE	NONE
Sand/Dirt	scalar	Visual*	NONE	NONE	NONE	NONE
Appearance	scalar	Visual*	NORML	NORML	NORML	NORML
Odor	scalar	Visual*	NORML	NORML	NORML	NORML
Emulsified Water	scalar	Visual*	>2	NEG	NEG	NEG
Free Water	scalar	Visual*		NEG	NEG	NEG
FLUID PROPERTIES		method	limit/base	current	history1	history2

FLUID PROPER	HES	metnoa	ilmit/base	current	nistory i	nistory2
Visc @ 40°C	cSt	ASTM D7279(m)	65.1	69.0	68.8	69.0

SAMPLE IMAGES	method		history2

Color





GRAPHS Ferrous Alloys PQ 220 180 160 140 2 120 2 100 Non-ferrous Metals 80 60 40 Viscosity @ 40°C Acid Number (6.00 (0.00)

: 20 Jun 2024 - Kevin Marson





Laboratory

Sample No. Lab Number : 02642959 Unique Number : 5800498

: WC0706235

: WearCheck - C8-1175 Appleby Line, Burlington, ON L7L 5H9 : 19 Jun 2024 Received : 20 Jun 2024

Tested Diagnosed

Test Package : IND 2 (Additional Tests: TAN Man) To discuss this sample report, contact Customer Service at 1-800-268-2131.

Test denoted (*) outside scope of accreditation, (m) method modified, (e) tested at external lab. Validity of results and interpretation are based on the sample and information as supplied.

NEWFOUNDLAND POWER INC.

50 DUFFY PLACE, PO BOX 8910 ST. JOHNS, NL CA A1B 3P6

Contact: Paul Martin pmartin@newfoundlandpower.com

> T: F: (709)737-2926

Submitted By: Shane Reid