

OIL ANALYSIS REPORT

Sample Rating Trend

NORMAL

Machine Id [C-GHHX] BOMBARDIER DHC-8-402 C-GHHX

Right Jet Turbine

{not provided} (--- GAL)

DIAGNOSIS

Recommendation

Resample at the next service interval to monitor. NOTE: Please provide information regarding reservoir capacity, filter type and micron rating with next sample. Please specify the brand, type, and viscosity of the oil on your next sample.

Wear

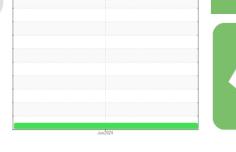
All component wear rates are normal. The ferrography results are normal indicating no abnormal wear in the system.

Contaminants

The water content is negligible. There is no indication of any contamination in the oil.

Oil Condition

The AN level is acceptable for this fluid. The condition of the oil is suitable for further service.

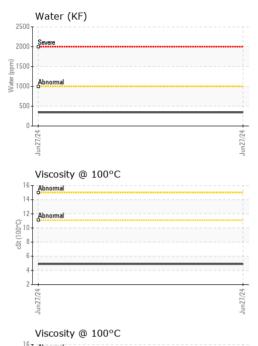


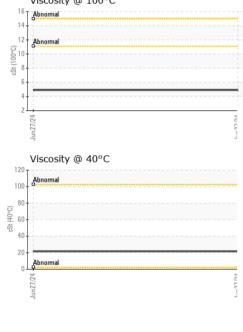


SAMPLE INFORM	IATION	method	limit/base	current	history1	history2
Sample Number		Client Info		WC0954075		
Sample Date		Client Info		27 Jun 2024		
TSN	hrs	Client Info		0		
TSO	hrs	Client Info		0		
Oil Age	hrs	Client Info		0		
Oil Changed		Client Info		N/A		
Sample Status				NORMAL		
WEAR METALS		method	limit/base	current	history1	history2
Iron	ppm	ASTM D5185(m)	>8	0		
Chromium	ppm	ASTM D5185(m)	>2	0		
Nickel	ppm	ASTM D5185(m)	>2	<1		
Titanium	ppm	ASTM D5185(m)	>2	0		
Silver	ppm	ASTM D5185(m)	>2	0		
Aluminum	ppm	ASTM D5185(m)	>2	<1		
Lead	ppm	ASTM D5185(m)	>3	0		
Copper	ppm	ASTM D5185(m)	>3	<1		
Tin	ppm	ASTM D5185(m)	>2	0		
Antimony	ppm	ASTM D5185(m)		0		
Vanadium	ppm	ASTM D5185(m)		0		
Beryllium	ppm	ASTM D5185(m)		0		
Cadmium	ppm	ASTM D5185(m)		0		
ADDITIVES		method	limit/base	current	history1	history2
Boron	ppm	ASTM D5185(m)		<1		
Barium	ppm	ASTM D5185(m)		0		
Molybdenum	ppm	ASTM D5185(m)		0		
Manganese	ppm	ASTM D5185(m)		0		
Magnesium	ppm	ASTM D5185(m)		0		
Calcium	ppm	ASTM D5185(m)		0		
Phosphorus	ppm	ASTM D5185(m)		2625		
Zinc	ppm	ASTM D5185(m)		<1		
Sulfur	ppm	ASTM D5185(m)		2		
Lithium	ppm	ASTM D5185(m)		<1		
CONTAMINANTS	i i	method	limit/base	current	history1	history2
Silicon	ppm	ASTM D5185(m)	>8	3		
Sodium	ppm	ASTM D5185(m)		0		
Potassium	ppm	ASTM D5185(m)	>20	<1		
Water	%	ASTM D6304*	>0.1	0.034		
ppm Water	ppm	ASTM D6304*	>1000	342		
FLUID DEGRADA	TION	method	limit/base	current	history1	history2
Acid Number (AN)	mg KOH/g	ASTM D974*		0.36		



OIL ANALYSIS REPORT





	VISUAL		method	limit/base	e current	history1	history2
	White Metal	scalar	Visual*	NONE	NONE		
	Yellow Metal	scalar	Visual*	NONE	NONE		
	Precipitate	scalar	Visual*	NONE	NONE		
	Silt	scalar	Visual*	NONE	NONE		
	Debris	scalar	Visual*	NONE	NONE		
	Sand/Dirt	scalar	Visual*	NONE	NONE		
7/24	Appearance	scalar	Visual*	NORML	NORML		
Jun27/24	Odor	scalar	Visual*	NORML	NORML		
	Emulsified Water	scalar	Visual*	>0.1	NEG		
	Free Water	scalar	Visual*		NEG		
	FLUID PROPERT	IES	method	limit/base	current	history1	history2
	Visc @ 40°C	cSt	ASTM D7279(m)		21.6		
	Visc @ 100°C	cSt	ASTM D7279(m)		4.9		
	Viscosity Index (VI)	Scale	ASTM D2270*		158		
	SAMPLE IMAGES		method	limit/base	current	history1	history2
Jun27/24	Color					no image	no image
	Bottom					no image	no image
	GRAPHS						
V C	Ferrous Alloys						
r l	E 6 4 iron hickel			24			
	Jun27/24			Jun27/24			
	Non-ferrous Metal	s					
ACTC	E 6 4 copper						
	2 - +2/LZunr			Jun27/24			
	Viscosity @ 40°C			-	Acid Number		
	Abnormal			0H/U	40		
				- 0. 	20		
	형 50-			.000 .000 .000 .000 .000 .000 .000 .00	10		
	Abnormal			Acid N	00		
	Jun27/24 -			Jun27/24 -	Jun27/24		Jun27/24
	Jur			Jur	Jur		վու
boratory mple No. b Number que Number st Package	-				SMART AVIATION 775 COUNTY ROAD 64 BRIGHTON, ON CA K0K 1H0 Contact: Mark Rinaldi		

To discuss this sample report, contact Customer Service at 1-800-268-2131. Test denoted (*) outside scope of accreditation, (m) method modified, (e) tested at external lab. Validity of results and interpretation are based on the sample and information as supplied.

mark.rinaldi@smartams.ca T: (343)645-4361 F:

Report Id: SMABRI [WCAMIS] 02644572 (Generated: 07/03/2024 18:22:44) Rev: 1

CALA

ISO 17025:2017 Accredited Laboratory


Contact/Location: Mark Rinaldi - SMABRI Page 2 of 4




FERROGRAPHY REPORT

Machine Id [C-GHHX] BOMBARDIER DHC-8-402 C-GHHX

Right Jet Turbine Fluid {not provided} (--- GAL)



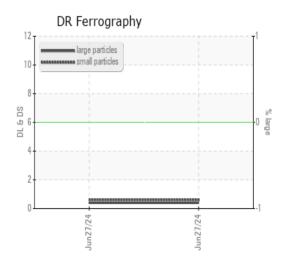
1			
	4 4 5		
· 1 · · · · · · · · · · · · · · · ·	1 1		
1 1			



DR-FERROGRAP	PHY	method	limit/base	current	history1	history2
Large Particles		DR-Ferr*		0.4		
Small Particles		DR-Ferr*		0.6		
Total Particles		DR-Ferr*	>	1		
Large Particles Percentage	%	DR-Ferr*		0		
Severity Index		DR-Ferr*		0		
FERROGRAPHY		method	limit/base	current	history1	history2
Ferrous Rubbing	Scale 0-10	ASTM D7684*		2		
Ferrous Sliding	Scale 0-10	ASTM D7684*				
Ferrous Cutting	Scale 0-10	ASTM D7684*				
Ferrous Rolling	Scale 0-10	ASTM D7684*		1		
Ferrous Break-in	Scale 0-10	ASTM D7684*				
Ferrous Spheres	Scale 0-10	ASTM D7684*				
Ferrous Black Oxides	Scale 0-10	ASTM D7684*				
Ferrous Red Oxides	Scale 0-10	ASTM D7684*				
Ferrous Corrosive	Scale 0-10	ASTM D7684*				
Ferrous Other	Scale 0-10	ASTM D7684*				
Nonferrous Rubbing	Scale 0-10	ASTM D7684*				
Nonferrous Sliding	Scale 0-10	ASTM D7684*				
Nonferrous Cutting	Scale 0-10	ASTM D7684*				
Nonferrous Rolling	Scale 0-10	ASTM D7684*				
Nonferrous Other	Scale 0-10	ASTM D7684*				
Carbonaceous Material	Scale 0-10	ASTM D7684*				
Lubricant Degradation	Scale 0-10	ASTM D7684*				
Sand/Dirt	Scale 0-10	ASTM D7684*		1		
Fibres	Scale 0-10	ASTM D7684*				
Spheres	Scale 0-10	ASTM D7684*				
Other	Scale 0-10	ASTM D7684*		1		

WEAF

All component wear rates are normal. The ferrography results are normal indicating no abnormal wear in the system.



This page left intentionally blank