

OIL ANALYSIS REPORT

Sample Rating Trend





GZJ00403

Component Biogas Engine

PETRO CANADA SENTRON CG 40 (--- GAL)

Binditoolo

Recommendation

Resample at the next service interval to monitor. (Customer Sample Comment: Total oil added 24 gal)

Fluic

Wear

All component wear rates are normal.

Contamination

There is no indication of any contamination in the oil.

Fluid Condition

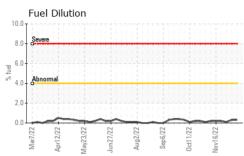
The BN result indicates that there is suitable alkalinity remaining in the oil. The AN level is acceptable for this fluid. The condition of the oil is suitable for further service.

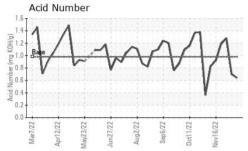
SAMPLE INFORM	MATION	method	limit/base	current	history1	history2				
Sample Number		Client Info		WC0699014	WC0699006	WC0698988				
Sample Date		Client Info		19 Dec 2022	12 Dec 2022	05 Dec 2022				
Machine Age	hrs	Client Info		110909	110750	110580				
Oil Age	hrs	Client Info		302	143	955				
Oil Changed		Client Info		N/A	N/A	N/A				
Sample Status				NORMAL	NORMAL	ABNORMAL				
CONTAMINATIO	N	method	limit/base	current	history1	history2				
Water		WC Method	>0.1	NEG	NEG	NEG				
Glycol		WC Method		NEG	NEG	NEG				
WEAR METALS		method	limit/base	current	history1	history2				
Iron	ppm	ASTM D5185m	>45	6	3	13				
Chromium	ppm	ASTM D5185m	>2	<1	<1	<1				
Nickel	ppm	ASTM D5185m	>2	0	<1	0				
Titanium	ppm	ASTM D5185m		<1	<1	0				
Silver	ppm	ASTM D5185m	>5	0	0	0				
Aluminum	ppm	ASTM D5185m	>10	2	2	3				
Lead	ppm	ASTM D5185m	>5	<1	1	3				
Copper	ppm	ASTM D5185m	>14	2	<1	5				
Tin	ppm	ASTM D5185m	>13	3	2	9				
Vanadium	ppm	ASTM D5185m		0	0	0				
Cadmium	ppm	ASTM D5185m		0	0	0				
ADDITIVES		method	limit/base	current	history1	history2				
Boron	ppm	ASTM D5185m	0	1	1	2				
Barium	ppm	ASTM D5185m	1	0	0	0				
Molybdenum	ppm	ASTM D5185m	2	1	1	2				
Manganese	ppm	ASTM D5185m	1	<1	<1	<1				
Magnesium	ppm	ASTM D5185m	9	12	16	14				
Calcium	ppm	ASTM D5185m	2712	2767	2801	3220				
Phosphorus	ppm	ASTM D5185m	292	259	290	292				
Zinc	ppm	ASTM D5185m	342	331	334	387				
Sulfur	ppm	ASTM D5185m	2575	3940	3519	4144				
CONTAMINANTS	\$	method	limit/base	current	history1	history2				
Silicon	ppm	ASTM D5185m	>200	185	101	<mark>▲</mark> 535				
Sodium	ppm	ASTM D5185m		0	<1	0				
Potassium	ppm	ASTM D5185m	>20	1	0	<1				
Fuel	%	ASTM D3524	>4.0	0.3	0.3	0.1				
INFRA-RED		method	limit/base	current	history1	history2				
Soot %	%	*ASTM D7844		0.1	0.1	0.1				
Nitration	Abs/cm	*ASTM D7624	>20	4.9	4.6	5.4				
Sulfation	Abs/.1mm	*ASTM D7415	>30	18.2	16.8	22.0				
FLUID DEGRADA	TION	method	limit/base	current	history1	history2				
Oxidation	Abs/.1mm	*ASTM D7414	>25	9.4	8.9	10.7				
Acid Number (AN)	mg KOH/g	ASTM D8045	0.98	0.64	0.70	1.28				
Base Number (BN)	mg KOH/g	ASTM D2896	8.1	7.77	7.85	5.76				
7:34:24) Rev: 1					Submitted By: Blain Middleton					

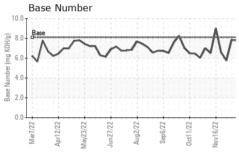
Submitted By: Blain Middleton

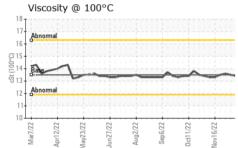


OIL ANALYSIS REPORT









	VISUAL		method	limit/base	current	history1	history2	
	White Metal	scalar	*Visual	NONE	NONE	NONE	NONE	
	Yellow Metal	scalar	*Visual	NONE	NONE	NONE	NONE	
	Precipitate	scalar	*Visual	NONE	NONE	NONE	NONE	
	Silt	scalar	*Visual	NONE	NONE	NONE	NONE	
	Debris	scalar	*Visual	NONE	NONE	NONE	NONE	
	Sand/Dirt	scalar	*Visual	NONE	NONE	NONE	NONE	
Aug2/22 Sep6/22 Oct11/22	Appearance Odor	scalar	*Visual	NORML	NORML	NORML	NORML	
Aug Sep Oct1	Odor	scalar	*Visual	NORML	NORML	NORML	NORML	
	Emulsified Water	scalar	*Visual	>0.1	NEG	NEG	NEG	
	Free Water	scalar	*Visual		NEG	NEG	NEG	
NAA	FLUID PROPE	RTIES	method	limit/base	current	history1	history2	
VVI	Visc @ 100°C	cSt	ASTM D445	13.5	13.4	13.5	13.6	
	GRAPHS				Lood (nnm)			
	Iron (ppm)			1	Lead (ppm)			
Aug2/22 . Sep6/22 . Oct11/22 .	80 - Severe				8-			
A S	Abnormal			Mdd	4 Abnormal			
	20		~~	A.	2 ~~~	-m~	m	
$\wedge \wedge$	Mari/222	Jun27/22	Sep6/22	27/91/00/	Mar7/22 Apr12/22 May23/22	Jun27/22	0ct11/22 -	
-~~~	2	~	Ser Oct	NON	~ 2	7	Det	
	Aluminum (ppm	1) 			Chromium (p) ⁵ T	om)	manparatan	
	Severe 15-				4 - Severe			
22 - 22 - 22 -	Abnormal			udd	3 - Abnormal			
Aug2/22 Sep6/22 Oct11/22	Nov16/22		~ ^	1111	1			
		~~~	mu	$\sim$		$\sim \sim$	WV	
	Mar7/22 Apr12/22 May23/22	Jun27/22 Aug2/22	Sep6/22 0ct11/22	77/91/00/	Mar7/22 Apr12/22 May23/22	Jun27/22 - Aug2/22 - Sep6/22 -	0ct11/22 Nov16/22	
	Copper (ppm)		0	2	≤ Silicon (ppm)		U N	
	25 Severe			60				
	20			40 E		$\Lambda \Lambda /$	$ \Lambda $	
	Abnormal			톱 30 20	Abnormal 1	1/1/	1/1/	
22		M	1-	10		VV	V V	
Aug2/22 Sep6/22 Oct11/22	Nov16/22	122	- 22/		122	/22	/22 -	
	Nov Mar7/22 Apri 2/22 May23/22	Jun27/22 Aug2/22	Sep6/22 0ct11/22	77/q1/00/	Mar7/22 Apr12/22 May23/22	Jun27/22 Aug2/22 Sep6/22	0ct11/22 Nov16/22	
	Viscosity @ 100	°C			Base Number			
	Abnormal			(6)/HOX Bul) Jaq mm, ese g 0	Base	- ~	A A	
	(2-00) 00014 73			Bm) 6.		$\sim$	1 m	
	ty Abnormal			- aquin 4.	0			
	12 - Abnormal			a 2.	0			
	10 27 27 27	22	22			22	22 -	
	Mar7/22 Apr12/22 May23/22	Jun27/22 Aug2/22	Sep6/22 Oct11/22	77/9 I / 0/1	Mar7/22 Apr12/22 May23/22	Jun27/22 Aug2/22 Sep6/22	0ct11/22 Nov16/22	
NAR Sam	ratory : WearCheck USA - s ple No. : WC0699014	Rece	ived : 2	7, NC 27513 1 Dec 2022 2 Dec 2022		FINLEY BIOENERG 74265 Bombing Range Roa		
	Number : 05723748 e Number : 10268329	Teste Diag	n Baldridge		Boardman, C US 978			
					. Juliulugo	Contact:		
ertificate L2367 Test o discuss this samp	Package : MOB 2 ( Additional le report, contact Customer Se	Tests: Fue	sts: FuelDilution, PercentFuel)			Contact: Blain Middl bmiddleton@archaea.en T: (541)481-3		

Statements of conformity to specifications are based on the simple acceptance decision rule (JCGM 106:2012)

Page 2 of 2

F: