

OIL ANALYSIS REPORT

Sample Rating Trend



Area D310 Machine Id 79RA14 (S/N PM 1080E)

Component Agitator Gearbox

MOBIL SHC CIBUS 220 (--- GAL)

DIAGNOSIS

Recommendation

Resample at the next service interval to monitor.

Wear

All component wear rates are normal.

Contamination

There is no indication of any contamination in the oil. The amount and size of particulates present in the system are acceptable.

Fluid Condition

The AN level is acceptable for this fluid. The condition of the oil is suitable for further service.

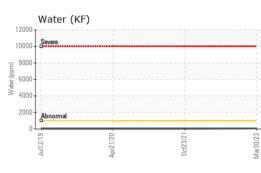
		Sep2017	Mar2019 Jul2019	Apr2020 0ct2021	Mar2023	
SAMPLE INFORM	IATION	method	limit/base	current	history1	history2
Sample Number		Client Info		WC0781082	WC0602822	WC0395183
Sample Date		Client Info		30 Mar 2023	23 Oct 2021	21 Apr 2020
Machine Age	yrs	Client Info		0	0	0
Oil Age	yrs	Client Info		0	0	0
Oil Changed		Client Info		N/A	N/A	N/A
Sample Status				NORMAL	NORMAL	NORMAL
WEAR METALS		method	limit/base	current	history1	history2
Iron	ppm	ASTM D5185m	>150	4	3	3
Chromium	ppm	ASTM D5185m	>10	0	0	<1
Nickel	ppm	ASTM D5185m	>10	0	0	0
Titanium	ppm	ASTM D5185m		0	0	0
Silver	ppm	ASTM D5185m		0	0	<1
Aluminum	ppm	ASTM D5185m	>25	<1	<1	<1
Lead	ppm	ASTM D5185m	>100	0	0	<1
Copper	ppm	ASTM D5185m		0	0	<1
Tin	ppm	ASTM D5185m	>10	0	0	<1
Antimony	ppm	ASTM D5185m			0	0
Vanadium		ASTM D5185m	20	0	0	0
Cadmium	ppm	ASTM D5185m		0	0	0
	ppm					
ADDITIVES		method	limit/base	current	history1	history2
Boron	ppm	ASTM D5185m		0	0	18
Barium	ppm	ASTM D5185m		0	0	0
Molybdenum	ppm	ASTM D5185m		0	0	0
Manganese	ppm	ASTM D5185m		<1	0	<1
Magnesium	ppm	ASTM D5185m		<1	0	0
Calcium	ppm	ASTM D5185m		<1	0	1
Phosphorus	ppm	ASTM D5185m		508	500	507
Zinc	ppm	ASTM D5185m		9	4	0
Sulfur	ppm	ASTM D5185m		647	485	467
CONTAMINANTS		method	limit/base	current	history1	history2
Silicon	ppm	ASTM D5185m	>50	<1	<1	2
Sodium	ppm	ASTM D5185m		0	0	0
Potassium	ppm	ASTM D5185m	>20	0	0	0
Water	%	ASTM D6304	>0.1	0.006	0.002	0.002
ppm Water	ppm	ASTM D6304	>1000	69.5	21.3	23.0
FLUID CLEANLIN	ESS	method	limit/base	current	history1	history2
Particles >4µm		ASTM D7647	>20000	1126	1609	1601
Particles >6µm		ASTM D7647	>5000	132	192	112
Particles >14µm		ASTM D7647	>640	9	15	6
Particles >21µm		ASTM D7647	>160	4	2	2
Particles >38µm		ASTM D7647	>40	3	0	0
Particles >71μm		ASTM D7647	>10	2	0	0
		ISO 4406 (c)	>21/19/16	17/14/10	18/15/11	18/14/10
FLUID DEGRADA		method	limit/base	current	history1	history2
. ,	Contact/Location: JOSHUA WORLEY - TALCLA					
Oil Cleanliness	TION mg KOH/g	ISO 4406 (c)	>21/19/16 limit/base	17/14/10 current 0.37	18/15/11 history1 0.401	18/14/1

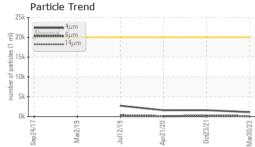
Report Id: TALCLA [WUSCAR] 05826263 (Generated: 01/26/2024 10:47:56) Rev: 1

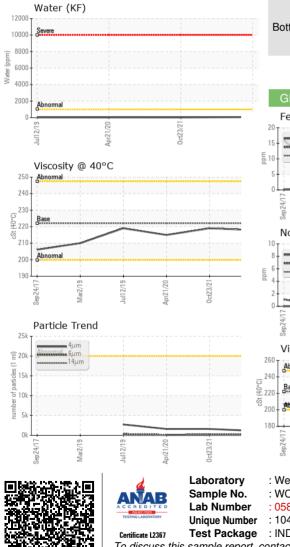
Contact/Location: JOSHUA WORLEY - TALCLA



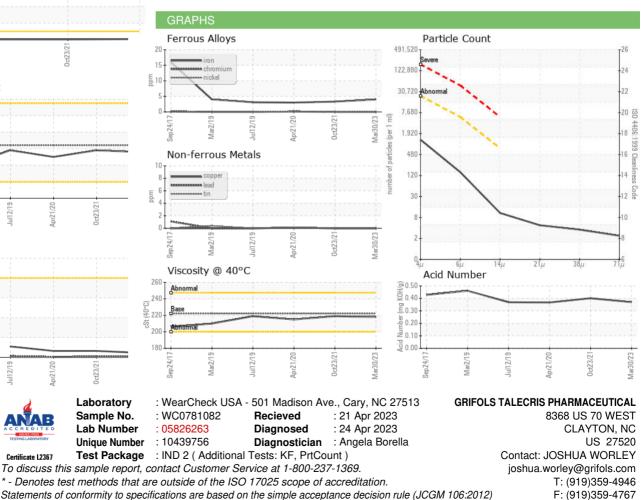
OIL ANALYSIS REPORT







VISUAL		method	limit/base	current	history1	history2
White Metal	scalar	*Visual	NONE	NONE	NONE	NONE
Yellow Metal	scalar	*Visual	NONE	NONE	NONE	NONE
Precipitate	scalar	*Visual	NONE	NONE	NONE	NONE
Silt	scalar	*Visual	NONE	NONE	NONE	NONE
Debris	scalar	*Visual	NONE	NONE	NONE	NONE
Sand/Dirt	scalar	*Visual	NONE	NONE	NONE	NONE
Appearance	scalar	*Visual	NORML	NORML	NORML	NORML
Odor	scalar	*Visual	NORML	NORML	NORML	NORML
Emulsified Water	scalar	*Visual	>0.1	NEG	NEG	NEG
Free Water	scalar	*Visual		NEG	NEG	NEG
FLUID PROPERT	IES	method	limit/base	current	history1	history2
Visc @ 40°C	cSt	ASTM D445	222	218	219	215
SAMPLE IMAGES	;	method	limit/base	current	history1	history2
Color						
Bottom						



Statements of conformity to specifications are based on the simple acceptance decision rule (JCGM 106:2012)