

### **OIL ANALYSIS REPORT**

Sample Rating Trend

DIRT



Recommendation

Machine Id GZJ00403 Component

Fluic

Biogas Engine

PETRO CANADA SENTRON CG 40 (--- GAL)

# p<sup>1</sup>272 Sm<sup>2</sup>1022 Oct2012 Nov6022 Dm2022 Fm2023 Mm2023 Apr2023

SAMPLE INFORM	IATION	method	limit/base	current	history1	history2
Sample Number		Client Info		WC0799183	WC0799174	WC0699069
Sample Date		Client Info		15 May 2023	08 May 2023	01 May 2023
Machine Age	hrs	Client Info		114383	114216	114047
Oil Age	hrs	Client Info		786	620	450
Oil Changed		Client Info		N/A	N/A	N/A
Sample Status				ABNORMAL	ABNORMAL	ABNORMAL
CONTAMINATION	١	method	limit/base	current	history1	history2
Water		WC Method	>0.1	NEG	NEG	NEG
Glycol		WC Method		NEG	NEG	NEG
WEAR METALS		method	limit/base	current	history1	history2
Iron	ppm	ASTM D5185m	>45	9	8	6
Chromium	ppm	ASTM D5185m	>2	<1	<1	<1
Nickel	ppm	ASTM D5185m	>2	0	<1	<1
Titanium	ppm	ASTM D5185m		<1	<1	<1
Silver	ppm	ASTM D5185m	>5	0	0	0
Aluminum	ppm	ASTM D5185m	>10	2	4	2
Lead	ppm	ASTM D5185m	>5	- <1	1	0
Copper	ppm	ASTM D5185m	>14	<1	<1	1
Tin	ppm	ASTM D5185m	>13	6	6	4
Vanadium	ppm	ASTM D5185m		0	0	0
Cadmium	ppm	ASTM D5185m		0	0	0
ADDITIVES		method	limit/base	current	history1	history2
Boron	ppm	ASTM D5185m	0	0	0	0
Barium	ppm	ASTM D5185m	1	0	0	0
Molybdenum	ppm	ASTM D5185m	2	2	2	1
Manganese	ppm	ASTM D5185m	1	<1	<1	<1
Magnesium	ppm	ASTM D5185m	9	14	10	13
Calcium	ppm	ASTM D5185m	2712	3033	3183	2935
Phosphorus	ppm	ASTM D5185m	292	300	313	288
Zinc	ppm	ASTM D5185m	342	365	377	361
Sulfur	ppm	ASTM D5185m	2575	4172	4808	4239
CONTAMINANTS		method	limit/base	current	history1	history2
Silicon	ppm	ASTM D5185m	>200	<b>A</b> 395	▲ 326	<b>2</b> 71
Sodium	ppm	ASTM D5185m		<1	1	1
Potassium	ppm	ASTM D5185m	>20	<1	<1	<1
Fuel	%	ASTM D3524	>4.0	0.3	0.3	0.3
INFRA-RED		method	limit/base	current	history1	history2
Soot %	%	*ASTM D7844		0.1	0	0
					<b>F F</b>	4.9
Nitration	Abs/cm	*ASTM D7624	>20	5.8	5.5	4.9
	Abs/cm Abs/.1mm	*ASTM D7624 *ASTM D7415	>20 >30	5.8 21.9	5.5 20.5	17.3
Nitration Sulfation FLUID DEGRADA	Abs/.1mm					17.3
Sulfation FLUID DEGRADA	Abs/.1mm	*ASTM D7415	>30	21.9	20.5	17.3
Sulfation	Abs/.1mm	*ASTM D7415 method	>30 limit/base >25	21.9 current	20.5 history1	17.3 history2

## Customer Sample Comment: Total oil added 76 gallons )

#### Wear

All component wear rates are normal.

#### Contamination

Fuel content negligible. Elemental level of silicon (Si) above normal.

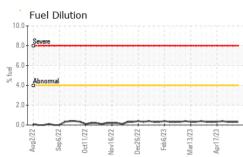
No corrective action is recommended at this time. Resample at the next service interval to monitor. (

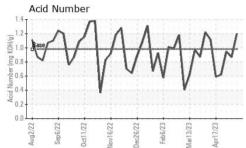
#### Fluid Condition

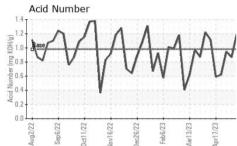
The BN result indicates that there is suitable alkalinity remaining in the oil. The AN level is acceptable for this fluid. The condition of the oil is suitable for further service.

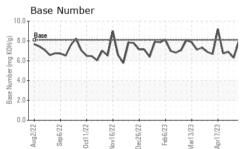


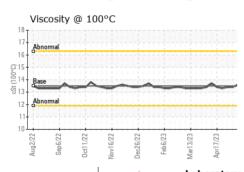
## **OIL ANALYSIS REPORT**











VISUAL method limit/base history1 history2 current NONE NONE White Metal \*Visual NONE NONE scalar Yellow Metal NONE NONE NONE NONE scalar \*Visual Precipitate scalar \*Visua NONE NONE NONE NONE Silt scalar \*Visual NONE NONE NONE NONE NONE Debris \*Visual NONE NONE NONE scalar NONE NONE Sand/Dirt scalar \*Visual NONE NONE NORML Appearance \*Visual NORML NORML NORML scalar Odor NORML NORML NORML scalar \*Visual NORML \*Visual **Emulsified Water** scalar >0.1 NEG NFG NEG Free Water scalar \*Visual NEG NEG NEG FLUID PROPERTIES method limit/base current history history2 Visc @ 100°C cSt ASTM D445 13.5 13.6 13.4 13.4 GRAPHS Iron (ppm) Lead (ppm) 100 Sev Severe 80 60 mag Abnorma 40 20 PC/92-07 ah6/23 pr17/23 Aug2/22 lar13/23 ar13/73 Aug2/2 Oct1 Aluminum (ppm) Chromium (ppm) 20 Se 15 Abnorm ۵ 10-CC/8/72 Ph6/24 Aar13/23 ar13/7 Aug2/7 Oct11 Silicon (ppm) Copper (ppm) 60 30 Seve 25 500 20 400 E 15-E 300

200

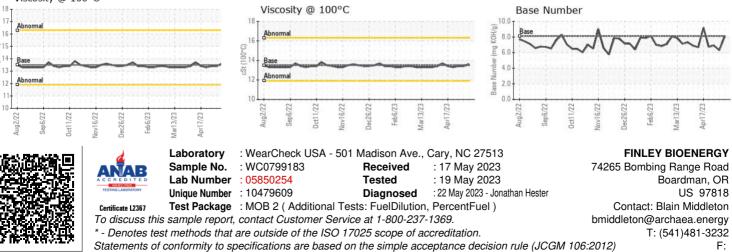
100

Oct11/22

ec76/7:

Apr17/23

Var13/23 ch B ha



Der 76/7

10

5

Aug2/22

Page 2 of 2

Apr17/23