

OIL ANALYSIS REPORT

Sample Rating Trend



Machine Id SAIR 7 (S/N 201712200071) Component

Compressor Fluid USPI AIR 46 (--- LTR)

DIAGNOSIS

Recommendation

Resample at the next service interval to monitor.

Wear

All component wear rates are normal.

Contamination

There is no indication of any contamination in the oil. The amount and size of particulates present in the system are acceptable.

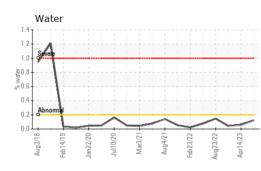
Fluid Condition

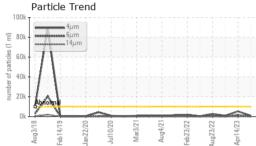
The AN level is acceptable for this fluid. The condition of the oil is suitable for further service.

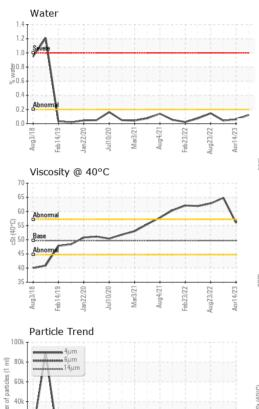
)		ug2018 Feb20	19 Jan 2020 Jul2020 M	#2021 Aug2021 Feb2022 Aug2022	Aprioza	
SAMPLE INFORM	IATION	method	limit/base	current	history1	history2
Sample Number		Client Info		USPM28789	USPM28719	USPR000689
Sample Date		Client Info		13 Jul 2023	14 Apr 2023	06 Jan 2023
Machine Age	hrs	Client Info		39171	37763	35989
Oil Age	hrs	Client Info		0	0	0
Oil Changed		Client Info		N/A	N/A	N/A
Sample Status				NORMAL	NORMAL	NORMAL
WEAR METALS		method	limit/base	current	history1	history2
Iron	ppm	ASTM D5185m	>50	0	0	0
Chromium	ppm	ASTM D5185m	>10	0	0	0
Nickel	ppm	ASTM D5185m		0	0	0
Titanium	ppm	ASTM D5185m		0	0	0
Silver	ppm	ASTM D5185m		0	0	0
Aluminum	ppm	ASTM D5185m	>25	<1	<1	0
Lead	ppm	ASTM D5185m	>25	0	0	0
Copper	ppm	ASTM D5185m	>50	<1	0	<1
Tin	ppm	ASTM D5185m	>15	0	0	<1
Vanadium	ppm	ASTM D5185m		<1	0	0
Cadmium	ppm	ASTM D5185m		0	0	0
ADDITIVES		method	limit/base	current	history1	history2
Boron	ppm	ASTM D5185m	0	0	0	0
Barium	ppm	ASTM D5185m	0	0	0	0
Molybdenum	ppm	ASTM D5185m	0	0	0	0
Manganese	ppm	ASTM D5185m		0	0	0
Magnesium	ppm	ASTM D5185m	0	1	0	0
Calcium	ppm	ASTM D5185m		0	0	0
Phosphorus	ppm	ASTM D5185m	1	2	1	4
Zinc	ppm		0	0	0	0
Sulfur	ppm	ASTM D5185m	0	2	0	29
CONTAMINANTS		method	limit/base	current	history1	history2
Silicon	ppm	ASTM D5185m	>25	<1	0	<1
Sodium	ppm	ASTM D5185m		0	0	1
Potassium	ppm	ASTM D5185m	>20	<1	0	0
Water	%	ASTM D6304		0.124	0.059	0.043
ppm Water	ppm	ASTM D6304	>2000	1243.8	596.5	432.5
FLUID CLEANLIN	ESS	method	limit/base		history1	history2
Particles >4µm		ASTM D7647	>10000	740	5297	680
Particles >6µm		ASTM D7647		191	1399	182
Particles >14µm		ASTM D7647	>320	7	71	10
Particles >21µm		ASTM D7647 ASTM D7647		1	16	3
Particles >38µm			>20	0	0	0
Particles >71µm Oil Cleanliness		ASTM D7647 ISO 4406 (c)	>4 >20/18/15	0 17/15/10	20/18/13	0 17/15/10
	TION					
FLUID DEGRADA	TION	method	limit/base	current	history1	history2
Acid Number (AN)	mg KOH/g	ASTM D8045	0.05	0.81	0.64	1.73



OIL ANALYSIS REPORT





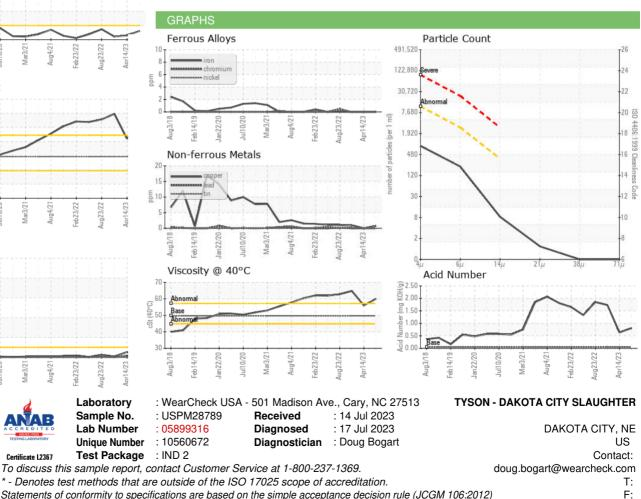


20

n

VISUAL		method	limit/base	current	history1	history2
White Metal	scalar	*Visual	NONE	NONE	NONE	NONE
Yellow Metal	scalar	*Visual	NONE	NONE	NONE	NONE
Precipitate	scalar	*Visual	NONE	NONE	NONE	NONE
Silt	scalar	*Visual	NONE	NONE	NONE	NONE
Debris	scalar	*Visual	NONE	NONE	NONE	NONE
Sand/Dirt	scalar	*Visual	NONE	NONE	NONE	NONE
Appearance	scalar	*Visual	NORML	NORML	NORML	NORML
Odor	scalar	*Visual	NORML	NORML	NORML	NORML
Emulsified Water	scalar	*Visual	>0.2	NEG	NEG	NEG
Free Water	scalar	*Visual		NEG	NEG	NEG
FLUID PROPERTIES		method	limit/base	current	history1	history2
Visc @ 40°C	cSt	ASTM D445	49.7	60.0	56.0	64.8
SAMPLE IMAGES		method	limit/base	current	history1	history2
Color				19		

Bottom



Statements of conformity to specifications are based on the simple acceptance decision rule (JCGM 106:2012)

Contact/Location: - TYSDAKSLA