

OIL ANALYSIS REPORT

Sample Rating Trend



Machine Id 02 (S/N T0849)

Refrigeration Compressor USPI ALT-68 SC (35 GAL)

Recommendation

Resample at the next service interval to monitor.

Wear

All component wear rates are normal.

Contamination

There is no indication of any contamination in the oil. The amount and size of particulates present in the system are acceptable.

Fluid Condition

The AN level is acceptable for this fluid. The condition of the oil is suitable for further service.



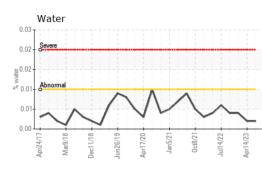


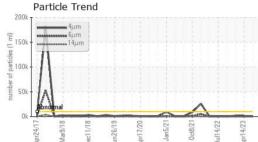
SAMPLE INFORM	IATION	method	limit/base	current	history1	history2
Sample Number		Client Info		USP05903741	USP248895	USP245894
Sample Date		Client Info		12 Jul 2023	14 Apr 2023	10 Jan 2023
Machine Age	hrs	Client Info		52833	51477	50670
Oil Age	hrs	Client Info		2059	703	23243
Oil Changed		Client Info		N/A	Changed	Not Changd
Sample Status				NORMAL	NORMAL	NORMAL
WEAR METALS		method	limit/base	current	history1	history2
Iron	ppm	ASTM D5185m	>8	0	0	0
Chromium	ppm	ASTM D5185m	>2	0	0	0
Nickel	ppm	ASTM D5185m		0	0	0
Titanium	ppm	ASTM D5185m		0	0	0
Silver	ppm	ASTM D5185m	>2	0	0	0
Aluminum	ppm	ASTM D5185m	>3	0	0	0
Lead	ppm	ASTM D5185m	>2	0	0	0
Copper	ppm	ASTM D5185m	>8	0	0	0
Tin	ppm	ASTM D5185m	>4	0	0	0
Vanadium	ppm	ASTM D5185m	~ 1	0	0	0
Cadmium	ppm	ASTM D5185m		0	0	0
ADDITIVES	T- T-	method	limit/base	current	history1	history2
Boron	ppm	ASTM D5185m		0	0	0
Barium	ppm	ASTM D5185m		0	0	0
Molybdenum		ASTM D5185m		0	0	0
	ppm	ASTM D5185m		0	<1	0
Manganese	ppm	ASTM D5185m		0	0	0
Magnesium Calcium	ppm			1	0	0
	ppm	ASTM D5185m		9		
Phosphorus	ppm	ASTM D5185m		-	0	0
Zinc	ppm	ASTM D5185m	50	0	0	0
Sulfur	ppm	ASTM D5185m	50	17	0	0
CONTAMINANTS		method	limit/base	current	history1	history2
Silicon	ppm	ASTM D5185m	>15	<1	0	<1
Sodium	ppm	ASTM D5185m		0	<1	0
Potassium	ppm	ASTM D5185m	>20	0	<1	0
Water	%			0.002	0.002	0.004
ppm Water	ppm	ASTM D6304	>100	19.3	23.6	49.1
FLUID CLEANLIN	IESS	method	limit/base	current	history1	history2
Particles >4µm		ASTM D7647	>10000	588	1222	1888
Particles >6µm		ASTM D7647	>2500	147	288	354
Particles >14µm		ASTM D7647	>320	12	20	29
Particles >21µm		ASTM D7647	>80	1	6	13
Particles >38µm		ASTM D7647	>20	0	0	0
Particles >71µm		ASTM D7647	>4	0	0	0
Oil Cleanliness		ISO 4406 (c)	>20/18/15	16/14/11	17/15/11	18/16/12
FLUID DEGRADA	TION	method	limit/base	current	history1	history2
Acid Number (AN)	mg KOH/g	ASTM D974	0.005	0.014	0.014	0.015

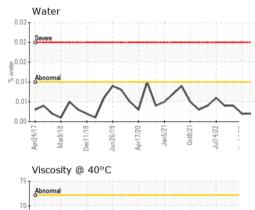
Contact/Location: ? ? - NATKANKAN



OIL ANALYSIS REPORT







cSt (40°C)

60

55

200

Ê 150

of partic

50

n

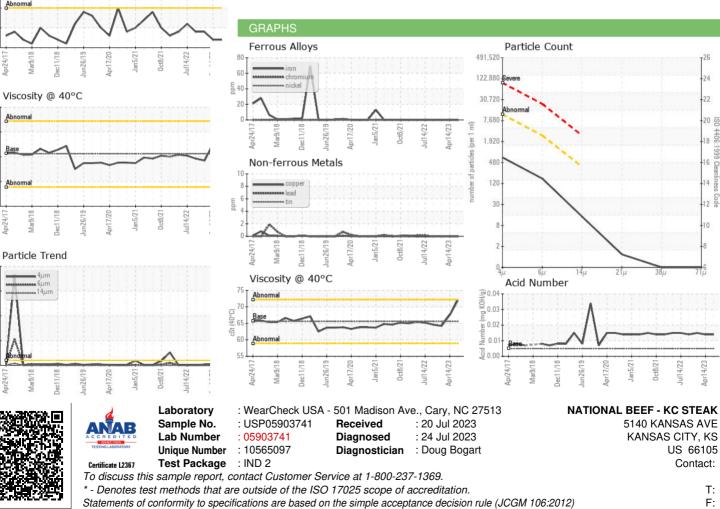
nr74/1

Al

Apr24/1

VISUAL		method	limit/base	current	history1	history2
White Metal	scalar	*Visual	NONE	NONE	NONE	NONE
Yellow Metal	scalar	*Visual	NONE	NONE	NONE	NONE
Precipitate	scalar	*Visual	NONE	NONE	NONE	NONE
Silt	scalar	*Visual	NONE	NONE	NONE	NONE
Debris	scalar	*Visual	NONE	NONE	NONE	NONE
Sand/Dirt	scalar	*Visual	NONE	NONE	NONE	NONE
Appearance	scalar	*Visual	NORML	NORML	NORML	NORML
Odor	scalar	*Visual	NORML	NORML	NORML	NORML
Emulsified Water	scalar	*Visual	>0.01	NEG	NEG	NEG
Free Water	scalar	*Visual		NEG	NEG	NEG
FLUID PROPERTIES		method	limit/base	current	history1	history2
Visc @ 40°C	cSt	ASTM D445	65.6	72.0	67.5	64.2
SAMPLE IMAGES	\$	method	limit/base	current	history1	history2
Color					States St	U BIST PART

Bottom



Contact/Location: ? ? - NATKANKAN

 (\mathbf{G})