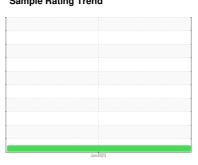


OIL ANALYSIS REPORT

Sample Rating Trend



NORMAL



5008 Wolverine Dredge [] Component

Diesel Engine

NOT GIVEN (--- GAL)

	O.			$\overline{}$	
Δ	G١	VИ	-	_	15
 $^{-}$	ωп	N	_	J	-

Recommendation

Resample at the next service interval to monitor. Please specify the brand, type, and viscosity of the oil on your next sample.

Metal levels are typical for a new component breaking in.

Contamination

There is no indication of any contamination in the

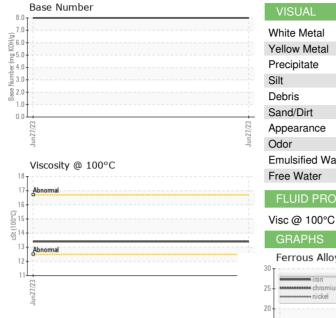
Fluid Condition

The BN result indicates that there is suitable alkalinity remaining in the oil. The condition of the oil is suitable for further service.

				Jun2023		
SAMPLE INFORM	IATION	method	limit/base	current	history1	history2
Sample Number		Client Info		SBP0003807		
Sample Date		Client Info		27 Jun 2023		
Machine Age	hrs	Client Info		836		
Oil Age	hrs	Client Info		250		
Oil Changed		Client Info		Changed		
Sample Status				NORMAL		
CONTAMINATION	J	method	limit/base	current	history1	history2
Fuel		WC Method	>5	<1.0		
Glycol		WC Method		NEG		
WEAR METALS		method	limit/base	current	history1	history2
Iron	ppm	ASTM D5185m	>100	28		
Chromium	ppm	ASTM D5185m	>20	<1		
Nickel	ppm	ASTM D5185m	>2	0		
Titanium	ppm	ASTM D5185m	>2	<1		
Silver	ppm	ASTM D5185m	>2	0		
Aluminum	ppm	ASTM D5185m	>25	1		
Lead	ppm	ASTM D5185m	>40	4		
Copper	ppm	ASTM D5185m	>330	472		
Tin	ppm	ASTM D5185m	>15	<1		
Vanadium	ppm	ASTM D5185m		<1		
Cadmium	ppm	ASTM D5185m		0		
ADDITIVES		method	limit/base	current	history1	history2
Boron	ppm	ASTM D5185m		18		
Barium	ppm	ASTM D5185m		0		
Molybdenum	ppm	ASTM D5185m		47		
Manganese	ppm	ASTM D5185m		<1		
Magnesium	ppm	ASTM D5185m		963		
Calcium	ppm	ASTM D5185m		1319		
Phosphorus	ppm	ASTM D5185m		992		
Zinc	ppm	ASTM D5185m		1194		
Sulfur	ppm	ASTM D5185m		3439		
CONTAMINANTS		method	limit/base	current	history1	history2
Silicon	ppm	ASTM D5185m	>25	21		
Sodium	ppm	ASTM D5185m		2		
Potassium	ppm	ASTM D5185m	>20	1		
INFRA-RED		method	limit/base	current	history1	history2
Soot %	%	*ASTM D7844	>3	0.4		
Nitration	Abs/cm	*ASTM D7624		8.4		
Sulfation	Abs/.1mm	*ASTM D7415		19.9		
FLUID DEGRADA	TION	method	limit/base	current	history1	history2
Oxidation	Abs/.1mm	*ASTM D7414	>25	15.5		
Base Number (BN)	mg KOH/g	ASTM D2896		8.0		



OIL ANALYSIS REPORT



VISUAL		method	limit/base	current	history1	history2
White Metal	scalar	*Visual	NONE	NONE		
Yellow Metal	scalar	*Visual	NONE	NONE		
Precipitate	scalar	*Visual	NONE	NONE		
Silt	scalar	*Visual	NONE	NONE		
Debris	scalar	*Visual	NONE	NONE		
Sand/Dirt	scalar	*Visual	NONE	NONE		
Appearance	scalar	*Visual	NORML	NORML		
Odor	scalar	*Visual	NORML	NORML		
Emulsified Water	scalar	*Visual	>0.2	NEG		
Free Water	scalar	*Visual		NEG		
FLUID PROPER	TIES	method	limit/base	current	history1	history2

13.4

\sim	\neg	ы	10
	$= \Delta$	1248	

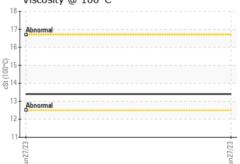
Ferrous Alloys

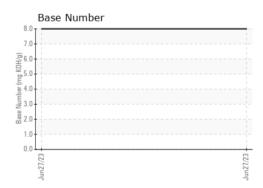
cSt

ASTM D445

Non-ferrous Metals











Laboratory Sample No. Lab Number Unique Number : 10566453

: SBP0003807 : 05905097

: WearCheck USA - 501 Madison Ave., Cary, NC 27513 Received : 24 Jul 2023 Diagnosed

: 24 Jul 2023 Diagnostician : Wes Davis

Test Package : CONST (Additional Tests: TBN) To discuss this sample report, contact Customer Service at 1-800-237-1369.

* - Denotes test methods that are outside of the ISO 17025 scope of accreditation. Statements of conformity to specifications are based on the simple acceptance decision rule (JCGM 106:2012)

Western Sand and Gravel - 604602

248 CO Road G Ashland, NE US 68003

Contact: ZACH SPURLOCK zachs@westernsand.com

T: (402)944-3084