

OIL ANALYSIS REPORT

Sample Rating Trend

NORMAL

GEAR OIL ISO 220 (--- GAL)

^{Area}[603854360 SDR] 1 CRMB REFINER FEED ROLL (S/N 20068973) Component Gearbox

Recommendation

Resample at the next service interval to monitor.

All component wear rates are normal.

Contamination

There is no indication of any contamination in the

Fluid Condition

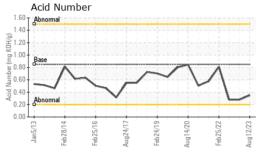
The AN level is acceptable for this fluid. The condition of the oil is suitable for further service.

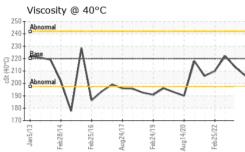



SAMPLE INFORM	MATION	metnoa	ilmit/base	current	nistory i	nistory2
Sample Number		Client Info		WC0562309	WC0605310	WC0562518
Sample Date		Client Info		12 Aug 2023	26 Feb 2023	11 Aug 2022
Machine Age	hrs	Client Info		0	0	0
Oil Age	hrs	Client Info		0	0	0
Oil Changed		Client Info		Changed	Changed	Changed
Sample Status				NORMAL	NORMAL	NORMAL
·			11 11 11			
WEAR METALS		method	limit/base	current	history1	history2
Iron	ppm	ASTM D5185m	>200	18	42	68
Chromium	ppm	ASTM D5185m	>15	0	<1	<1
Nickel	ppm	ASTM D5185m	>15	0	<1	0
Titanium	ppm	ASTM D5185m		0	0	0
Silver	ppm	ASTM D5185m		0	0	0
Aluminum	ppm	ASTM D5185m	>25	<1	1	<1
Lead	ppm	ASTM D5185m	>100	0	0	0
Copper	ppm	ASTM D5185m	>200	<1	<1	<1
Tin	ppm	ASTM D5185m	>25	0	0	0
Vanadium	ppm	ASTM D5185m		0	0	0
Cadmium	ppm	ASTM D5185m		0	0	0
ADDITIVES		method	limit/base	current	history1	history2
Boron	ppm	ASTM D5185m	50	3	16	26
Barium	ppm	ASTM D5185m	15	0	0	0
Molybdenum	ppm	ASTM D5185m	15	0	0	0
Manganese	ppm	ASTM D5185m		0	<1	<1
Magnesium	ppm	ASTM D5185m	50	<1	3	4
Calcium	ppm	ASTM D5185m	50	212	1322	1743
Phosphorus	ppm	ASTM D5185m	350	189	358	405
Zinc	ppm	ASTM D5185m	100	0	<1	3
Sulfur	ppm	ASTM D5185m	12500	3076	11855	10898
CONTAMINANTS		method	limit/base	current	history1	history2
Silicon	ppm	ASTM D5185m	>50	2	2	2
Sodium	ppm	ASTM D5185m		0	<1	4
Potassium	ppm	ASTM D5185m	>20	<1	2	0
FLUID DEGRADA	TION	method	limit/base	current	history1	history2
Acid Number (AN)	mg KOH/g	ASTM D8045	0.85	0.35	0.28	0.28
VISUAL		method	limit/base	current	history1	history2
White Metal	scalar	*Visual	NONE	NONE	LIGHT	NONE
Yellow Metal	scalar	*Visual	NONE	NONE	NONE	NONE
Precipitate	scalar	*Visual	NONE	NONE	NONE	NONE
Silt	scalar	*Visual	NONE	NONE	NONE	NONE
Debris	scalar	*Visual	NONE	NONE	NONE	NONE
Sand/Dirt	scalar	*Visual	NONE	NONE	NONE	NONE
Appearance	scalar	*Visual	NORML	NORML	NORML	NORML
Odor	scalar	*Visual	NORML	NORML	NORML	NORML
Emulsified Water	scalar	*Visual	>0.2	NEG	NEG	NEG
Free Water	scalar	*Visual		NEG	NEG	NEG
:-22:-21\ Pay: 1				Contact/Loos	tion: TONY EIO	



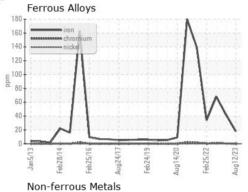
OIL ANALYSIS REPORT

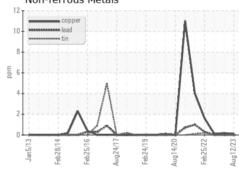


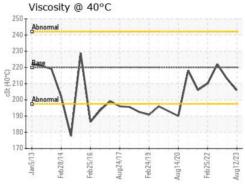


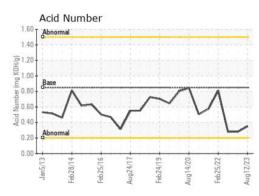


GRAPHS













Certificate L2367

Laboratory Sample No. Lab Number Test Package : IND 2

Unique Number : 10604892

: WearCheck USA - 501 Madison Ave., Cary, NC 27513 : WC0562309 : 05924945

Received : 15 Aug 2023 Diagnosed Diagnostician

: 16 Aug 2023 : Jonathan Hester

To discuss this sample report, contact Customer Service at 1-800-237-1369. * - Denotes test methods that are outside of the ISO 17025 scope of accreditation.

Statements of conformity to specifications are based on the simple acceptance decision rule (JCGM 106:2012)

MARS CHOCOLATE

2019 NORTH OAK PARK CHICAGO, IL US 60707

Contact: TONY FIORE tony.fiore@effem.com T: (773)745-2279

Contact/Location: TONY FIORE - MARSCHI