

## **OIL ANALYSIS REPORT**

#### Area HINO [600380388] Machine Id 55WEA81850 Component

Wind Turbine Gearbox

Fluid CASTROL OPTIGEAR SYNTHETIC X 320 (--- LTR)

## DIAGNOSIS

## Recommendation

Resample at the next service interval to monitor.

#### Wear

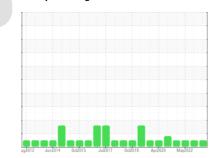
All component wear rates are normal.

#### Contamination

The amount and size of particulates present in the system are acceptable. There is no indication of any contamination in the oil.

## Fluid Condition

The AN level is acceptable for this fluid. The condition of the oil is suitable for further service.



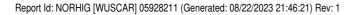
Sample Rating Trend



NORMAL

SAMPLE INFORM	ΛΑΤ <u>ΙΟΝ</u>	method	limit/base	current	history1	history2
Sample Number		Client Info		NX05928211	NX05700280	NX05602726
Sample Date		Client Info		08 May 2023	11 Oct 2022	31 May 2022
Machine Age	mths	Client Info		0	0	0
Oil Age	mths	Client Info		0	0	0
Oil Changed		Client Info		N/A	N/A	N/A
Sample Status				NORMAL	NORMAL	NORMAL
WEAR METALS		method	limit/base	current	history1	history2
PQ		ASTM D8184	>80	11	5	19
Iron	ppm	ASTM D5185m	>150	1	<1	1
Chromium	ppm	ASTM D5185m	>5	0	0	0
Nickel	ppm	ASTM D5185m	>10	<1	<1	<1
Titanium	ppm	ASTM D5185m	>10	0	0	0
Silver	ppm	ASTM D5185m		0	0	<1
Aluminum	ppm	ASTM D5185m	>10	<1	0	<1
Lead	ppm	ASTM D5185m	>20	0	0	0
Copper	ppm	ASTM D5185m	>50	1	1	<1
Tin	ppm	ASTM D5185m	>10	0	0	<1
Antimony	ppm	ASTM D5185m	>5			
Vanadium	ppm	ASTM D5185m		0	0	0
Cadmium	ppm	ASTM D5185m		0	0	0
ADDITIVES		method	limit/base	current	history1	history2
Boron	ppm	ASTM D5185m		0	38	<1
Barium	ppm	ASTM D5185m		0	0	0
Molybdenum	ppm	ASTM D5185m	1150	729	686	592
Manganese	ppm	ASTM D5185m		0	0	0
Magnesium	ppm	ASTM D5185m		4	6	3
Calcium	ppm	ASTM D5185m	2000	1292	1303	1137
Phosphorus	ppm	ASTM D5185m	400	299	306	256
Zinc	ppm	ASTM D5185m	0	0	0	0
Sulfur	ppm	ASTM D5185m	1850	1786	1960	1628
CONTAMINANTS	;	method	limit/base	current	history1	history2
Silicon	ppm	ASTM D5185m	>50	8	9	7
Sodium	ppm	ASTM D5185m	>20	4	4	4
Potassium	ppm	ASTM D5185m	>20	<1	0	0
Water	%	ASTM D6304	>0.05	0.023	0.023	0.031
ppm Water	ppm	ASTM D6304	>500	236.7	239.9	317.6
FLUID CLEANLIN	IESS	method	limit/base	current	history1	history2
Particles >4µm		ASTM D7647		2305	1311	499
Particles >6µm		ASTM D7647	>2500	409	271	94
Particles >14µm		ASTM D7647	>320	29	21	12
Particles >21µm		ASTM D7647	>80	10	7	5
Particles >21µm Particles >38µm		ASTM D7647 ASTM D7647	>80 >20	10 1	7	5 2

ISO 4406 (c) >--/18/15



**Oil Cleanliness** 

18/15/12

16/14/11

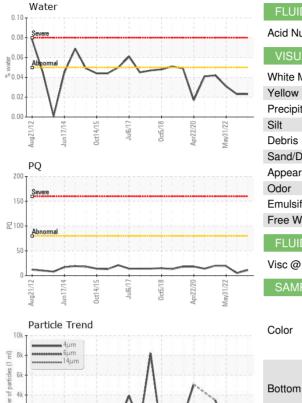
18/16/12



41


0k

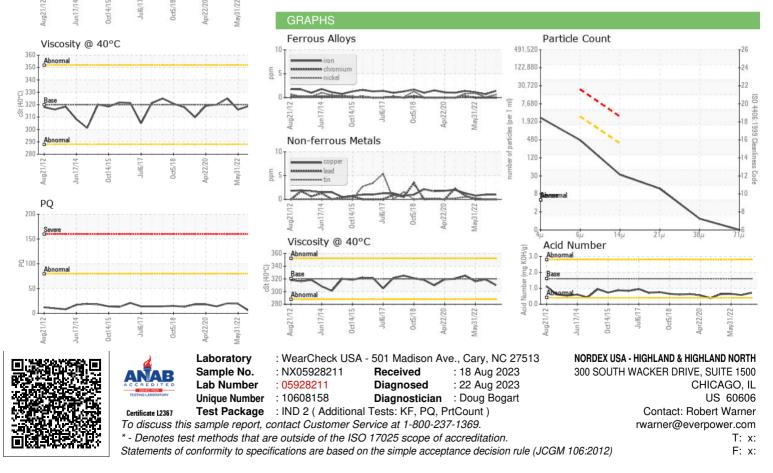
# **OIL ANALYSIS REPORT**



FLUID DEGRADA	TION	method	limit/base	current	history1	history2
Acid Number (AN)	mg KOH/g	ASTM D8045	1.6	0.71	0.58	0.65
VISUAL		method	limit/base	current	history1	history2
White Metal	scalar	*Visual	NONE	NONE	NONE	LIGHT
Yellow Metal	scalar	*Visual	NONE	NONE	NONE	NONE
Precipitate	scalar	*Visual	NONE	NONE	NONE	NONE
Silt	scalar	*Visual	NONE	NONE	NONE	NONE
Debris	scalar	*Visual	NONE	NONE	NONE	NONE
Sand/Dirt	scalar	*Visual	NONE	NONE	NONE	NONE
Appearance	scalar	*Visual	NORML	NORML	NORML	NORML
Odor	scalar	*Visual	NORML	NORML	NORML	NORML
Emulsified Water	scalar	*Visual	>0.05	NEG	NEG	NEG
Free Water	scalar	*Visual		NEG	NEG	NEG
FLUID PROPERTIES		method	limit/base	current	history1	history2
Visc @ 40°C	cSt	ASTM D445	320	310	319	316
SAMPLE IMAGES		method	limit/base	current	history1	history2
						And Inc. of Concession, Name

Color





Contact/Location: Robert Warner - NORHIG