

OIL ANALYSIS REPORT

Particles >21µm

Particles >38µm

Particles >71µm

Oil Cleanliness

Acid Number (AN)

FLUID DEGRADATION

Sample Rating Trend

NORMAL

BUSCH VM11 / VP-1 (S/N 2512909) Component

Pump Fluid **USPI VAC 100 (--- GAL)**

DIAGNOSIS

Recommendation

Resample at the next service interval to monitor.

Wear

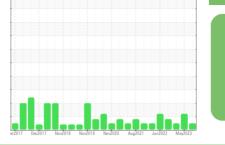
All component wear rates are normal.

Contamination

There is no indication of any contamination in the oil. The amount and size of particulates present in the system are acceptable.

Fluid Condition

The AN level is acceptable for this fluid. The condition of the oil is suitable for further service.





SAMPLE INFORM	NATION	method	limit/base	current	history1	history2
Sample Number		Client Info		USPM29282	USPM28905	USPM26243
Sample Date		Client Info		19 Aug 2023	11 May 2023	26 Jan 2023
Machine Age	hrs	Client Info		0	0	0
Oil Age	hrs	Client Info		0	0	0
Oil Changed		Client Info		N/A	N/A	N/A
Sample Status				NORMAL	ATTENTION	NORMAL
WEAR METALS		method	limit/base	current	history1	history2
Iron	ppm	ASTM D5185m	>90	<1	0	<1
Chromium	ppm	ASTM D5185m	>5	0	0	0
Nickel	ppm	ASTM D5185m	>5	0	0	0
Titanium	ppm	ASTM D5185m	>3	0	0	0
Silver	ppm	ASTM D5185m	>3	0	0	0
Aluminum	ppm	ASTM D5185m	>7	0	0	2
Lead	ppm	ASTM D5185m	>12	0	0	0
Copper	ppm	ASTM D5185m	>30	0	0	0
Tin	ppm	ASTM D5185m	>9	<1	<1	<1
Vanadium	ppm	ASTM D5185m		0	0	0
Cadmium	ppm	ASTM D5185m		0	0	0
ADDITIVES		method	limit/base	current	history1	history2
Boron	ppm	ASTM D5185m	0	0	0	0
Barium	ppm	ASTM D5185m	0	0	1	0
Molybdenum	ppm	ASTM D5185m	0	0	0	0
Manganese	ppm	ASTM D5185m		0	0	0
Magnesium	ppm	ASTM D5185m	0	2	<1	0
Calcium	ppm	ASTM D5185m	0	4	3	4
Phosphorus	ppm	ASTM D5185m	1800	784	870	1078
Zinc	ppm	ASTM D5185m	0	17	10	17
Sulfur	ppm	ASTM D5185m	0	135	104	225
CONTAMINANTS	;	method	limit/base	current	history1	history2
Silicon	ppm	ASTM D5185m	>60	1	2	<1
Sodium	ppm	ASTM D5185m		2	0	2
Potassium	ppm	ASTM D5185m	>20	0	<1	0
Water	%	ASTM D6304		0.038	0.036	0.019
ppm Water	ppm	ASTM D6304	>.1	384.4	369.7	193.8
FLUID CLEANLIN	IESS	method	limit/base	current	history1	history2
Particles >4µm		ASTM D7647	>5000	3014	5 310	3818
Particles >6µm		ASTM D7647	>1300	560	▲ 1349	1039
Particles >14µm		ASTM D7647		57	60	55
				-		

ASTM D7647 >40

ASTM D7647 >10

>19/17/14

ASTM D7647 >3

ISO 4406 (c)

mg KOH/g ASTM D8045 0.05

21

2

1

0.21

19/16/13

Contact/Location: RICHARD KOCH - IBPDAK01

0.17

11

1

1

20/18/13

7

0

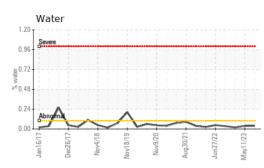
0

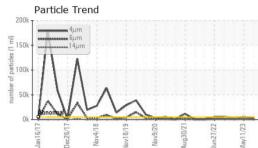
0.23

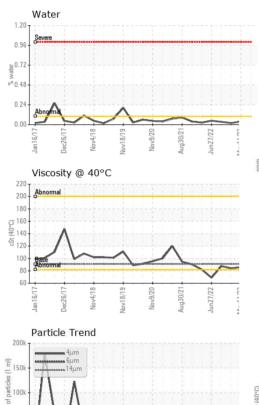
19/17/13



OIL ANALYSIS REPORT







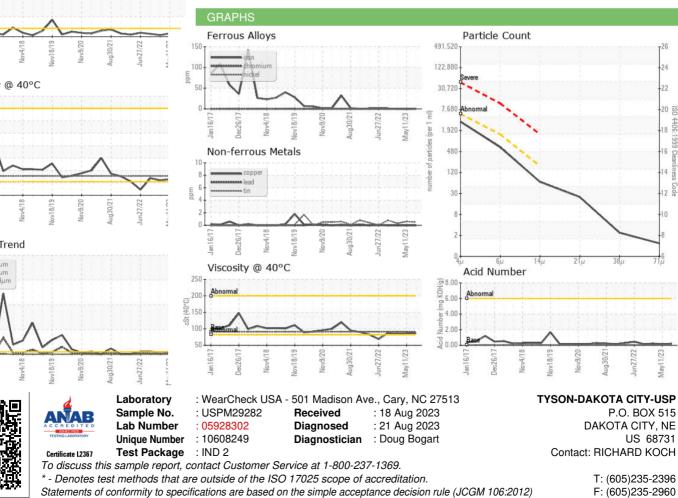
50

n

lan16/

VISUAL		method	limit/base	current	history1	history2
White Metal	scalar	*Visual	NONE	NONE	NONE	NONE
Yellow Metal	scalar	*Visual	NONE	NONE	NONE	NONE
Precipitate	scalar	*Visual	NONE	NONE	NONE	NONE
Silt	scalar	*Visual	NONE	NONE	NONE	NONE
Debris	scalar	*Visual	NONE	LIGHT	LIGHT	NONE
Sand/Dirt	scalar	*Visual	NONE	NONE	NONE	NONE
Appearance	scalar	*Visual	NORML	NORML	NORML	NORML
Odor	scalar	*Visual	NORML	NORML	NORML	NORML
Emulsified Water	scalar	*Visual		NEG	NEG	NEG
Free Water	scalar	*Visual		NEG	NEG	NEG
FLUID PROPERT	IES	method	limit/base	current	history1	history2
Visc @ 40°C	cSt	ASTM D445	91	86.9	85.7	84.11
SAMPLE IMAGES	6	method	limit/base	current	history1	history2
Color						

Bottom



Contact/Location: RICHARD KOCH - IBPDAK01