

OIL ANALYSIS REPORT

Sample Rating Trend

NORMAL

TYSDAKPRO HYD 1 CIRCLE SAW (S/N 1191)

USPI FG HYD 46 (--- GAL)

DIAGNOSIS

Recommendation

Resample at the next service interval to monitor.

Wear

All component wear rates are normal.

Contamination

There is no indication of any contamination in the oil. The amount and size of particulates present in the system are acceptable.

Fluid Condition

The AN level is acceptable for this fluid. The condition of the oil is suitable for further service.

		1.1																			
					4																
			1.1.1																		
	11					1						1					1		1	T	
			÷.							-					-			4			
				1		1		F		1		Ē		Ŧ	1				1		
				١					lė	ſ.	Γ.		1	1	L	Γ.	٦		b.		10
2016	Jan 20	017 J;	an201	8 Á	ua20	118	Juna	015	Á	pr20	20	Feb2	2021	()ct2(121	Jur	202	ŹI	Aav2	023



SAMPLE INFORM	IATION	method	limit/base	current	history1	history2
Sample Number		Client Info		USPM29279	USPM28879	USPM26217
Sample Date		Client Info		19 Aug 2023	11 May 2023	25 Jan 2023
Machine Age	hrs	Client Info		0	0	0
Oil Age	hrs	Client Info		0	0	0
Oil Changed		Client Info		N/A	N/A	N/A
Sample Status				NORMAL	ABNORMAL	ABNORMAL
WEAR METALS		method	limit/base	current	history1	history2
Iron	ppm	ASTM D5185m	>20	<1	3	<1
Chromium	ppm	ASTM D5185m	>20	0	0	0
Nickel	ppm	ASTM D5185m	>20	0	0	0
Titanium	ppm	ASTM D5185m		0	0	0
Silver	ppm	ASTM D5185m		0	0	0
Aluminum	ppm	ASTM D5185m	>20	0	<1	1
Lead	ppm	ASTM D5185m	>20	0	<1	0
Copper	ppm	ASTM D5185m	>20	0	<1	0
Tin	ppm	ASTM D5185m	>20	0	0	0
Vanadium	ppm	ASTM D5185m		0	0	0
Cadmium	ppm	ASTM D5185m		0	0	0
ADDITIVES		method	limit/base	current	history1	history2
Boron	ppm	ASTM D5185m		0	0	0
Barium	ppm	ASTM D5185m		0	2	0
Molybdenum	ppm	ASTM D5185m		0	0	0
Manganese	ppm	ASTM D5185m		0	0	0
Magnesium	ppm	ASTM D5185m		<1	<1	0
Calcium	ppm	ASTM D5185m		1	4	<1
Phosphorus	ppm	ASTM D5185m	725	500	540	557
Zinc	ppm	ASTM D5185m		8	13	6
Sulfur	ppm	ASTM D5185m	625	657	573	639
CONTAMINANTS	;	method	limit/base	current	history1	history2
Silicon	ppm	ASTM D5185m	>15	2	4	4
Sodium	ppm	ASTM D5185m		0	0	0
Potassium	ppm	ASTM D5185m	>20	0	2	0
Water	%	ASTM D6304	>0.05	0.002	0.003	0.005
ppm Water	ppm	ASTM D6304	>500	21.5	31.7	57.8
FLUID CLEANLIN	IESS	method	limit/base	current	history1	history2
Particles >4µm		ASTM D7647	>5000	1217	▲ 87067	<u> </u>
Particles >6µm		ASTM D7647	>1300	403	1 4311	▲ 5002
Particles >14µm		ASTM D7647	>160	30	4 51	4 18
Particles >21µm		ASTM D7647	>40	7	A 81	A 84
Particles >38µm		ASTM D7647	>10	1	8	6
Particles >71µm		ASTM D7647	>3	0	1	1
Oil Cleanliness		ISO 4406 (c)	>19/17/14	17/16/12	4 /21/16	2 2/20/16

Report Id: IBPDAK01 [WUSCAR] 05928337 (Generated: 08/21/2023 10:05:59) Rev: 1

FLUID DEGRADATION

mg KOH/g ASTM D8045 0.36

Acid Number (AN)

Contact/Location: RICHARD KOCH - IBPDAK01

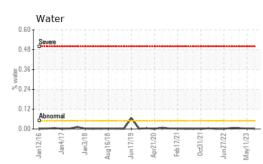
0.33

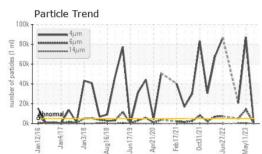
0.29

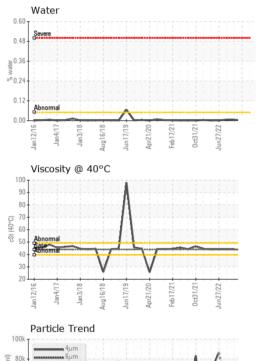
0.36




OIL ANALYSIS REPORT



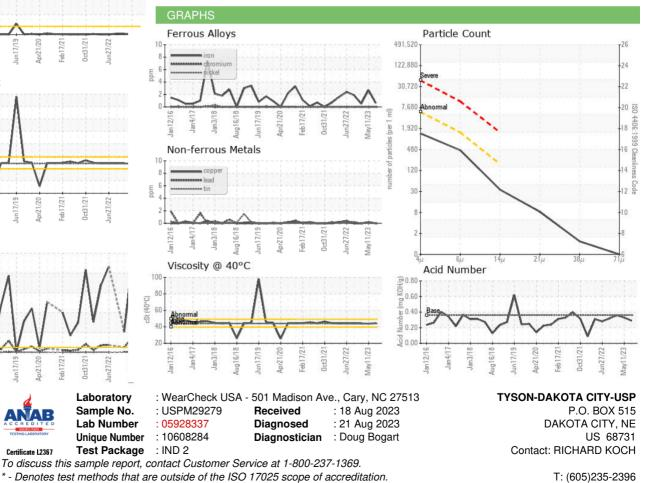






VISUAL		method	limit/base	current	history1	history2
White Metal	scalar	*Visual	NONE	NONE	NONE	NONE
Yellow Metal	scalar	*Visual	NONE	NONE	NONE	NONE
Precipitate	scalar	*Visual	NONE	NONE	NONE	NONE
Silt	scalar	*Visual	NONE	NONE	NONE	NONE
Debris	scalar	*Visual	NONE	NONE	LIGHT	NONE
Sand/Dirt	scalar	*Visual	NONE	NONE	NONE	NONE
Appearance	scalar	*Visual	NORML	NORML	NORML	NORML
Odor	scalar	*Visual	NORML	NORML	NORML	NORML
Emulsified Water	scalar	*Visual	>0.05	NEG	NEG	NEG
Free Water	scalar	*Visual		NEG	NEG	NEG
FLUID PROPER	TIES	method	limit/base	current	history1	history2
Visc @ 40°C	cSt	ASTM D445	44	44.5	43.8	44.1
SAMPLE IMAGE	S	method	limit/base	current	history1	history2
Color						
				1		

Bottom



* - Denotes test methods that are outside of the ISO 17025 scope of accreditation.

Statements of conformity to specifications are based on the simple acceptance decision rule (JCGM 106:2012)

Page 2 of 2

F: (605)235-2960