

OIL ANALYSIS REPORT

Sample Rating Trend





Area [18674] 53-01 Component Diesel Engine Fluid

CONOCO PHILLIPS GUARDOL ECT 15W40 (--- GAL)

Diriciteoto

Recommendation

Resample at the next service interval to monitor.

Wear

All component wear rates are normal.

Contamination

There is no indication of any contamination in the oil.

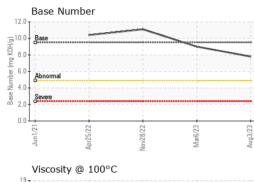
Fluid Condition

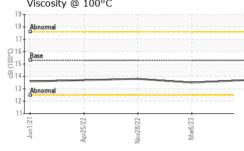
The BN result indicates that there is suitable alkalinity remaining in the oil. The condition of the oil is suitable for further service.

SAMPLE INFORM	ΛΑΤΙΟΝ	method	limit/base	current	history1	history2
Sample Number		Client Info		WC0818657	WC0754827	WC0619401
Sample Date		Client Info		03 Aug 2023	06 Mar 2023	28 Nov 2022
Machine Age	hrs	Client Info		5603	5385	4920
Oil Age	hrs	Client Info		218	465	4920
Oil Changed		Client Info		Changed	Changed	Changed
Sample Status				NORMAL	NORMAL	NORMAL
CONTAMINATIO	N	method	limit/base	current	history1	history2
Fuel		WC Method	>2.1	<1.0	<1.0	<1.0
Glycol		WC Method		NEG	NEG	NEG
WEAR METALS		method	limit/base	current	history1	history2
Iron	ppm	ASTM D5185m	>51	9	9	18
Chromium	ppm	ASTM D5185m	>11	<1	0	<1
Nickel	ppm	ASTM D5185m	>5	0	0	0
Titanium	ppm	ASTM D5185m		<1	<1	0
Silver	ppm	ASTM D5185m	>3	<1	0	1
Aluminum	ppm	ASTM D5185m	>31	3	2	2
Lead	ppm	ASTM D5185m	>26	<1	0	<1
Copper	ppm	ASTM D5185m		<1	0	<1
Tin	ppm	ASTM D5185m	>4	<1	0	<1
Vanadium	ppm	ASTM D5185m		<1	0	0
Cadmium	ppm	ASTM D5185m		<1	0	0
ADDITIVES		and the state	Presid flamma a			h lata w O
ADDITIVES		method	iimit/base	current	history1	nistory2
Boron	ppm	method ASTM D5185m	limit/base 85	current	history1 60	history2 32
	ppm ppm					
Boron Barium		ASTM D5185m		77	60	32
Boron	ppm ppm	ASTM D5185m ASTM D5185m		77 0	60 0	32 0
Boron Barium Molybdenum	ppm	ASTM D5185m ASTM D5185m ASTM D5185m		77 0 57	60 0 39	32 0 35
Boron Barium Molybdenum Manganese	ppm ppm ppm	ASTM D5185m ASTM D5185m ASTM D5185m ASTM D5185m	85	77 0 57 <1	60 0 39 <1	32 0 35 <1
Boron Barium Molybdenum Manganese Magnesium Calcium	ppm ppm ppm ppm ppm	ASTM D5185m ASTM D5185m ASTM D5185m ASTM D5185m ASTM D5185m	85	77 0 57 <1 308	60 0 39 <1 418	32 0 35 <1 860
Boron Barium Molybdenum Manganese Magnesium	ppm ppm ppm ppm ppm ppm	ASTM D5185m ASTM D5185m ASTM D5185m ASTM D5185m ASTM D5185m ASTM D5185m	85 350 1800 1000	77 0 57 <1 308 1943	60 0 39 <1 418 1684	32 0 35 <1 860 1218
Boron Barium Molybdenum Manganese Magnesium Calcium Phosphorus	ppm ppm ppm ppm ppm	ASTM D5185m ASTM D5185m ASTM D5185m ASTM D5185m ASTM D5185m ASTM D5185m	85 350 1800	77 0 57 <1 308 1943 1063	60 0 39 <1 418 1684 979	32 0 35 <1 860 1218 1085
Boron Barium Molybdenum Manganese Magnesium Calcium Phosphorus Zinc	ppm ppm ppm ppm ppm ppm ppm	ASTM D5185m ASTM D5185m ASTM D5185m ASTM D5185m ASTM D5185m ASTM D5185m ASTM D5185m	85 350 1800 1000 1100	77 0 57 <1 308 1943 1063 1269	60 0 39 <1 418 1684 979 1160	32 0 35 <1 860 1218 1085 1240
Boron Barium Molybdenum Manganese Magnesium Calcium Phosphorus Zinc Sulfur	ppm ppm ppm ppm ppm ppm ppm	ASTM D5185m ASTM D5185m ASTM D5185m ASTM D5185m ASTM D5185m ASTM D5185m ASTM D5185m ASTM D5185m ASTM D5185m	85 350 1800 1000 1100 3500	77 0 57 <1 308 1943 1063 1269 4540	60 0 39 <1 418 1684 979 1160 3773	32 0 35 <1 860 1218 1085 1240 4292
Boron Barium Molybdenum Manganese Magnesium Calcium Phosphorus Zinc Sulfur CONTAMINANTS	ppm ppm ppm ppm ppm ppm ppm	ASTM D5185m ASTM D5185m ASTM D5185m ASTM D5185m ASTM D5185m ASTM D5185m ASTM D5185m ASTM D5185m ASTM D5185m	85 350 1800 1000 1100 3500 limit/base >22	77 0 57 <1 308 1943 1063 1269 4540 current	60 0 39 <1 418 1684 979 1160 3773 history1	32 0 35 <1 860 1218 1085 1240 4292 history2
Boron Barium Molybdenum Manganese Magnesium Calcium Phosphorus Zinc Sulfur CONTAMINANTS Silicon	ppm ppm ppm ppm ppm ppm ppm ppm	ASTM D5185m ASTM D5185m ASTM D5185m ASTM D5185m ASTM D5185m ASTM D5185m ASTM D5185m ASTM D5185m method ASTM D5185m	85 350 1800 1000 1100 3500 limit/base >22	77 0 57 <1 308 1943 1063 1269 4540 current 4	60 0 39 <1 418 1684 979 1160 3773 history1 4	32 0 35 <1 860 1218 1085 1240 4292 history2 4
Boron Barium Molybdenum Manganese Magnesium Calcium Phosphorus Zinc Sulfur CONTAMINANTS Silicon Sodium	ppm ppm ppm ppm ppm ppm ppm ppm	ASTM D5185m ASTM D5185m ASTM D5185m ASTM D5185m ASTM D5185m ASTM D5185m ASTM D5185m ASTM D5185m method ASTM D5185m	85 350 1800 1000 1100 3500 limit/base >22 >31	77 0 57 <1 308 1943 1063 1269 4540 current 4 12	60 0 39 <1 418 1684 979 1160 3773 history1 4 13	32 0 35 <1 860 1218 1085 1240 4292 history2 4 31
Boron Barium Molybdenum Manganese Magnesium Calcium Phosphorus Zinc Sulfur CONTAMINANTS Silicon Sodium Potassium	ppm ppm ppm ppm ppm ppm ppm ppm	ASTM D5185m ASTM D5185m	85 350 1800 1000 1100 3500 limit/base >22 >31 >20	77 0 57 <1 308 1943 1063 1269 4540 current 4 12 7	60 0 39 <1 418 1684 979 1160 3773 history1 4 13 5	32 0 35 <1 860 1218 1085 1240 4292 history2 4 31 7
Boron Barium Molybdenum Manganese Magnesium Calcium Phosphorus Zinc Sulfur CONTAMINANTS Silicon Sodium Potassium INFRA-RED	ppm ppm ppm ppm ppm ppm ppm ppm ppm ppm	ASTM D5185m ASTM D5185m	85 350 1800 1000 1100 3500 limit/base >22 >31 >20 limit/base	77 0 57 <1 308 1943 1063 1269 4540 current 4 12 7 2	60 0 39 <1 418 1684 979 1160 3773 history1 4 13 5 history1	32 0 35 <1 860 1218 1085 1240 4292 history2 4 31 7 history2
Boron Barium Molybdenum Manganese Magnesium Calcium Phosphorus Zinc Sulfur CONTAMINANTS Silicon Sodium Potassium INFRA-RED Soot %	ppm ppm ppm ppm ppm ppm ppm ppm ppm	ASTM D5185m ASTM D5185m	85 350 1800 1000 1100 3500 limit/base >22 >31 >20 limit/base >3	77 0 57 <1 308 1943 1063 1269 4540 <u>current</u> 4 12 7 <i>current</i> 0.1	60 0 39 <1 418 1684 979 1160 3773 history1 4 13 5 <u>history1</u> 0.1	32 0 35 <1 860 1218 1085 1240 4292 history2 4 31 7 history2 0.1
Boron Barium Molybdenum Manganese Magnesium Calcium Phosphorus Zinc Sulfur CONTAMINANTS Silicon Sodium Potassium INFRA-RED Soot % Nitration	ppm ppm ppm ppm ppm ppm ppm ppm ppm ppm	ASTM D5185m ASTM D5185m	85 350 1800 1000 1100 3500 limit/base >22 >31 >20 limit/base >3 s3	77 0 57 <1 308 1943 1063 1269 4540 <i>current</i> 4 12 7 <i>current</i> 0.1 7.0	60 0 39 <1 418 1684 979 1160 3773 history1 4 13 5 history1 0.1 6.9	32 0 35 <1 860 1218 1085 1240 4292 history2 4 31 7 history2 0.1 6.5
Boron Barium Molybdenum Manganese Magnesium Calcium Phosphorus Zinc Sulfur CONTAMINANTS Silicon Sodium Potassium INFRA-RED Soot % Nitration Sulfation	ppm ppm ppm ppm ppm ppm ppm ppm ppm ppm	ASTM D5185m ASTM D5185m	85 350 1800 1000 1100 3500 imit/base >22 >31 >20 imit/base >3 >20	77 0 57 <1 308 1943 1063 1269 4540 <u>current</u> 4 12 7 <u>current</u> 0.1 7.0 17.2	60 0 39 <1 418 1684 979 1160 3773 history1 4 13 5 <u>history1</u> 0.1 6.9 17.7	32 0 35 <1 860 1218 1085 1240 4292 history2 4 31 7 history2 0.1 6.5 19.4
Boron Barium Molybdenum Manganese Magnesium Calcium Phosphorus Zinc Sulfur CONTAMINANTS Silicon Sodium Potassium INFRA-RED Soot % Nitration Sulfation	ppm ppm ppm ppm ppm ppm ppm ppm ppm ppm	ASTM D5185m ASTM D7844 *ASTM D7844	85 350 1800 1000 1100 3500 imit/base >22 >31 >20 imit/base >3 >20 >30 imit/base	77 0 57 <1 308 1943 1063 1269 4540 <i>current</i> 4 12 7 <i>current</i> 0.1 7,0 17.2 <i>current</i>	60 0 39 <1 418 1684 979 1160 3773 history1 4 13 5 history1 0.1 6.9 17.7 history1	32 0 35 <1 860 1218 1085 1240 4292 history2 4 31 7 history2 0.1 6.5 19.4 history2

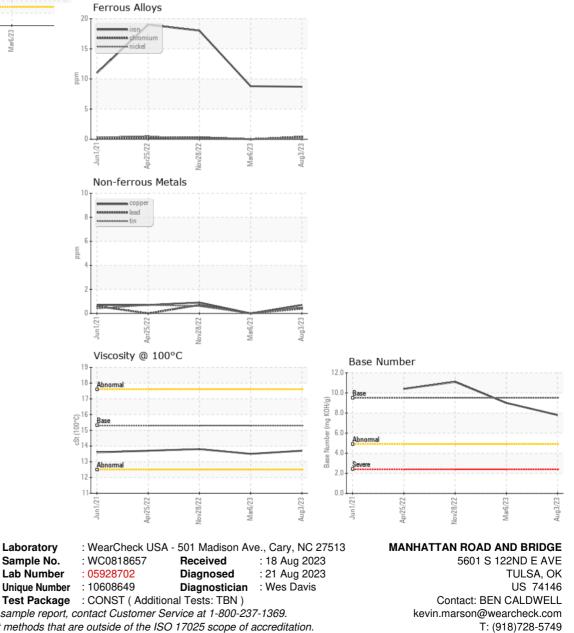


OIL ANALYSIS REPORT





VISUAL		method	limit/base	current	history1	history2
White Metal	scalar	*Visual	NONE	NONE	NONE	NONE
Yellow Metal	scalar	*Visual	NONE	NONE	NONE	NONE
Precipitate	scalar	*Visual	NONE	NONE	NONE	NONE
Silt	scalar	*Visual	NONE	NONE	NONE	NONE
Debris	scalar	*Visual	NONE	NONE	NONE	LIGHT
Sand/Dirt	scalar	*Visual	NONE	NONE	NONE	NONE
Appearance	scalar	*Visual	NORML	NORML	NORML	NORML
Odor	scalar	*Visual	NORML	NORML	NORML	NORML
Emulsified Water	scalar	*Visual	>0.21	NEG	NEG	NEG
Free Water	scalar	*Visual		NEG	NEG	NEG
FLUID PROPERT	ΓIES	method	limit/base	current	history1	history2
Visc @ 100°C	cSt	ASTM D445	15.3	13.7	13.5	13.8
CDADUS						





Test Package : CONST (Additional Tests: TBN) Certificate L2367 To discuss this sample report, contact Customer Service at 1-800-237-1369. * - Denotes test methods that are outside of the ISO 17025 scope of accreditation. Statements of conformity to specifications are based on the simple acceptance decision rule (JCGM 106:2012)

F: