

OIL ANALYSIS REPORT

Sample Rating Trend







SAMPLE INFORM	IATION	method	limit/base	current	history1	history2
Sample Number		Client Info		PTK0004745	PTK0004774	PTK0004113
Sample Date		Client Info		20 Aug 2023	24 Jul 2023	14 Jun 2023
Machine Age	mths	Client Info		0	0	0
Oil Age	mths	Client Info		0	0	0
Oil Changed		Client Info		N/A	N/A	N/A
Sample Status				NORMAL	NORMAL	NORMAL
WEAR METALS		method	limit/base	current	history1	history2
Iron	ppm	ASTM D5185m	>20	6	8	7
Chromium	ppm	ASTM D5185m	>20	<1	<1	<1
Nickel	ppm	ASTM D5185m	>20	0	0	0
Titanium	ppm	ASTM D5185m		<1	0	0
Silver	ppm	ASTM D5185m		0	0	0
Aluminum	ppm	ASTM D5185m	>20	0	0	0
Lead	ppm	ASTM D5185m	>20	0	0	0
Copper	ppm	ASTM D5185m	>20	<1	<1	<1
Tin	ppm	ASTM D5185m	>20	0	0	0
Vanadium	ppm	ASTM D5185m		<1	0	<1
Cadmium	ppm	ASTM D5185m		0	0	0
ADDITIVES		method	limit/base	current	history1	history2
Boron	ppm	ASTM D5185m	5	0	0	0
Barium	ppm	ASTM D5185m	5	0	2	0
Molybdenum	ppm	ASTM D5185m	5	0	0	0
Manganese	ppm	ASTM D5185m		0	0	0
Magnesium	ppm	ASTM D5185m	5	<1	<1	0
Calcium	ppm	ASTM D5185m	50	0	0	0
Phosphorus	ppm	ASTM D5185m	175	72	80	78
Zinc	ppm	ASTM D5185m	62	22	33	25
Sulfur	ppm	ASTM D5185m	500	190	159	147
CONTAMINANTS		method	limit/base	current	history1	history2
Silicon	ppm	ASTM D5185m	>15	3	4	3
Sodium	ppm	ASTM D5185m		<1	0	<1
Potassium	ppm	ASTM D5185m	>20	0	<1	0
FLUID CLEANLIN	ESS	method	limit/base	current	history1	history2
Particles >4µm		ASTM D7647		129	166	825
Particles >6µm		ASTM D7647	>2500	57	50	267
Particles >14µm		ASTM D7647	>320	18	7	36
Particles >21µm		ASTM D7647	>80	6	2	11
Particles >38µm		ASTM D7647	>20	0	1	1
Particles >71µm		ASTM D7647		0	1	0
Oil Cleanliness		ISO 4406 (c)	>/18/15	14/13/11	15/13/10	17/15/12
FLUID DEGRADA	TION	method	limit/base	current	history1	history2
Acid Number (AN)	mg KOH/g	ASTM D8045	3.63	0.44	0.52	0.44

HUSKY 5 Component Hydraulic System FIRE-RESISTANT FLUID ISO 46 (--- GAL)

Recommendation

Resample at the next service interval to monitor.

Wear

All component wear rates are normal.

Contamination

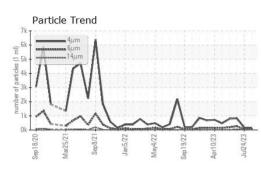
The amount and size of particulates present in the system are acceptable. There is no indication of any contamination in the oil.

Fluid Condition

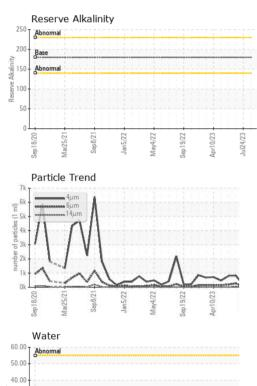
The AN level is acceptable for this fluid. The condition of the oil is suitable for further service.



OIL ANALYSIS REPORT








ate 30.00

20.00

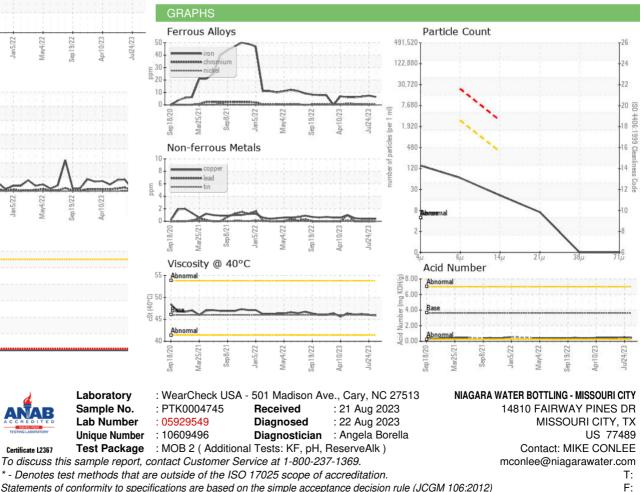
10.00

0.00

NONE *Visual NONE NONE LIGHT White Metal scalar Yellow Metal NONE NONE NONE NONE scalar *Visual Precipitate scalar *Visua NONE NONE NONE NONE Silt scalar *Visual NONE NONE NONE NONE Debris NONE NONE NONE *Visual NONE scalar NONE Sand/Dirt scalar *Visual NONE NONE NONE NORML Appearance *Visual NORML NORML NORML scalar Odor *Visual NORML NORML NORML scalar NORML **Emulsified Water** scalar *Visual >55 NEG NEG NEG Free Water scalar *Visual NEG NEG NEG FLUID PROPERTIES Visc @ 40°C cSt ASTM D445 46 45.9 46.0 46.2 SAMPLE IMAGES Color



Bottom



Statements of conformity to specifications are based on the simple acceptance decision rule (JCGM 106:2012)