

### **OIL ANALYSIS REPORT**

#### Sample Rating Trend



# FRICK C13-1 (S/N SGC23170427)

**Refrigeration Compressor** 

FRICK COMPRESSOR OIL #3 (--- PNT)

#### DIAGNOSIS

#### Recommendation

Resample at the next service interval to monitor.

#### Wear

All component wear rates are normal.

#### Contamination

There is no indication of any contamination in the oil. The amount and size of particulates present in the system are acceptable.

#### Fluid Condition

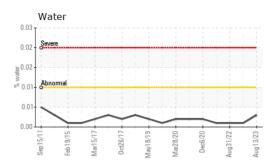
The AN level is acceptable for this fluid. The condition of the oil is suitable for further service.

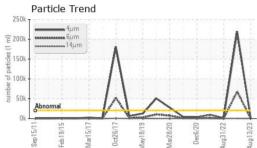
		Sep2011 Feb2	015 Mar2017 Oct2017	May2019 Mar2020 Dec2020 Aug	2022 Aug202	
SAMPLE INFORM	<b>IATION</b>	method	limit/base	current	history1	history2
Sample Number		Client Info		USP245918	USP218706	USP241512
Sample Date		Client Info		13 Aug 2023	09 Apr 2023	31 Aug 2022
Machine Age	hrs	Client Info		53727	51343	46076
Oil Age	hrs	Client Info		0	0	0
Oil Changed		Client Info		N/A	N/A	N/A
Sample Status				NORMAL	ABNORMAL	NORMAL
WEAR METALS		method	limit/base	current	history1	history2
Iron	ppm	ASTM D5185m	>8	8	8	4
Chromium	ppm	ASTM D5185m	>2	0	0	0
Nickel	ppm	ASTM D5185m		0	0	0
Titanium	ppm	ASTM D5185m		<1	0	0
Silver	ppm	ASTM D5185m	>2	0	0	<1
Aluminum	ppm	ASTM D5185m	>3	0	0	<1
Lead	ppm	ASTM D5185m	>2	0	0	<1
Copper	ppm	ASTM D5185m	>8	1	1	<1
Tin	ppm	ASTM D5185m	>4	0	0	<1
Vanadium	ppm	ASTM D5185m		<1	0	0
Cadmium	ppm	ASTM D5185m		0	0	0
ADDITIVES		method	limit/base	current	history1	history2
Boron	ppm	ASTM D5185m		0	0	0
Barium	ppm	ASTM D5185m		0	0	0
Molybdenum	ppm	ASTM D5185m		0	0	0
Manganese	ppm	ASTM D5185m		0	0	0
Magnesium	ppm	ASTM D5185m		0	0	0
Calcium	ppm	ASTM D5185m		0	0	0
Phosphorus	ppm	ASTM D5185m		0	0	0
Zinc	ppm	ASTM D5185m		0	0	0
Sulfur	ppm	ASTM D5185m		34	37	54
CONTAMINANTS	;	method	limit/base	current	history1	history2
Silicon	ppm	ASTM D5185m	>15	<1	<1	<1
Sodium	ppm	ASTM D5185m		<1	<1	0
Potassium	ppm	ASTM D5185m	>20	0	0	1
Water	%	ASTM D6304	>0.01	0.003	0.001	0.001
ppm Water	ppm	ASTM D6304	>100	28.4	14.4	14.1
FLUID CLEANLIN	IESS	method	limit/base	current	history1	history2
Particles >4µm		ASTM D7647	>20000	1579	<b>A</b> 219391	1465
Particles >6µm		ASTM D7647	>2500	455	▲ 68138	198
Particles >14µm		ASTM D7647	>320	34	429	7
Particles >21µm		ASTM D7647	>80	8	20	0
Particles >38µm		ASTM D7647	>20	0	1	0
		ASTM D7647	>4	0	0	0
Particles >/1µm						
Particles >71µm Oil Cleanliness		ISO 4406 (c)	>21/18/15	18/16/12	<b>4</b> 25/23/16	18/15/10
		ISO 4406 (c) method	>21/18/15 limit/base		▲ 25/23/16 history1	18/15/10 history2

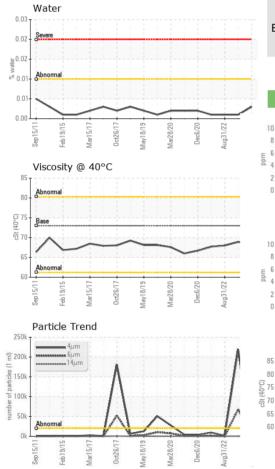
Contact/Location: JAMES EAST - PERPERUSP



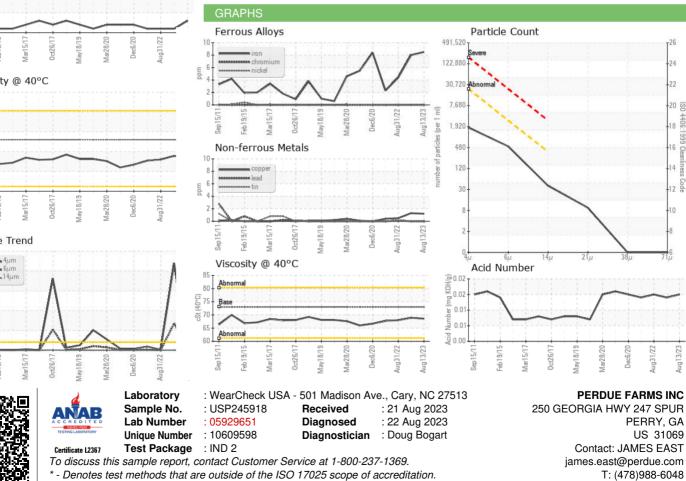
## **OIL ANALYSIS REPORT**







VISUAL		method	limit/base	current	history1	history2
White Metal	scalar	*Visual	NONE	NONE	NONE	NONE
Yellow Metal	scalar	*Visual	NONE	NONE	NONE	NONE
Precipitate	scalar	*Visual	NONE	NONE	NONE	NONE
Silt	scalar	*Visual	NONE	NONE	NONE	NONE
Debris	scalar	*Visual	NONE	NONE	NONE	NONE
Sand/Dirt	scalar	*Visual	NONE	NONE	NONE	NONE
Appearance	scalar	*Visual	NORML	NORML	NORML	NORML
Odor	scalar	*Visual	NORML	NORML	NORML	NORML
Emulsified Water	scalar	*Visual	>0.01	NEG	NEG	NEG
Free Water	scalar	*Visual		NEG	NEG	NEG
FLUID PROPERT	IES	method	limit/base	current	history1	history2
Visc @ 40°C	cSt	ASTM D445	73	68.6	68.9	68.0
SAMPLE IMAGES	3	method	limit/base	current	history1	history2
Color						CI3-1 CID:2489479 REPERCEO
Bottom						



Statements of conformity to specifications are based on the simple acceptance decision rule (JCGM 106:2012)

F: