

OIL ANALYSIS REPORT

Sample Rating Trend

NORMAL

BC-1 AB (S/N S0058HFMFTHAA3)

Refrigeration Compressor

USPI 1009-68 SC (--- GAL)

DIAGNOSIS

Recommendation

Resample at the next service interval to monitor.

Wear

All component wear rates are normal.

Contamination

There is no indication of any contamination in the oil. The amount and size of particulates present in the system are acceptable.

Fluid Condition

The AN level is acceptable for this fluid. The condition of the oil is suitable for further service.





SAMPLE INFORM	IATION	method	limit/base	current	history1	history2
Sample Number		Client Info		USP255266	USP248415	USP245219
Sample Date		Client Info		23 Aug 2023	31 May 2023	14 Mar 2023
Machine Age	hrs	Client Info		0	0	0
Oil Age	hrs	Client Info		0	0	0
Oil Changed		Client Info		N/A	N/A	N/A
Sample Status				NORMAL	NORMAL	ATTENTION
WEAR METALS		method	limit/base	current	history1	history2
Iron	ppm	ASTM D5185m	>8	<1	0	0
Chromium	ppm	ASTM D5185m	>2	0	0	0
Nickel	ppm	ASTM D5185m		0	0	0
Titanium	ppm	ASTM D5185m		0	0	0
Silver	ppm	ASTM D5185m	>2	0	0	0
Aluminum	ppm	ASTM D5185m	>3	0	0	0
Lead	ppm	ASTM D5185m	>2	0	0	0
Copper	ppm	ASTM D5185m	>8	0	0	0
Tin	ppm	ASTM D5185m	>4	0	0	0
Vanadium	ppm	ASTM D5185m		0	0	0
Cadmium	ppm	ASTM D5185m		0	0	0
ADDITIVES		method	limit/base	current	history1	history2
Boron	ppm	ASTM D5185m		0	0	0
Barium	ppm	ASTM D5185m		0	0	0
Molybdenum	ppm	ASTM D5185m		0	0	0
Manganese	ppm	ASTM D5185m		0	0	0
Magnesium	ppm	ASTM D5185m		0	<1	0
Calcium	ppm	ASTM D5185m		0	0	0
Phosphorus	ppm	ASTM D5185m		1	0	0
Zinc	ppm	ASTM D5185m		0	0	0
Sulfur	ppm	ASTM D5185m	50	31	26	37
CONTAMINANTS		method	limit/base	current	history1	history2
Silicon	ppm	ASTM D5185m	>15	0	0	<1
Sodium	ppm	ASTM D5185m		0	0	0
Potassium	ppm	ASTM D5185m	>20	0	<1	0
Water	%	ASTM D6304	>0.01	0.009	0.004	0.003
ppm Water	ppm	ASTM D6304	>100	96.9	41.2	35.8
FLUID CLEANLIN	IESS	method	limit/base	current	history1	history2
Particles >4µm		ASTM D7647	>10000	2215	3672	12295
Particles >6µm		ASTM D7647	>2500	534	933	▲ 2572
Particles >14µm		ASTM D7647	>320	33	44	50
Particles >21µm		ASTM D7647	>80	8	8	9
Particles >38µm		ASTM D7647	>20	0	0	0
Particles >71µm		ASTM D7647	>4	0	0	0
Oil Cleanliness		ISO 4406 (c)	>20/18/15	18/16/12	19/17/13	▲ 21/19/13
FLUID DEGRADA	TION	method	limit/base	current	history1	history2
Acid Number (AN)	mg KOH/g	ASTM D974	0.005	0.016	0.015	0.014



Water

0.03

Ê 150

Te 100

50

OIL ANALYSIS REPORT

scalar

scalar

scalar

scalar

*Visual

*Visual

*Visual

*Visual

scalar *Visual

White Metal

Yellow Metal

GRAPHS Ferrous Alloys

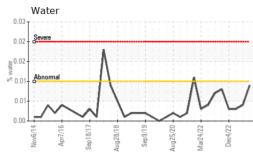
Non-ferrous Metals

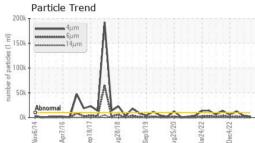
* - Denotes test methods that are outside of the ISO 17025 scope of accreditation.

Precipitate

Silt

Debris







NONE

LIGHT

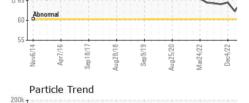
NONE

NORML

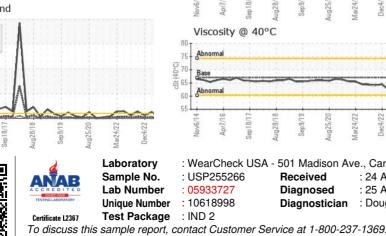
NEG

62.3

0.02 a 0.03 0.0 0.00 1ar74/77 CC/Prol Aug 28/1 Viscosity @ 40°C 80 7 () 7 40°C 53 G



8



122,88 30.72 20 8 lec4/77 1406 Der 1,920 6661 480 120 30 ec4/77 1ar74/77 Acid Number (B/H0.03 ₽0.02 20.00 Dec4/22 -Aug25/20 Mar24/22 Sep 18/17 ug25/20 Vlar24/22 1/6ua ug28/1 **CONAGRA FOODS - TABLE SPREADS PLT** : WearCheck USA - 501 Madison Ave., Cary, NC 27513 4300 W 62ND ST Received : 24 Aug 2023 : 25 Aug 2023 INDIANAPOLIS, IN Diagnosed : Doug Bogart Diagnostician US 46268

Particle Count

491 52

Contact: benjamin evans benjamin.evans@conagra.com T: (317)554-6078 Statements of conformity to specifications are based on the simple acceptance decision rule (JCGM 106:2012) F: x:

Contact/Location: benjamin evans - CONIND