

# **OIL ANALYSIS REPORT**

#### Sample Rating Trend



## Machine Id **1316** Component **Diesel Engine** Fluid **DIESEL ENGINE OIL SAE 15W40 (--- GAL)**

#### DIAGNOSIS

#### Recommendation

Resample at the next service interval to monitor. Please specify the component make and model with your next sample. Please specify the brand, type, and viscosity of the oil on your next sample.

# Wear

All component wear rates are normal.

# Contamination

There is no indication of any contamination in the oil.

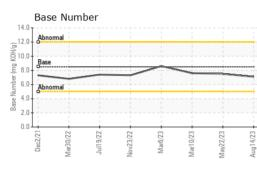
# Fluid Condition

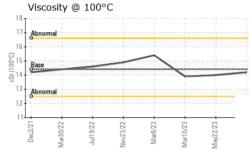
The BN result indicates that there is suitable alkalinity remaining in the oil. The condition of the oil is suitable for further service.

Dw2021 Mw2022 Jul2022 Nw2022 Mw2023 Mw2023 Awy2023 Awy2023								
SAMPLE INFORM	<b>MATION</b>	method	limit/base	current	history1	history2		
Sample Number		Client Info		WC0844954	WC0810368	WC0790574		
Sample Date		Client Info		14 Aug 2023	22 May 2023	10 Mar 2023		
Machine Age	mls	Client Info		280523	275111	0		
Oil Age	mls	Client Info		0	0	0		
Oil Changed		Client Info		Changed	Changed	Changed		
Sample Status				NORMAL	NORMAL	NORMAL		
CONTAMINATIO	N	method	limit/base	current	history1	history2		
Fuel		WC Method	>5	<1.0	<1.0	<1.0		
Glycol		WC Method		NEG	NEG	NEG		
WEAR METALS		method	limit/base	current	history1	history2		
Iron	ppm	ASTM D5185m	>100	10	9	12		
Chromium	ppm	ASTM D5185m	>20	<1	<1	<1		
Nickel	ppm	ASTM D5185m	>4	0	0	0		
Titanium	ppm	ASTM D5185m		0	0	<1		
Silver	ppm	ASTM D5185m	>3	0	0	0		
Aluminum	ppm	ASTM D5185m	>20	4	<1	3		
Lead	ppm	ASTM D5185m	>40	0	0	0		
Copper	ppm	ASTM D5185m	>330	<1	2	1		
Tin	ppm	ASTM D5185m	>15	<1	<1	0		
Vanadium	ppm	ASTM D5185m		0	0	<1		
Cadmium	ppm	ASTM D5185m		0	0	0		
ADDITIVES		method	limit/base	current	history1	history2		
Boron	ppm	ASTM D5185m	250	14	9	9		
Barium	ppm	ASTM D5185m	10	0	0	2		
Molybdenum	ppm	ASTM D5185m	100	87	71	68		
Molybdenum Manganese		ASTM D5185m ASTM D5185m	100	87 <1	71 <1	68 <1		
,	ppm		100 450	-				
Manganese	ppm ppm	ASTM D5185m		<1	<1	<1		
Manganese Magnesium	ppm ppm ppm	ASTM D5185m ASTM D5185m	450	<1 350	<1 346	<1 375		
Manganese Magnesium Calcium	ppm ppm ppm ppm	ASTM D5185m ASTM D5185m ASTM D5185m	450 3000	<1 350 2181	<1 346 1928	<1 375 1891		
Manganese Magnesium Calcium Phosphorus	ppm ppm ppm ppm ppm	ASTM D5185m ASTM D5185m ASTM D5185m ASTM D5185m	450 3000 1150	<1 350 2181 1150	<1 346 1928 1051	<1 375 1891 1089		
Manganese Magnesium Calcium Phosphorus Zinc	ppm ppm ppm ppm ppm ppm ppm	ASTM D5185m ASTM D5185m ASTM D5185m ASTM D5185m ASTM D5185m	450 3000 1150 1350	<1 350 2181 1150 1410	<1 346 1928 1051 1304	<1 375 1891 1089 1307		
Manganese Magnesium Calcium Phosphorus Zinc Sulfur	ppm ppm ppm ppm ppm ppm ppm	ASTM D5185m ASTM D5185m ASTM D5185m ASTM D5185m ASTM D5185m ASTM D5185m	450 3000 1150 1350 4250	<1 350 2181 1150 1410 4471	<1 346 1928 1051 1304 3924	<1 375 1891 1089 1307 3537		
Manganese Magnesium Calcium Phosphorus Zinc Sulfur CONTAMINANTS	ppm ppm ppm ppm ppm ppm ppm	ASTM D5185m ASTM D5185m ASTM D5185m ASTM D5185m ASTM D5185m ASTM D5185m <b>Method</b>	450 3000 1150 1350 4250 limit/base	<1 350 2181 1150 1410 4471 current	<1 346 1928 1051 1304 3924 history1	<1 375 1891 1089 1307 3537 history2		
Manganese Magnesium Calcium Phosphorus Zinc Sulfur CONTAMINANTS Silicon	ppm ppm ppm ppm ppm ppm ppm	ASTM D5185m ASTM D5185m ASTM D5185m ASTM D5185m ASTM D5185m ASTM D5185m ASTM D5185m	450 3000 1150 1350 4250 limit/base >25	<1 350 2181 1150 1410 4471 current 6	<1 346 1928 1051 1304 3924 history1 3	<1 375 1891 1089 1307 3537 history2 5		
Manganese Magnesium Calcium Phosphorus Zinc Sulfur CONTAMINANTS Silicon Sodium	ppm ppm ppm ppm ppm ppm ppm	ASTM D5185m ASTM D5185m ASTM D5185m ASTM D5185m ASTM D5185m <b>method</b> ASTM D5185m ASTM D5185m	450 3000 1150 1350 4250 imit/base >25 >158	<1 350 2181 1150 1410 4471 current 6 2	<1 346 1928 1051 1304 3924 history1 3 <1	<1 375 1891 1089 1307 3537 history2 5 4		
Manganese Magnesium Calcium Phosphorus Zinc Sulfur CONTAMINANTS Silicon Sodium Potassium	ppm ppm ppm ppm ppm ppm ppm	ASTM D5185m ASTM D5185m ASTM D5185m ASTM D5185m ASTM D5185m ASTM D5185m ASTM D5185m ASTM D5185m ASTM D5185m	450 3000 1150 1350 4250 <b>limit/base</b> >25 >158 >20	<1 350 2181 1150 1410 4471 current 6 2 0	<1 346 1928 1051 1304 3924 history1 3 <1 2	<1 375 1891 1089 1307 3537 history2 5 4 <1		
Manganese Magnesium Calcium Phosphorus Zinc Sulfur CONTAMINANTS Silicon Sodium Potassium INFRA-RED	ppm ppm ppm ppm ppm ppm ppm	ASTM D5185m ASTM D5185m ASTM D5185m ASTM D5185m ASTM D5185m ASTM D5185m ASTM D5185m ASTM D5185m ASTM D5185m ASTM D5185m	450 3000 1150 1350 4250 <b>limit/base</b> >25 >158 >20 <b>limit/base</b>	<1 350 2181 1150 1410 4471 current 6 2 0 0 current	<1 346 1928 1051 1304 3924 history1 3 <1 2 history1	<1 375 1891 1089 1307 3537 history2 5 4 <1		
Manganese Magnesium Calcium Phosphorus Zinc Sulfur CONTAMINANTS Silicon Sodium Potassium INFRA-RED Soot %	ppm ppm ppm ppm ppm ppm ppm ppm ppm	ASTM D5185m ASTM D51854	450 3000 1150 1350 4250 <b>limit/base</b> >25 >158 >20 <b>limit/base</b> >3	<1 350 2181 1150 1410 4471 current 6 2 0 current 0.4	<1 346 1928 1051 1304 3924 history1 3 <1 2 history1 0.4	<1 375 1891 1089 1307 3537 history2 5 4 <1 kistory2 0.4		
Manganese Magnesium Calcium Phosphorus Zinc Sulfur CONTAMINANTS Silicon Sodium Potassium INFRA-RED Soot % Nitration	ppm ppm ppm ppm ppm ppm ppm ppm ppm ppm	ASTM D5185m ASTM D7844 *ASTM D7844	450 3000 1150 1350 4250 <b>limit/base</b> >25 >158 >20 <b>limit/base</b> >3 >20	<1 350 2181 1150 1410 4471 <i>current</i> 6 2 0 <i>current</i> 0.4 9.6	<1 346 1928 1051 1304 3924 <u>history1</u> 3 <1 2 <u>history1</u> 0.4 9.3	<1 375 1891 1089 1307 3537 history2 5 4 <1 kistory2 0.4 9.3		
Maganese Magnesium Calcium Phosphorus Zinc Sulfur CONTAMINANTS Silicon Sodium Potassium INFRA-RED Soot % Nitration Sulfation	ppm ppm ppm ppm ppm ppm ppm ppm ppm ppm	ASTM D5185m ASTM D7844 *ASTM D7624	450 3000 1150 1350 4250 <b>limit/base</b> >25 >158 >20 <b>limit/base</b> >3 >20 >30	<1 350 2181 1150 1410 4471 <i>current</i> 6 2 0 <i>current</i> 0.4 9.6 20.3	<1 346 1928 1051 1304 3924 history1 3 <1 2 history1 0.4 9.3 20.9	<1 375 1891 1089 1307 3537 history2 5 4 <1 kistory2 0.4 9.3 20.4		
Maganese Magnesium Calcium Phosphorus Zinc Sulfur CONTAMINANTS Silicon Sodium Potassium INFRA-RED Soot % Nitration Sulfation FLUID DEGRADA	ppm ppm ppm ppm ppm ppm ppm ppm ppm ppm	ASTM D5185m ASTM D5185m ASTM D5185m ASTM D5185m ASTM D5185m ASTM D5185m ASTM D5185m ASTM D5185m ASTM D5185m ASTM D5185m *ASTM D7844 *ASTM D7624 *ASTM D7624 *ASTM D7415	450 3000 1150 1350 4250 imit/base >25 >158 >20 imit/base >3 >20 >30 imit/base >20	<1 350 2181 1150 1410 4471 <i>current</i> 6 2 0 <i>current</i> 0.4 9.6 20.3 <i>current</i>	<1 346 1928 1051 1304 3924 history1 3 <1 2 history1 0.4 9.3 20.9 history1	<1 375 1891 1089 1307 3537 history2 5 4 <1 kistory2 0.4 9.3 20.4 history2		

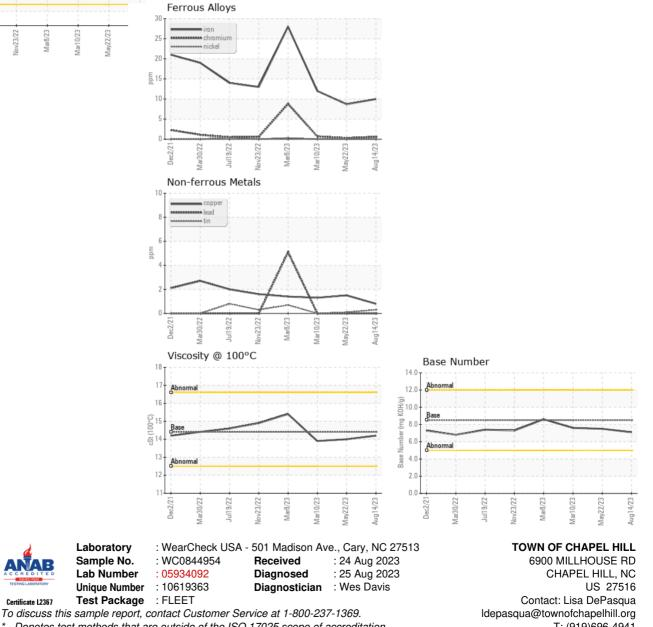



# **OIL ANALYSIS REPORT**





VISUAL		method	limit/base	current	history1	history2
White Metal	scalar	*Visual	NONE	NONE	NONE	NONE
Yellow Metal	scalar	*Visual	NONE	NONE	NONE	NONE
Precipitate	scalar	*Visual	NONE	NONE	NONE	NONE
Silt	scalar	*Visual	NONE	NONE	NONE	NONE
Debris	scalar	*Visual	NONE	NONE	NONE	NONE
Sand/Dirt	scalar	*Visual	NONE	NONE	NONE	NONE
Appearance	scalar	*Visual	NORML	NORML	NORML	NORML
Odor	scalar	*Visual	NORML	NORML	NORML	NORML
Emulsified Water	scalar	*Visual	>0.2	NEG	NEG	NEG
Free Water	scalar	*Visual		NEG	NEG	NEG
FLUID PROPERT	TIES	method	limit/base	current	history1	history2
Visc @ 100°C	cSt	ASTM D445	14.4	14.2	14.0	13.9
GRAPHS						





ñ