

OIL ANALYSIS REPORT

Sample Rating Trend

SAMPLE INFORMATION method limit/base

NORMAL



Machine Id GZJ00403 Component

Biogas Engine

PETRO CANADA SENTRON CG 40 (--- GAL)



DIAGNOOIO

Recommendation

Resample at the next service interval to monitor. (Customer Sample Comment: Total oil added 13 gal)

Fluic

Wear

All component wear rates are normal.

Contamination

Fuel content negligible. There is no indication of any contamination in the oil.

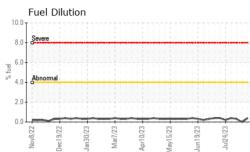
Fluid Condition

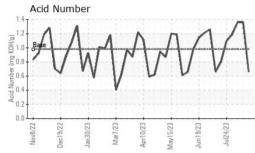
The BN result indicates that there is suitable alkalinity remaining in the oil. The AN level is acceptable for this fluid. The condition of the oil is suitable for further service.

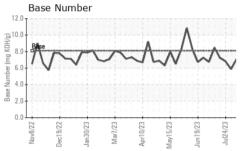
Sample Number		Client Info		WC0836441	WC0836449	WC0799210	
Sample Date		Client Info		21 Aug 2023	15 Aug 2023	07 Aug 2023	
Machine Age	hrs	Client Info		116709	116580	116387	
Oil Age	hrs	Client Info		93	983	790	
Oil Changed		Client Info		N/A	N/A	N/A	
Sample Status				NORMAL	ABNORMAL	ABNORMAL	
CONTAMINATIO	N	method	limit/base	current	history1	history2	
Glycol		WC Method		NEG	NEG	NEG	
WEAR METALS		method	limit/base	current	history1	history2	
Iron	ppm	ASTM D5185m	>45	2	11	8	
Chromium	ppm	ASTM D5185m	>2	0	<1	<1	
Nickel	ppm	ASTM D5185m	>2	0	1	0	
Titanium	ppm	ASTM D5185m		0	<1	<1	
Silver	ppm	ASTM D5185m	>5	0	0	0	
Aluminum	ppm	ASTM D5185m	>10	<1	4	2	
Lead	ppm	ASTM D5185m	>5	<1	5	2	
Copper	ppm	ASTM D5185m	>14	<1	2	2	
Tin	ppm	ASTM D5185m	>13	1	8	6	
Vanadium	ppm	ASTM D5185m		<1	0	0	
Cadmium	ppm	ASTM D5185m		0	0	0	
ADDITIVES		method	limit/base	current	history1	history2	
Boron	ppm	ASTM D5185m	0	0	0	0	
Barium	ppm	ASTM D5185m	1	0	1	0	
Molybdenum	ppm	ASTM D5185m	2	<1	2	<1	
Manganese	ppm	ASTM D5185m	1	0	<1	<1	
Magnesium	ppm	ASTM D5185m	9	11	11	15	
Calcium	ppm	ASTM D5185m	2712	2818	3254	3099	
Phosphorus	ppm	ASTM D5185m	292	297	307	308	
Zinc	ppm	ASTM D5185m	342	344	393	376	
Sulfur	ppm	ASTM D5185m	2575	3781	3953	4201	
CONTAMINANTS	;	method	limit/base	current	history1	history2	
Silicon	ppm	ASTM D5185m	>200	85	4 73	4 04	
Sodium	ppm	ASTM D5185m		2	0	1	
Potassium	ppm	ASTM D5185m	>20	0	1	0	
Fuel	%	ASTM D3524	>4.0	0.4	0.0	0.3	
INFRA-RED		method	limit/base	current	history1	history2	
Soot %	%	*ASTM D7844		0	0	0	
Nitration	Abs/cm	*ASTM D7624	>20	4.1	6.3	6.0	
Sulfation	Abs/.1mm	*ASTM D7415	>30	14.9	23.3	22.4	
FLUID DEGRADA	TION	method	limit/base	current	history1	history2	
Oxidation	Abs/.1mm	*ASTM D7414	>25	8.1	14.9	13.9	
Acid Number (AN)	mg KOH/g	ASTM D8045	0.98	0.66	1.36	1.36	
Base Number (BN)	mg KOH/g	ASTM D2896	8.1	8.34	7.07	7.07	

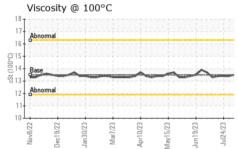


OIL ANALYSIS REPORT









f

	VISUAL		method	limit/base	current	history1	history2
	White Metal	scalar	*Visual	NONE	NONE	NONE	NONE
	Yellow Metal	scalar	*Visual	NONE	NONE	NONE	NONE
	Precipitate	scalar	*Visual	NONE	NONE	NONE	NONE
****	Silt	scalar	*Visual	NONE	NONE	NONE	NONE
	Debris	scalar	*Visual	NONE	NONE	NONE	NONE
	Sand/Dirt		*Visual	NONE	NONE	NONE	NONE
		scalar scalar	*Visual	NORML	NORML	NORML	NORML
Mar7/23 Apr10/23 Jun19/23 Jul24/23	Appearance Odor						NORML
7 × r ·	Emulsified Water	scalar	*Visual *Visual	NORML	NORML NEG	NORML	NEG
	Free Water	scalar	*Visual	>0.1	NEG	NEG NEG	NEG
		scalar		Part la const			
A A A A A A A A A A A A A A A A A A A	FLUID PROPERT		method	limit/base	current	history1	history2
VVVVI	Visc @ 100°C	cSt	ASTM D445	13.5	13.1	13.8	13.5
· · · · · · · · · · · · · · · · · · ·	GRAPHS						
	Iron (ppm)			10	Lead (ppm)		
***	80 - Severe				Ocvere		
ar7, 15, 24,	60						
	40 - Abnormal			E d	Abnormal		A A
	20				$\Lambda \Lambda$	1	NA
		~				Pur Vi	
Λ	Nov8/22 Dec19/22 Jan30/23 Mar7/23	Apr10/23	May15/23 Jun19/23 Jun24/23		Nov8/22 Dec19/22 Jan30/23	Mar7/23 - Apr10/23 - May15/23 -	Jun 19/23 - Jul 24/23 -
	1	Ap	Ma Ju Ju				որ
	Aluminum (ppm)				Chromium (ppi	n)	
	Severe 15				Severe		
	10 - Abnormal			mdd			
Mar7/23 Apr10,23 May15,23 Jun19,23 Jul24,23	den den den de			đ,	Abnormal		
Ma Ju Ju	5 m	~/	5 00	~	1~~~		1 -
°C						52 52 52	
	Nov8/22 Dec19/22 Jan30/23 Mar7/23	Apr10/23	May15/23 Jun19/23 Jun24/23		Nov8/22 Dec19/22 Jan30/23	Mar7/23 Apr10/23 May15/23	Jun 19/23 Jul 24/23
	Copper (ppm)		2 7		Silicon (ppm)	~ 2	
	³⁰ Severe			600	Tabler		
Statistical Solution of the local division o	25			500	1 A A	- 1 1	0 1
	15 - Abnormal			특 300		$\Lambda \Lambda$	AA
	10			200	Abnormal /	VVI	///
Mar7/23 Apr10/23 May15/23 Jun19/23	1 mm	~	~~	100		V	······································
Mar Jun 1 Jul		Apr10/23	lay15/23 un19/23			Mar7/23 Apr10/23 May15/23	Jun 19/23
	Nov8/22 Dec19/22 Jan30/23 Mar7/23	Apr1	May15/23 Jun19/23		Nov8/22 Dec19/22 Jan30/23	Mar7/23 Apr10/23 May15/23	Jun 19/23 Jul 24/23
	Viscosity @ 100°C				Base Number		
	Abnormal				110000000000000000000000000000000000000		٨
ç	In + 7			Q 8.0	Base	~ ^ ~	$A \rightarrow $
(2-00) 153	14 - Base	The second second		<u>ب</u> الم		- www	~~~
8	12 - Abnormal			(B)H03. (B)H03			
	10			0.0] - + + + +		
	Nov8/22 Dec19/22 Jan30/23 Mar7/23	Apr10/23	May15/23 Jun19/23 Jun24/23		Nov8/22 Dec19/22 Jan30/23	Mar7/23 Apr10/23 May15/23	Jun 19/23 Jul 24/23
	N Jar M	Ap	ma mL	2	N Jar	M Ap Mar	ul Ju
	: WearCheck USA - 5				3		BIOENERGY
		Received		Aug 2023		74265 Bombin	
Lab Number Unique Number		Diagnos Diagnost		Aug 2023 1 Baldridge		t	Boardman, OR US 97818
	: MOB 2 (Additional 1					Contact: E	Blain Middleton
To discuss this sample report, co	ontact Customer Servi	ce at 1-8	800-237-1369	Э.		bmiddleton@a	rchaea.energy

* - Denotes test methods that are outside of the ISO 17025 scope of accreditation.

Statements of conformity to specifications are based on the simple acceptance decision rule (JCGM 106:2012)

Page 2 of 2

F:

T: (541)481-3232