

## **OIL ANALYSIS REPORT**

### Area Machine Id HAPL SCREEN CONVEYOR ON DUST COLLECTOR SOUTH (S/N 16-1100-0435) Component Gearbox Fluid GEAR OIL ISO 220 (--- QTS)

#### DIAGNOSIS

#### Recommendation

Little or no information is provided as to the component and lubricant being tested. Recommendations are therefore generic in nature and may not apply to the current application. Please forward information as to equipment type, reservoir capacity, lubricant type and any pertinent information to allow for a more accurate assessment. Resample at the next service interval to monitor. NOTE: Please provide information regarding reservoir capacity, filter type and micron rating with next sample. Please specify the brand, type, and viscosity of the oil on your next sample.

#### Wear

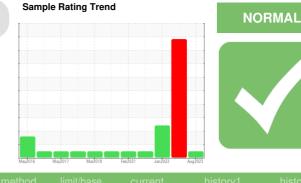
All component wear rates are normal.

#### Contamination

The water content is negligible. There is no indication of any contamination in the oil.

#### Fluid Condition

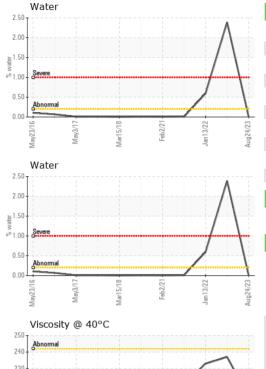
The AN level is acceptable for this fluid. The condition of the oil is suitable for further service.



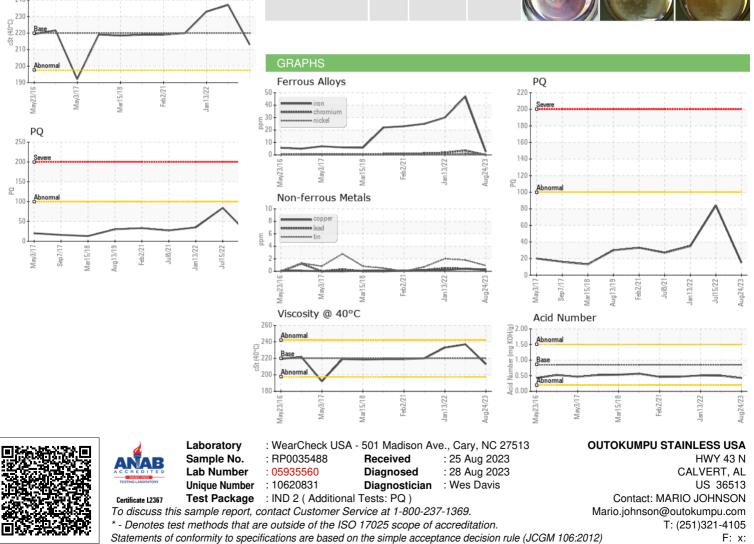
SAMPLE INFORM	<b>IATION</b>	method	limit/base	current	history1	history2
Sample Number		Client Info		RP0035488	RP0028815	RP0024604
Sample Date		Client Info		24 Aug 2023	15 Jul 2022	13 Jan 2022
Machine Age	hrs	Client Info		0	0	0
Oil Age	hrs	Client Info		0	0	0
Oil Changed		Client Info		N/A	N/A	N/A
Sample Status				NORMAL	SEVERE	ABNORMAL
WEAR METALS		method	limit/base	current	history1	history2
PQ		ASTM D8184		15	84	35
Iron	ppm	ASTM D5185m	>200	2	47	30
Chromium	ppm	ASTM D5185m	>15	0	4	2
Nickel	ppm	ASTM D5185m	>15	<1	1	<1
Titanium	ppm	ASTM D5185m		0	<1	<1
Silver	ppm	ASTM D5185m		0	<1	<1
Aluminum	ppm	ASTM D5185m	>25	0	1	<1
Lead	ppm	ASTM D5185m	>100	<1	<1	<1
Copper	ppm	ASTM D5185m	>200	<1	<1	<1
Tin	ppm	ASTM D5185m	>25	<1	2	2
Antimony	ppm	ASTM D5185m	>5			<1
Vanadium	ppm	ASTM D5185m		0	0	0
Cadmium	ppm	ASTM D5185m		0	<1	<1
ADDITIVES		method	limit/base	current	history1	history2
Boron	ppm	ASTM D5185m	50	0	7	18
Barium	ppm	ASTM D5185m	15	1	0	0
Molybdenum	ppm	ASTM D5185m	15	0	<1	<1
Manganese	ppm	ASTM D5185m		<1	<1	<1
Magnesium	ppm	ASTM D5185m	50	<1	<1	0
Calcium	ppm	ASTM D5185m	50	5	5	9
Phosphorus	ppm	ASTM D5185m	350	243	181	267
Zinc	ppm	ASTM D5185m	100	6	36	39
CONTAMINANTS	;	method	limit/base	current	history1	history2
Silicon	ppm	ASTM D5185m	>50	2	2	<1
Sodium	ppm	ASTM D5185m		0	0	<1
Potassium	ppm	ASTM D5185m	>20	1	<1	<1
Water	%	ASTM D6304	>0.2	0.003	2.39	▲ 0.594
ppm Water	ppm	ASTM D6304	>2000	31.8	23900	▲ 5940
FLUID DEGRADA		method	limit/base	current	history1	history2
Acid Number (AN)	mg KOH/g	ASTM D8045	0.85	0.42	0.50	0.509



# **OIL ANALYSIS REPORT**



VISUAL		method	limit/base	current	history1	history2
White Metal	scalar	*Visual	NONE	NONE	NONE	NONE
Yellow Metal	scalar	*Visual	NONE	NONE	NONE	NONE
Precipitate	scalar	*Visual	NONE	NONE	NONE	NONE
Silt	scalar	*Visual	NONE	NONE	NONE	NONE
Debris	scalar	*Visual	NONE	NONE	LIGHT	NONE
Sand/Dirt	scalar	*Visual	NONE	NONE	NONE	NONE
Appearance	scalar	*Visual	NORML	NORML	🔺 MILKY	🔺 MILKY
Odor	scalar	*Visual	NORML	NORML	NORML	NORML
Emulsified Water	scalar	*Visual	>0.2	NEG	0.2%	0.2%
Free Water	scalar	*Visual		NEG	• 10.0	NEG
FLUID PROPERT	IES	method	limit/base	current	history1	history2
Visc @ 40°C	cSt	ASTM D445	220	213	237	233
SAMPLE IMAGES	\$	method	limit/base	current	history1	history2
Color						
Bottom						



Submitted By: DALE ROBINSON