TULCO WEATERK

OIL ANALYSIS REPORT

COMPRESSOR STATIONS/RED HILLS WEST AREA BANDIT (S/N F1901035440) Component

Compressor

TULCO LUBSOIL LPG WS 150 (--- GAL)

DIAGNOSIS

Recommendation

Resample at the next service interval to monitor.

Wear

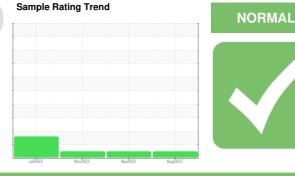
All component wear rates are normal.

Contamination

The amount and size of particulates present in the system are acceptable. There is no indication of any contamination in the oil.

Fluid Condition

The AN level is acceptable for this fluid. The condition of the oil is suitable for further service.

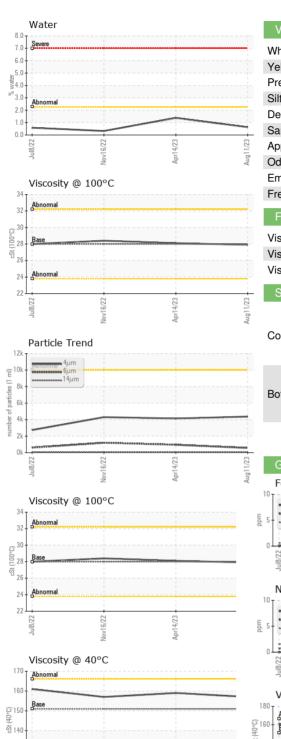




			11 1. //		ugzuza	
SAMPLE INFORM	IATION	method	limit/base	current	history1	history2
Sample Number		Client Info		TO60001213	TO60000810	TO70000187
Sample Date		Client Info		11 Aug 2023	14 Apr 2023	16 Nov 2022
Machine Age	hrs	Client Info		22026	19255	15783
Oil Age	hrs	Client Info		0	0	12655
Oil Changed		Client Info		Not Changd	N/A	Oil Added
Sample Status				NORMAL	NORMAL	NORMAL
WEAR METALS		method	limit/base	current	history1	history2
Iron	ppm	ASTM D5185m	>50	<1	0	<1
Chromium	ppm	ASTM D5185m	>10	0	<1	<1
Nickel	ppm	ASTM D5185m		<1	<1	<1
Titanium	ppm	ASTM D5185m		0	0	0
Silver	ppm	ASTM D5185m		0	0	<1
Aluminum	ppm	ASTM D5185m	>25	<1	0	<1
Lead	ppm	ASTM D5185m	>25	<1	0	1
Copper	ppm	ASTM D5185m		<1	0	<1
Tin	ppm	ASTM D5185m	>15	<1	<1	2
Vanadium	ppm	ASTM D5185m		0	<1	<1
Cadmium	ppm	ASTM D5185m		0	0	<1
ADDITIVES		method	limit/base	current	history1	history2
Boron					0	1
	ppm		0	0		0
Barium	ppm		0	0	0	÷
Molybdenum	ppm	ASTM D5185m	0	0	0	<1
Manganese	ppm	ASTM D5185m		<1	0	0
Magnesium	ppm	ASTM D5185m	0	1	<1	3
Calcium	ppm	ASTM D5185m		0	0	0
Phosphorus	ppm	ASTM D5185m	0	4	5	27
Zinc	ppm	ASTM D5185m	0	0	0	<1
Sulfur	ppm	ASTM D5185m	0	117	122	48
CONTAMINANTS		method	limit/base	current	history1	history2
Silicon	ppm	ASTM D5185m	>25	<1	1	<1
Sodium	ppm	ASTM D5185m		<1	4	0
Potassium	ppm	ASTM D5185m	>20	1	<1	4
Water	%	ASTM D6304	>2.26	0.630	1.38	0.324
ppm Water	ppm	ASTM D6304	>22600	6300.2	13800	3248.5
FLUID CLEANLIN	IESS	method	limit/base	current	history1	history2
Particles >4µm		ASTM D7647	>10000	4363	4133	4303
Particles >6µm		ASTM D7647	>1300	570	953	1194
Particles >14µm		ASTM D7647	>320	43	46	59
Particles >21µm		ASTM D7647	>80	9	11	8
Particles >38µm		ASTM D7647	>20	0	0	1
Particles >71µm		ASTM D7647	>4	0	0	0
Oil Cleanliness		ISO 4406 (c)	>20/17/15	19/16/13	19/17/13	19/17/13
FLUID DEGRADA		method	limit/base	current	history1	history2
Acid Number (AN)	mg KOH/g	ASTM D8045		0.33	0.21	0.30

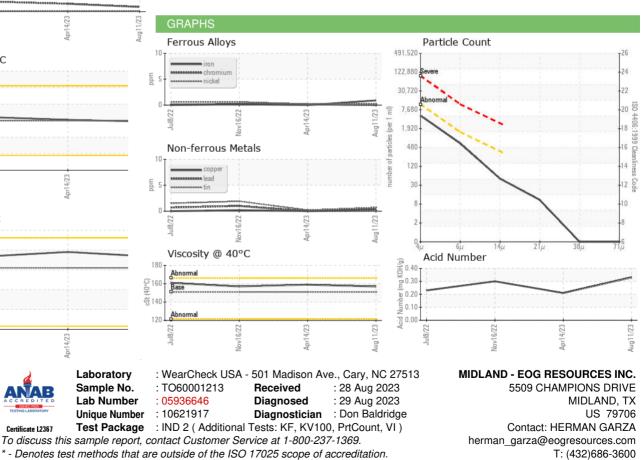


OIL ANALYSIS REPORT



VISUAL		method	limit/base	current	history1	history2
White Metal	scalar	*Visual	NONE	NONE	NONE	NONE
Yellow Metal	scalar	*Visual	NONE	NONE	NONE	NONE
Precipitate	scalar	*Visual	NONE	NONE	NONE	NONE
Silt	scalar	*Visual	NONE	NONE	NONE	NONE
Debris	scalar	*Visual	NONE	NONE	NONE	NONE
Sand/Dirt	scalar	*Visual	NONE	NONE	NONE	NONE
Appearance	scalar	*Visual	NORML	NORML	NORML	NORML
Odor	scalar	*Visual	NORML	NORML	NORML	NORML
Emulsified Water	scalar	*Visual	>2.26	NEG	NEG	NEG
Free Water	scalar	*Visual		NEG	NEG	NEG
FLUID PROPERT	IES	method	limit/base	current	history1	history2
Visc @ 40°C	cSt	ASTM D445	151	157	159	157
Visc @ 100°C	cSt	ASTM D445	28	27.9	28.1	28.4
Viscosity Index (VI)	Scale	ASTM D2270	224	217	216	221
SAMPLE IMAGES		method	limit/base	current	history1	history2
Color					9	

Bottom



* - Denotes test methods that are outside of the ISO 17025 scope of accreditation. Statements of conformity to specifications are based on the simple acceptance decision rule (JCGM 106:2012)

Certificate L2367

4/23

130

120

Submitted By: JAVIER FRANCO

F: