

OIL ANALYSIS REPORT

Sample Rating Trend

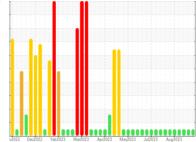
NORMAL



Hancock CAT 3 (S/N 3RC00176)

Biogas Engine

CHEVRON HDAX LFG SAE 40 (--- GAL)





SAMPLE INFOR		method	limit/base	current	history1	history2
			- mm/base			
Sample Number		Client Info		WC0851193	WC0851183	WC0851191
Sample Date	la un	Client Info		22 Sep 2023	08 Sep 2023	30 Aug 2023
Machine Age	hrs	Client Info		70203	69866	69650
Oil Age	hrs	Client Info		1221 Not Observed	884	668
Oil Changed		Client Info		Not Changd	Not Changd	Not Changd
Sample Status				NORMAL	NORMAL	NORMAL
CONTAMINATIC	ON	method	limit/base	current	history1	history2
Fuel		WC Method	>4.0	<1.0	<1.0	<1.0
Glycol		WC Method		NEG	NEG	NEG
WEAR METALS		method	limit/base	current	history1	history2
Iron	ppm	ASTM D5185m	>15	2	2	2
Chromium	ppm	ASTM D5185m	>4	<1	0	0
Nickel	ppm	ASTM D5185m	>2	1	0	0
Titanium	ppm	ASTM D5185m		0	0	0
Silver	ppm	ASTM D5185m	>5	0	0	0
Aluminum	ppm	ASTM D5185m	>6	3	<1	<1
_ead	ppm	ASTM D5185m	>9	2	<1	<1
Copper	ppm	ASTM D5185m	>14	<1	<1	<1
Tin	ppm	ASTM D5185m	>4	5	4	4
Vanadium	ppm	ASTM D5185m		0	0	0
Cadmium	ppm	ASTM D5185m		0	0	0
ADDITIVES		method	limit/base	current	history1	history2
Boron	ppm	ASTM D5185m		0	0	0
Barium	ppm	ASTM D5185m		1	0	0
Molybdenum	ppm	ASTM D5185m		0	<1	1
Manganese	ppm	ASTM D5185m		<1	<1	<1
Magnesium	ppm	ASTM D5185m		7	4	4
Calcium	ppm	ASTM D5185m		1993	2084	2071
Phosphorus	ppm	ASTM D5185m	270	304	321	313
Zinc	ppm	ASTM D5185m	310	397	370	364
Sulfur	ppm	ASTM D5185m		2588	2576	2558
CONTAMINANT	S	method	limit/base	current	history1	history2
Silicon	ppm	ASTM D5185m	>181	147	141	130
Sodium	ppm	ASTM D5185m		0	1	1
Potassium	ppm	ASTM D5185m	>20	2	0	0
INFRA-RED		method	limit/base	current	history1	history2
Soot %	%	*ASTM D7844		0.1	0.1	0.1
Nitration	Abs/cm	*ASTM D7624	>20	7.7	8.0	8.1
Sulfation	Abs/.1mm	*ASTM D7415	>30	22.5	22.3	21.1
FLUID DEGRAD	ATION	method	limit/base	current	history1	history2
Oxidation	Abs/.1mm	*ASTM D7414	>25	19.6	19.2	17.3
		10711	1.0		1.01	4

1.93

3.76

6.0

Acid Number (AN) mg KOH/g ASTM D8045 1.8

Base Number (BN) mg KOH/g ASTM D2896

DIAGNOSIS

Recommendation

Resample at the next service interval to monitor.

Wear

All component wear rates are normal.

Contamination

There is no indication of any contamination in the oil.

Fluid Condition

The BN result indicates that there is suitable alkalinity remaining in the oil. The AN level is acceptable for this fluid. The condition of the oil is suitable for further service.

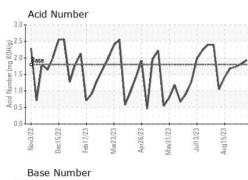
1.73 3.52

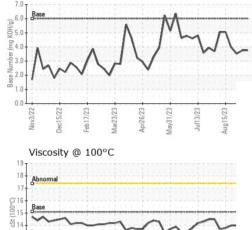
1.81

3.75



OIL ANALYSIS REPORT





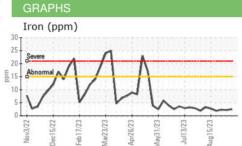
Aar23/23

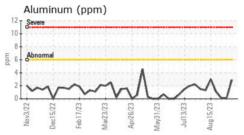
/lay31/23

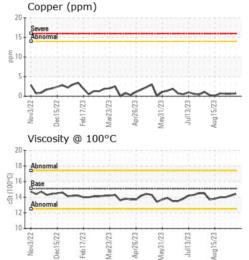
nr26/23

Aug15/23

VISUAL		method	limit/base	current	history1	history2
White Metal	scalar	*Visual	NONE	NONE	NONE	NONE
Yellow Metal	scalar	*Visual	NONE	NONE	NONE	NONE
Precipitate	scalar	*Visual	NONE	NONE	NONE	NONE
Silt	scalar	*Visual	NONE	NONE	NONE	NONE
Debris	scalar	*Visual	NONE	NONE	NONE	NONE
Sand/Dirt	scalar	*Visual	NONE	NONE	NONE	NONE
Appearance	scalar	*Visual	NORML	NORML	NORML	NORML
Odor	scalar	*Visual	NORML	NORML	NORML	NORML
Emulsified Water	scalar	*Visual	>0.1	NEG	NEG	NEG
Free Water	scalar	*Visual		NEG	NEG	NEG
FLUID PROPERT	IES	method	limit/base	current	history1	history2
Visc @ 100°C	cSt	ASTM D445	15.1	14.4	14.2	14.0







pr26/23 May31/23

: WearCheck USA - 501 Madison Ave., Cary, NC 27513

: 25 Sep 2023

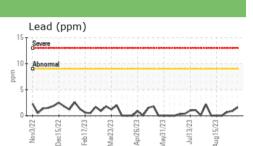
: 27 Sep 2023

Diagnostician : Don Baldridge

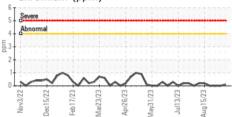
Received

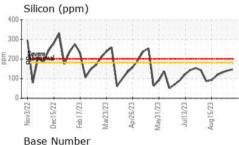
Diagnosed

Var73/73




Chromium (ppm)





8. KOH/g) Du Der 0.0 Nov3/22 Feb17/23 Aug 15/23 Dec15/22 May31/23 Var23/23 Apr26/23



13

12

Abn

Nov3/22

Jec15/22

-L 4a

Test Package : MOB 2 Certificate L2367 To discuss this sample report, contact Customer Service at 1-800-237-1369. * - Denotes test methods that are outside of the ISO 17025 scope of accreditation. Statements of conformity to specifications are based on the simple acceptance decision rule (JCGM 106:2012)

Dec15/22

: WC0851193

: 05960754

: 10661967

Laboratory

Sample No.

Lab Number

Unique Number

Submitted By: TIM CUSICK

Page 2 of 2